

Fifteen years ago, the American Association for Cancer Research (AACR) marked its 100th anniversary with the launch of *Landmarks in Cancer Research 1907 – 2007*, a historical timeline of the seminal scientific discoveries and events that occurred throughout the AACR's first century of existence.

The ensuing fifteen years have brought a rapid and monumental increase in the pace of progress against cancer, highlighted by the emergence of genomic sequencing technologies and the establishment of new classes of cancer treatment options. Through a series of scientific advancements led by AACR members, molecularly targeted agents and immunotherapeutics have become firmly established as viable cancer treatment options, while innovative diagnostics and screening techniques have improved our ability to detect and diagnose cancer at earlier stages, especially in high-risk populations.

Coinciding with these breakthroughs has been a renaissance in data sharing and collaborative team science. Cancer research now, more than ever, has no geographical boundaries. The emergence of improved communication avenues and unique partnerships in cancer research has cemented the field as a global priority, which importantly has been essential in spotlighting existing disparities and inequities associated with public health and patient care.

The global nature of cancer research is no better reflected than by the AACR's ever-growing membership of over 50,000 members across 129 countries and territories. The AACR, as the oldest and largest organization dedicated to the prevention and cure of all cancers, remains committed to accelerating progress in the detection, diagnosis, understanding, and treatment of cancer through its mission to support cancer research through research, education, communication, collaboration, science policy and advocacy, and funding for cancer research.

This third edition of *Landmarks in Cancer Research*, therefore, stands as a tribute to the AACR's 115 years of existence and a celebration of the unparalleled progress that has been made in cancer research throughout that time.

We defined a Landmark as an event or discovery that has had a profound effect on advancing our knowledge pertaining to the etiology, detection, diagnosis, treatment, or prevention of cancer. To develop our timeline, we convened internal AACR scientists as well as a distinguished cohort of diverse cancer researchers and advocates from around the world to review the vast number of scientific achievements that have been made over the past 115 years and determine which represent quintessential discoveries and advancements that have contributed to the remarkable evolution of cancer research.

All final timeline selections are based on extensive and comprehensive research, historical analysis, active discussion, and rigorous scientific review. Nevertheless, we recognize that the list is inherently incomplete as the sheer number of advancements that have contributed to the current state of cancer research is seemingly endless, as is the passion of all AACR members to propel the field forward.

Each Landmark represents the culmination of years of dedication and hard work by countless researchers, physician-scientists, policy makers, and advocates. Due to the complexities associated with the attribution of scientific discoveries, we have made the decision to abstain from listing the individuals who contributed to each Landmark. Despite not including this information, we recognize and extend our sincere thanks and gratitude to the large number of committed individuals who have contributed to all cancer research breakthroughs featured in this year's display.

Landmarks in Cancer Research stands as a living testament to those who relentlessly strive to understand and eliminate the more than 200 diseases collectively known as cancer. The pioneering scientists who produced the first wave of discoveries in the early 1900s as the AACR was being formed could not have imagined the caliber of scientific achievements that are now being made and would surely be in awe of the incredible progress that continues to be made in cancer research.

The stunning advances that have been made in the fifteen years following the AACR's centennial anniversary are driving enormous hope for the promise of continued lifesaving breakthroughs that will emerge in the near future and result in decreased cancer mortality and morbidity. This year's timeline offers a tribute to the past and aims to serve as a challenge and inspiration for the future.

We look forward to the next chapter of AACR's illustrious existence in which we are all leading discoveries, targeting cures, and saving lives.







### Sunlight exposure is linked to skin cancer.

The first epidemiologic study of sunlight and skin cancer was reported; earlier observations had linked chronic skin conditions common in sailors to exposure to the radiation effects of the sun. Later work in animal models confirmed that skin cancer could be induced by ultraviolet light and sunlight. (1-3)



### 1907

American Association for Cancer Research is founded by four surgeons, five pathologists, and two biochemists on May 7 in Washington, DC.

### 1907

Japanese cancer journal, Gann: Japanese Journal of Cancer Research (now titled Cancer Science), is first published.



### 1907

Nine research papers are presented at the first Annual Meeting of the AACR in New York City.

### 1908

Cell-free extracts transmit cancer from one animal to another.

Cell-free agents were shown to



transmit leukosis, a form of leukemia and lymphoma, and sarcomas in chickens. This finding would later be verified as evidence for viral initiation of cancer. (4,5)

### 1908

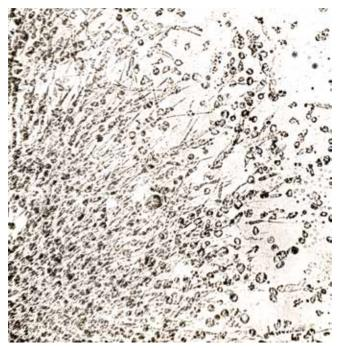
Martha Tracy, from Women's Medical College in Philadelphia (later dean of that college), becomes the AACR's first woman member.

### 1909

AACR writes President William H. Taft advocating funding for cancer research.







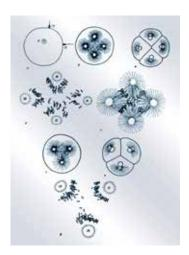
A group of volunteers—
including AACR founding
member and past president
James Ewing—establishes
the American Society for the
Control of Cancer, precursor to
the American Cancer Society.



### 1910

#### Procedures for in vitro tissue culture are developed.

The fundamental culture techniques, now ubiquitous in the laboratory, allowed researchers to study the evolution of tumor tissue under known conditions and to observe living cancer cells at every stage of growth. (6)



### 1914

# Alterations in chromosomes are postulated to cause tumor growth.

From earlier work on sea urchin eggs and association of inappropriate segregation of chromosomes and changes in cell growth characteristics came the hypothesis that cancer was caused by abnormal chromosomes. (7)

### 1911

French journal, *Bulletin de l'Association Française pour l'Étude du Cance*r, and the Italian journal, *Tumori*, are first published.

### 1913

AACR member Thomas S. Cullen, MD, presents "Education of the People as to What Can Be Done in Early Cases of Cancer" at the Annual Meeting. This appeal for public education led the *Ladies' Home Journal* to publish "What Can We Do About Cancer," the first consumer-oriented article about cancer.

### 1915

# The first experimental animal model of chemically induced cancer is developed.

Repeated tarring of rabbit skin caused tumors. The discovery added to early evidence for the theory of chemical carcinogenesis, building upon the observation in 1775 of scrotal cancer in chimney sweeps. Later work published in the AACR's *The Journal of Cancer Research* would isolate and identify the specific components of coal tar responsible. (8,9)





AACR begins publishing The Journal of Cancer Research, the first Englishlanguage cancer journal.



### 1916

Oophorectomy decreases breast cancer in mice.

Removal of the ovaries from female mice of a strain with a high incidence of spontaneous breast cancer resulted in a decrease in tumors. Later work published in *The Journal of Cancer Research* involving transplantation of ovaries into male mice showed an induction of mammary tumors, supporting the suggestion that hormones from the ovary could promote breast tumors. (10,11)

### 1921

American Society for the Control of Cancer creates the first National Cancer Week as an extensive public education campaign.



### 1922

U.S. Public Health Service opens Office of Cancer Investigations at Harvard Medical School.

#### PROTOCOL 3.

Influence of the glucose concentration on the glycolysis. Rat carcinoma 37.5°. Ringer's solution. C<sub>NaHCO3</sub> = 2.5 · 10<sup>-2</sup>. 5% CO<sub>3</sub>.  $p_R = 7.66$ .\*

New experimental arrangement.

Gas-space (vol%)	-	5% CO:	5% CO.	5% CO.
Glucose-concentration -		0.02%	0-067	0.2%
Volumes in c.em		$v_F = 3.0$ $v_0 = 9.0$	$v_F = 3.0$ $v_G = 10.7$	$v_y = 3.0$ v = 10.1
Vessel-constants in mm.* -		$k_{CO2} = 0.96$	$k_{002} = 1.1$	$k_{\text{CO}_2} = 1.06$
Weight of section		2-23 mg.	2.31 mg.	2·08 mg.
Pressure-alteration after 15'		+ 9 mm.	+15.5 mm.	+19 mm.
., 30'		+17-5 mm.	+29.5 mm.	+37.5 mm.
Q <sub>N</sub> ,		15	28-2	38-3

### 1924

### Metabolic studies show that tumors exhibit anaerobic respiration.

Whereas normal tissues use oxygen to break down nutrients for growth as their primary mode of respiration, it was observed that within tumors, cells respire anaerobically, fermenting sugars without oxygen. It will take several decades before hypoxia is revisited as a marker for tumors. (12,13)

### 1927

Cancer is named one of the top three causes of death in America by U.S. Census Bureau.

### 1928

#### Genetic mutation is proposed as the origin of cancer.

As an alternative to the infection theory of cancer, popular at the time because of the expansion of microbiology as a field of study, came the proposal that somatic mutation was the cause of cancer. As Mendel's works were rediscovered in 1928, the field of genetics grew. The term "somatic mutation" had been coined in 1916. (14,15)

### 1928

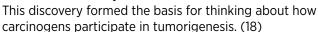
# Cervical cancer cells are visible in smears of exfoliated vaginal cells.

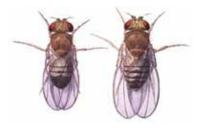
Findings of cervical cancer cells in smears were met with skepticism, and it would take until the 1960s before the "Pap" smear would become widely accepted as an effective method of screening and cancer prevention. (16,17)



# X-rays are shown to be mutagenic.

X-rays were shown to be mutagenic in the common fruit fly.





THE AMERICAN
JOURNAL OF CANCER

### 1930

### The first pure carcinogen, benzopyrene, is isolated from coal tar.

The known cancer-causing environmental substance, coal tar, was fractionated into components and assayed in mouse models to identify the individual chemicals responsible for carcinogenesis. (19)

### 1930

# The Ransdell Act establishes the National Institute of Health.

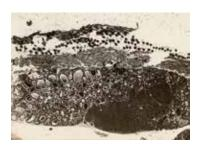
### 1931

The American Journal of Cancer replaces The Journal of Cancer Research as the official AACR publication.

### 1932

# Injected synthetic hormones induce breast cancer in mice.

Building on work on endogenous hormones, it was demonstrated that addition of synthetic exogenous hormones such as folliculin (and in 1952, diethylstilbestrol) can induce cancer. (20,21)





### Electron microscope is invented.

The electron microscope permitted the visualization of minute subcellular structures, allowing observation of detailed differences between malignant and normal tissues. (22)





### 1937

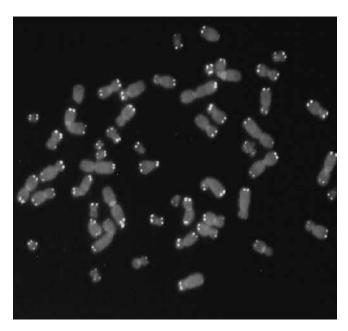
The National Cancer Institute Act establishes the National Cancer Institute (NCI) as an independent research institution.

### 1937

# Transplantation of a single leukemic cell transmits leukemia in mice.

Studies published in AACR's *The American Journal of Cancer* showed that not all cancer cells behaved in an identical manner; some were uniquely capable of initiating and maintaining a tumor. This work laid the foundation for the later search for a cancer stem cell. (23)



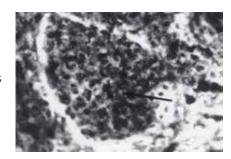


#### Telomeres are identified.

The ends of chromosomes were shown to be protected by a structure that prevented their fusion. Later, it was shown that telomeres are repeated simple sequence elements that are added by an enzyme, telomerase, which is not normally expressed in somatic cells. In each cell division, telomeres shorten. When they become sufficiently truncated they cause the cells to enter into senescence and die, limiting the number of divisions a cell can undergo and suppressing tumor development. (24-26)

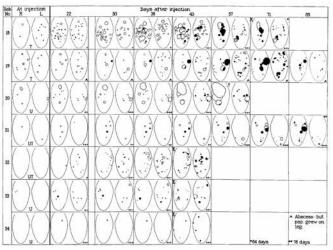
### 1938

The discovery of antigens explains why tumors can be transplanted within inbred strains.



Previous work

to transplant tumors had been successful in some instances but failed in others. The discovery of major histocompatibility antigens later led to an immunologic explanation that applied to grafts of normal tissue as well as to malignant tissue. (27,28)



### 1938

# Chemicals induce cancer in two distinct steps of initiation and promotion.

Tumorigenesis was identified as a multistage disease, and it was shown that chemicals induce cancer in two distinct steps of initiation and promotion. A nonspecific irritant (wounding) was shown to promote tumorigenesis after initiation with a suboptimal dose of carcinogen (tarring or application of Shope papillomavirus to rabbit ears). Further study of the significance of cocarcinogenic action was later published in *Cancer Research*. (29,30)

### 1939

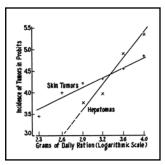
### Transplanted animal tumors are shown to grow blood vessels.

Tumors transplanted into the ears of rabbits elicited a vascular network. This was early evidence of the phenomenon of angiogenesis, or new blood vessel growth, which would later become a target for antiangiogenesis cancer therapies. (31)



## Caloric restriction reduces tumors in mice.

Studies published in *The American Journal of Cancer* and later in *Cancer Research* showed that caloric intake was proportional to the incidence of tumors



of several kinds, including spontaneous mammary carcinomas and hepatomas in susceptible mouse strains and benzopyrene-induced skin tumors. Only recently, with the increasing prevalence of overweight and obesity in the global population, have the implications of the work been revisited. (32,33)

# CANCER RESEARCH

### 1941

Cancer Research replaces The American Journal of Cancer as AACR's official journal.

### 1941

## Hormone dependence of prostate cancer is demonstrated.

In a study published in *Cancer Research*, the therapeutic use of physical castration or chemical castration by treatment with estrogens was shown to decrease disease burden in metastatic prostate cancer whereas injection of androgens increased metastases. (34)

### 1944

DNA is identified as the active material in the genes of bacteria.



It was not known

whether the protein or DNA components of the chromosomes contained the information necessary for inheritance. This work showed that DNA contained the heritable information and set the stage for many important works and techniques. (35)

### 1944

The American Society for the Control of Cancer becomes the American Cancer Society.

### 1944

The Public Health Services Act designates NCI as a division of the National Institutes of Health.

### 1945

The Atomic Bomb Casualty Commission is established to monitor the effects of radiation exposure.

### 1946

# Nitrogen mustard is established as the first chemotherapeutic agent.

Observational reports that soldiers exposed to nitrogen mustard during wartime had low white blood cell counts led to testing of nitrogen mustard as chemotherapy for cancer. Intravenous nitrogen mustard was shown to slow the growth



of lymphomas and leukemias in patients refractory to radiation therapy, and it achieved remissions of a few months. Nitrogen mustard was approved for cancer treatment in 1949. (36)

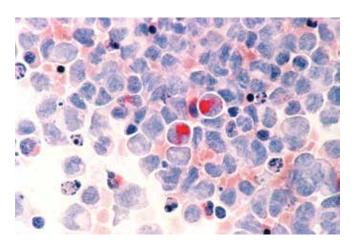
### 1947

The Nuremberg Code establishes the legal principle of voluntary consent for human subjects of research.

### 1947

At the 38th AACR Annual Meeting, May 16-17, a policy presentation titled, "On the Organization and Support of Cancer Research," concludes that the AACR should advocate for increased funding for cancer research.





# First successful chemotherapy for childhood leukemia is reported.

A synthetic folate antagonist achieved a 3-month remission in 10 of 16 children with leukemia. Although not successful by today's standards, this was an important result that would lead to further work on antimetabolites and the first generation of effective chemotherapeutic agents. (37)

### 1948

The United Nations establishes the World Health Organization.



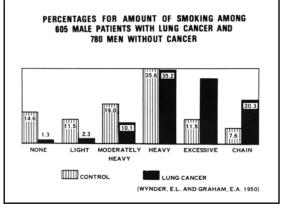
Н

### 1950

# First rationally conceived nucleotide analog chemotherapeutic agents are developed.

Drug design had been primarily by trial and error. The design of molecules similar to the bases of

DNA, but sufficiently different to prevent replication, proved an effective drug targeting approach that led to several chemotherapeutic drugs for cancer such as 6-mercaptopurine and 5-fluorouracil, which are still in use today. (38,39)



### 1950

### Epidemiologic work links tobacco smoking to lung cancer.

A retrospective analysis of the smoking habits of patients with lung cancer showed an association with tobacco. This was followed by a prospective study of male doctors that showed a clear relationship between smoking and lung cancer deaths. Tobacco exposure is now a known risk factor for many cancer types, accounting for an estimated 30% of all cancer mortality. (40-42)

### 1951

### Leukemia in mice is shown to be transmissible by a virus.

Leukemia had been considered an inherited disease before it was shown that it could be transmitted from one mouse strain to another by a virus and then passed from one generation to another via vertical transmission. These findings laid the groundwork for later research on other mouse tumor viruses and those in other species. (43)

### 1951

### Cobalt-60 irradiator is developed.

Radiotherapy previously had been carried out using radium, which was in limited supply and needed to be used in close proximity to the tumor. Radioactive cobalt provided a continuous source with greater ability to treat internal tumors, with less damage to the intervening tissue. Clinical cobalt-60 is still used in much of the developing world. (44)





### Ultrasound imaging is developed for detecting tumors.

Although earlier studies had used ultrasound as a therapy and had examined its use as an imaging tool, research showed that ultrasound could detect differences in density between malignant and normal tissues. (45)

### 1953

AACR Annual Meeting abstracts are published for the first time as *Proceedings of the American Association for Cancer Research* (154 abstracts).

### 1953

#### Structure of DNA is described.

Not only was the global structure of DNA identified, but how the bases pair and possible implications for methods of replication were also elucidated. (46)



### 1953

### Human carcinoma cell line, HeLa, is established.

The HeLa epithelial cell line is readily grown in laboratories worldwide and has become a fundamental

tool for studying many aspects of molecular biology.

Stable cell lines such as HeLa allow researchers to use genetically identical cells for experiments over long-term courses of repeated culturing in a manner not possible with primary cells. (47)

### 1953

# Medical linear accelerator is developed for radiotherapy.

Unlike early radiotherapy machines that used a radioactive source to generate X-rays, the linear accelerator



produces a beam of electrons. This eliminated the need to replace the radioactive source and is limited in power by the length of the accelerator tube. (48)

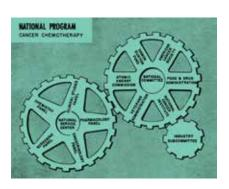
### 1955

### Tumor clonogenic assay is developed.

Although human cells had been cultured before, these new methods allowed cultures to be propagated from single human cells, enabling the kind of detailed genetic studies previously only possible for bacterial cells. (49)

### 1955

U.S. Congress funds National Chemotherapy Program to test compounds that might be effective against cancer.



### 1956

First successful chemotherapy for solid tumors is reported.

Building on earlier work

on folate and aminopterin, another antifolate, methotrexate,was developed. The drug was shown to be effective in a small group of three patients with metastatic choriocarcinoma and chorioadenoma. (50)




Elizabeth C. Miller is the first woman elected to the AACR Board of Directors.

### 1958

The Association of American Cancer Institutes (AACI) is founded. Its mission is to reduce the burden of cancer by enhancing the impact of North America's leading academic cancer centers.

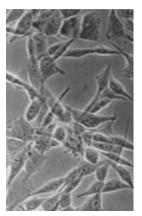
### 1958

Food Additives Amendment prohibits food additives shown to induce cancer in humans or animals.



### 1959

AACR membership passes 1,000.



### 1959

### In vitro viral carcinogenesis is demonstrated.

Earlier work had shown that viruses could be used to transmit cancer from one organism to another. New studies showed that chick embryo cells infected with Rous sarcoma virus continued to grow in culture and produce more virus. The infected cells

had changes in morphology and rapid, disordered growth characteristic of cancer cells. (51)

### 1959

### DNA repair after radiation is demonstrated.

Chinese hamster ovary cells subjected to X-irradiation and surviving did not display heritable damage but repaired the damage prior to cell division. This finding confirmed the presence of DNA repair mechanisms, later shown to be defective in some cancers. (52)

### 1959

### Dose-response relationship is shown in radiation-induced leukemia.

Radiation carcinogenesis was unequivocally established in human populations, and the nature of the doseresponse relationship was described. (53)

### 1959

### Radioimmunoassay is developed.

The radioimmunoassay uses antibodies to detect the amounts of specific proteins in a solution. Originally developed to measure insulin levels in the blood of diabetics, this technique is now the basis for diagnostic tests to measure serum proteins and biomarkers, such as prostate-specific antigen, although now the detection mechanism often uses fluorescent rather than radioactive labeling. (54)

### 1960

American Cancer Society urges widespread use of Pap smear to detect cervical and uterine cancers.

### 1960

### The Philadelphia chromosome is discovered.

An abnormally small chromosome was identified in the neoplastic cells of patients with chronic myelogenous leukemia. This small chromosome, later named the Philadelphia chromosome after the city in which it was discovered, was the first chromosomal abnormality found to be consistently associated with a specific human neoplasm. (55)

### 1960

### Growth factors are purified and identified.

The fact that growth factors were necessary for cells to survive and replicate had long been known, but the individual components of serum responsible had not been identified. The purification of nerve-growth factor (NGF) led to the identification of other growth factors, their cognate receptors, and their complex

AACR.ORG/115



signaling pathways. These pathways have emerged as novel targets for therapies such as those targeting the epidermal growth factor receptor. (56)

### 1960

# Screening techniques for prevention of colon cancer are adopted.

The sigmoidoscope permitted early identification of colorectal cancer as well as precancerous polyps,



leading to increased survival rates. Today, it is estimated that screening by sigmoidoscopy, colonoscopy, barium enema, or fecal occult blood testing may result in a 20% decrease in colorectal cancer mortality. (57,58)



1961

The first AACR award, the G. H. A. Clowes Memorial Award, is presented to Renato Dulbecco for meritorious cancer research.

### 1961


### Triplet code for amino acid translation is deciphered.

A synthetic RNA molecule consisting entirely of uracil was shown to produce a polypeptide of repeating phenylalanine amino acids. Researchers went on to show how triplets of DNA bases transcribed to RNA are then translated into the individual amino acids of peptides, with different triplets representing the different amino acids, providing the mechanism by which DNA encodes proteins. (59)

### 1961

Thelma B. Dunn is the first woman elected as president of the AACR.





### 1962

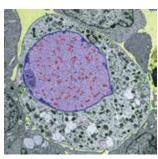
### Epidermal growth factor discovered.

A heat-stable, antigenic factor responsible for the accelerated development of the incisors and eyelids was identified (which was later called the epidermal growth factor). (60)

### 1963

# Chemotherapy cures Burkitt lymphoma.

The geographical distribution of Burkitt lymphoma in parts of sub-Saharan Africa, described in the early 1960s,



suggested that it was caused by a vector-transmitted virus. The first successful treatment of a human cancer thought to be caused by a virus, later shown to be Epstein Barr virus, was reported. (61-64)

### 1964

#### RAS is identified.

Research on RAS began with the first observation that a preparation of a murine leukemia virus isolated from a leukemic rat induced sarcomas in newborn rodents. (65)

### 1964

The World Medical Association adopts the Declaration of Helsinki for governing research on human subjects.

### 1964

Seven physician members of the AACR found the American Society of Clinical Oncology (ASCO).

SMOKING and HEALTH REPORT OF THE ADVISORY COMMITTEE

TO THE SURGEON GENERAL OF THE PUBLIC HEALTH SERVICE

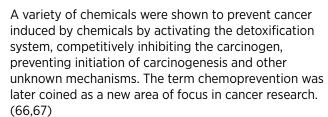


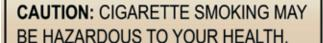
### 1964

U.S. Surgeon General Luther L. Terry publicly affirms that smoking leads to lung cancer.

### 1965

Chemoprophylaxis is demonstrated in animal models of chemical carcinogenesis.





### 1965

Federal Cigarette Labeling and Advertising Act requires printing of warnings on cigarette packs.

### 1966

### **Combination chemotherapy** and maintenance treatment prolong remission.

Preliminary studies of pediatric leukemia had shown synergistic effects of dual-drug treatments. By selecting agents with different side effects, it



was proposed that it might be possible to combine several chemotherapy drugs to give greater efficacy without prohibitive toxicity. One of the first of these was MOPP (nitrogen mustard, vincristine, prednisone, and procarbazine), a successful treatment for Hodgkin disease that was described in a study published in Cancer Research. Other combination chemotherapies followed. (68)

### 1966

### The first dedicated mammography machine is developed.

For several decades prior to the invention of this machine, breast images had been obtained using standard X-ray technology. Subsequent developments allowed for reduced exposure and, eventually, digital mammograms.



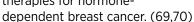
### 1966

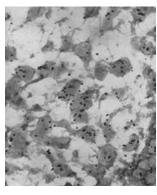
U.S. Surgeon General requires institutional review of clinical research, leading to the establishment of institutional review boards.

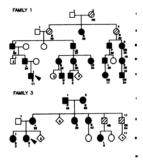
### 1967

### Estrogen receptor is identified.

Targets in uterine tissue were identified that interact specifically with estrogen. This finding was the first step that led to the detection of estrogen receptors in breast cancers and the design of specific and effective therapies for hormone-







### Rhabdomyosarcoma is an inherited familial cancer syndrome.

A study of children with rhabdomyosarcoma who had relatives who developed other organ-site cancers at an early age led to the identification of

a familial cancer syndrome, later shown to be primarily influenced by inherited mutations in p53. (71)

AACR.ORG/115 13



# Tumors are successfully heterotransplanted into athymic "nude" mice.

Heterotransplantation had only been possible in certain immune-



privileged sites in the mouse, such as the eye chamber, and eventually those grafts were rejected. The removal of the thymus, and thus the T-cell immune response, from young mice permitted transplantation of human tumors into mice for their characterization in a whole organism. (72)

### 1969

### In situ hybridization is introduced.

This method enabled detection of the location of specific genes within chromosomes. Today, a wide variety of probes ranging from whole chromosome fluorescent paints to probes for individual genes and gene segments can be used to detect changes in genome copy number, structure, or nuclear location. Combining these with image analysis techniques and multiplex labeling strategies enables today's multicolor cytogenetics assays termed SKY or M-FISH in which all human chromosomes can be separately visualized. (73-78)

### 1970

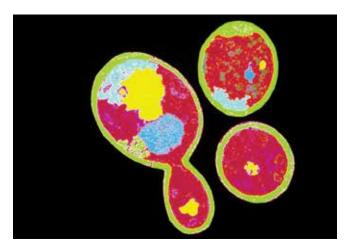
### Multidrug resistant (MDR) cell lines are described.

Resistance to multiple cytotoxic agents is one of the major causes of chemotherapy failure. Research published in *Cancer Research* would lead to the identification of drug transporters present in the cell membranes that control entry of drugs in and out of the cell and are important for the pharmacokinetics of drug action. (79)

### 1970

#### Reverse transcriptase is identified.

The discovery of reverse transcriptase had implications for how viruses caused cancer and also challenged the "central dogma" that the transfer of cellular information passed from DNA to RNA to protein, and not in reverse. (80.81)



### 1970

### Cell cycle is an ordered process.

By fusing mammalian tissue culture cells at different stages of the cell division cycle and by observing the division of mutant yeast cells under the microscope, it was determined that the order of the cell division cycle is regulated and genes involved in cell cycle regulation were identified and ordered. This work laid the groundwork for the discovery of checkpoint proteins and how cancer cells derail checkpoints. (82-87)

### 1970

#### Chromosome banding technique is developed.

Q-banding using alkylating fluorochromes allowed individual chromosomes and aberrations therein to be identified with high accuracy. This technique was followed by a large number of different banding chemistries. (88,89)


### 1970

#### DNA restriction enzymes are discovered.

Restriction enzymes cut DNA at specific and reproducible locations. They would become an important tool in molecular biology, enabling basic characterization of genomes through early mapping techniques prior to sequencing. Once it was determined that they recognized specific sequence motifs surrounding cleavage sites, they would be used for many functions including cloning, transfer, and testing of genes and genotyping. (90)



The U.S. Environmental Protection Agency forms and provides regulatory enforcement against environmental carcinogens, such as asbestos.



### 1970

The U.S. Public Health Cigarette Smoking Act bans advertisements for cigarettes.



### 1971

# Two-hit hypothesis is proposed.

Using retinoblastoma as a model and observing patients with one or both eyes affected and those with and without a family history of disease, it was shown how cancer can be caused by two mutational events. In the inherited form of the disease, the first mutation

or "hit" occurs in the germline cells and the second in the somatic cells. In the nonhereditary form of the cancer, both "hits" occur in somatic cells over time. (91-93)

### 1971

# Daughters of mothers who used diethylstilbestrol during pregnancy can develop vaginal cancer.

Vaginal cancer is rare, particularly in young women. A small group of women aged 14-25 with vaginal cancer showed a highly significant association with treatment of their mothers during the first trimester of pregnancy with diethylstilbestrol (DES). In 1971, the FDA issued a warning against prescribing DES for pregnant women. Between the time that DES was first manufactured in 1938 and the discovery of health problems in 1971, an estimated 5-10 million pregnant women and their children were exposed to the drug. (94)

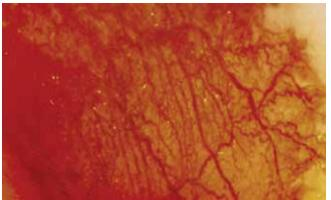
### 1971

President Richard Nixon declares "War on Cancer" in State of the Union Address.

### 1971

National Cancer Act of 1971 enables the NCI Director to expand and designate Cancer Centers and Comprehensive Cancer Centers. AACR leaders advocated for the passing of the Act and attend the signing at the White House.





### 1971

#### Tumor growth is dependent on angiogenesis.

Starting from the observation that transplanted tumors that did not grow blood vessels were unable to increase in size, serial experiments demonstrated that tumors secrete factors that encourage new blood vessels to grow into and feed the tumor. Eventually, the genes for these factors would be identified and would become a target for molecular therapies. (95)

### 1971

# Taxol, a natural plant product, is developed for chemotherapy.

A component of the Pacific yew tree, taxol was shown to actively





inhibit leukemia cell lines in vitro. The isolated molecule was later produced by chemical synthesis, allowing the increased production necessary for it to be used as a drug treatment. Taxol was approved by the FDA in 1992 for treating ovarian cancer and subsequently for breast cancer. (96,97)

### 1971

### Cells within a tumor can be differentiated into benign cells.

Shown previously with teratomas (tumors that contain differentiated tissues), it was also demonstrated with squamous cell carcinomas that some cells within a tumor are capable of differentiating into benign cells incapable of forming a tumor when transplanted. This finding, which was published in *Cancer Research*, supported the idea of a cancer stem cell. (98)

### 1972

### Bone marrow transplantation is established as a cancer treatment.



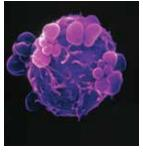
were used to replace blood cell-generating hematopoietic cells in patients with leukemia who had radiation therapy. Initially, transplants were from twin donors and later from donors matched by cell surface antigens. More recently, culturing stem cells extracted from the patient's blood before treatment has been the method. (99,100)

### 1972

# Apoptosis, programmed cell death, is triggered by cancer therapies.

Apoptosis is the process of controlled destruction of unwanted cells, the opposite of

cell replication. Cells exhibit characteristic stages of DNA and cytoplasmic condensation, followed by the breaking of the cell into apoptotic bodies and their degradation. Apoptosis can also be triggered by cytotoxic drugs. It would later be shown that tumors can arise from mutations in the apoptosis machinery, making cells resistant to death signals. (101)



### 1972

### Computerized axial tomography (CAT) scanner is invented.

Previous imaging techniques had been unable to distinguish between tissues of similar density. The development of the CAT system, which uses a series of sectional X-rays, allowed a greater sensitivity of imaging, particularly for detecting abnormalities in soft tissue. (102)

### 1972

#### Regression models and life tables are applied.

The Cox regression model and its generalizations represented an important biostatistical advance with application to cancer research as well as many other areas. It affected the conceptualization of follow-up studies in a manner that led to nested case-control and case-cohort sampling methods and other applications relevant to clinical trial design. (103)





NCI begins the Surveillance, Epidemiology and End Results (SEER) Program, a model for large-scale cancer registries worldwide.

### 1974

# Errors in DNA replication are responsible for tumor oncogenesis.

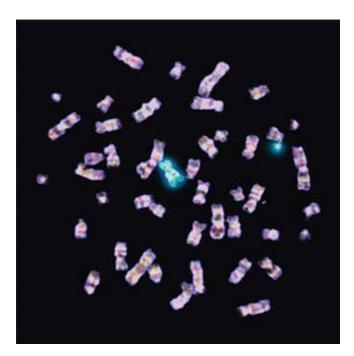
In a study published in *Cancer Research*, it was proposed that as DNA was synthesized the polymerase might make errors in which bases were incorporated either during replication or repair. These mutations might be the consequence of an error-prone polymerase or the presence of carcinogens. (104)

### 1974

First Lady Betty Ford undergoes a mastectomy and speaks publicly about breast cancer.







# Specific chromosome rearrangements are characteristic of types of leukemia.

Cytogenetics and the evolution of molecular diagnostics for leukemia and lymphoma laid the groundwork for future targeted therapies. The Philadelphia chromosome of chronic myelogenous leukemia, with its characteristic translocation from chromosome 22 to 9, will later be shown to generate the fusion protein Bcr-Abl, against which the molecular treatment imatinib (Gleevec) acts. (105,106)

### 1974

# DNA cloning methods are developed.

A method for isolating DNA fragments

and introducing them into autonomously replicating bacterial plasmids provided the ability to isolate, identify, and amplify DNA fragments from any organism. The availability of pure and abundant sources of specific DNA fragments enabled the determination of the sequence of bases they contain, and the detection of mutations that cause cancer and heritable diseases. Ultimately, the ability to clone DNA was the basis for determining the sequence of the human and other genomes. (107,108)

### 1975

### Method is developed to detect specific DNA fragments in mammalian genomes (Southern blotting).



A method to detect unique sequence genes in complex genomes enabled more precise study of the genetic basis of inherited diseases and cancer. Modifications to the original technique made in 1979 substantially shortened the time needed to do the nucleic acid hybridization and increased the sensitivity to the point that single-copy genes in the human genome could be detected within a few days. (109)

### 1975

### BrdUrd labeling techniques are introduced.

Immunochemical techniques were developed to detect incorporation of BrdUrd labeled nucleotides. This was enabled by development of an antibody against BrdUrd labeled DNA, and later by development of a flow cytometric technique that simultaneously measured DNA content and incorporated BrdUrd. (110,111)

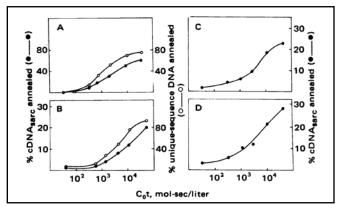


### 1975

#### Monoclonal antibodies are produced.

By fusing an antibody-deficient myeloma cell with a B-cell it was possible to create a line of cells or hybridoma that would produce large quantities of identical or monoclonal antibodies that all recognize the same part of a molecule. Monoclonal antibodies are used in a wide range of applications, diagnostics as well as drug therapies such as trastuzumab (Herceptin). (112)





# Viral oncogenes exist in a related proto-oncogene form in normal cells.

By using hybridization techniques (because this work occurred before the advent of DNA sequencing), researchers showed that there were forms of cancercausing viral oncogenes in chicken cells. These were later shown in other species, including mice and humans. (113,114)

### 1976

# Combination chemotherapy regimen cures pediatric leukemia.

By applying the previously proved theory of combining chemotherapies in different phases and based on different toxicities, and including radiotherapy, a regimen was developed that prolonged remission in 80% of patients with acute lymphocytic leukemia. (115,116)

### 1977

American Cancer Society sponsors first "Great American Smokeout" to curb tobacco use.

### **1977**

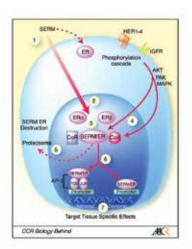
### Individual cells within a tumor have different potential for metastasis.

Taking individual cells from a tumor and transplanting them into mice showed that not all cells are capable of forming new tumors and only some cells within a tumor may be capable of metastasis. (118)

### 1977

# Tamoxifen is approved for treatment of breast cancer.

This was the first
"antihormone"
therapeutic approved
by the FDA. Building
on earlier work on
oophorectomy and
estrogen removal as a
treatment for breast
cancer, tamoxifen was
shown to inhibit growth

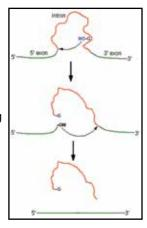


of mammary tumors in mice, leading to its approval for treatment of breast cancer. It was also shown that tamoxifen was a selective estrogen receptor modulator (SERM), acting in opposition to estrogen in some tissues but acting like estrogen in others. (117)

### 1977

### RNA splicing is demonstrated.

That the linear sequence of bases in mRNA results from transcription of a corresponding sequence of DNA had been accepted. New work, first done in viruses and later extended to the cellular genome, showed that mRNA is made from much larger precursors, from which segments are removed



by a process called RNA splicing. Alternative splicing patterns are found in many genes to produce different protein products, such as in the p16-ARF locus, which encodes two important tumor suppressors. (119,120)

### 1977

# Medical magnetic resonance imager (MRI) scanner is developed.

The medical MRI allowed sensitive visualization of internal structures without the use of X-rays. MRI provides clearer and more detailed images of the soft tissue structure than other imaging methods, making it an invaluable tool in early diagnosis and evaluation of tumors. (121)



The inaugural AACR-Richard and Hinda Rosenthal Memorial Award, which recognizes research that has made, or promises to soon make, a notable contribution to improved clinical care in the field of cancer, is presented to Paul P. Carbone.

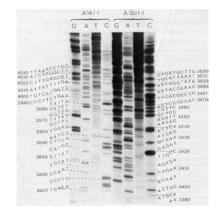
### 1977

The first AACR science policy committee, the Public Issues Committee, is formed.

### 1977

# DNA sequencing is developed.

The introduction of DNA sequencing led to many advances. Over time, sequencing techniques have been refined and improved to use fluorescent dyes



rather than radiolabeling, reduce sample volumes, increase the lengths of sequence read, and use automated robotic systems. (122,123)

### 1978

# Tobacco-specific nitrosamines are identified as carcinogenic components of cigarette smoke.

Nitrosamines derived from nicotine were shown to cause cancer in animal models. These substances will later be shown to contribute to human lung and oral cancers. (124)

### 1979

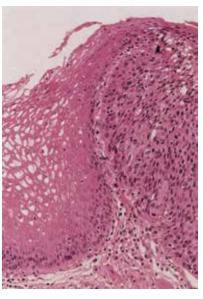
### The human homolog of v-gag-myc is discovered.

Using hybridization studies, the transforming sequence of the avian tumor virus MC29 was identified. This sequence was later named myc, for myelocytomatosis, a virus-induced disease. (125)

### 1979

### p53 is discovered.

Discovered as a cellular protein bound by the monkey oncogenic virus SV40, or as a transformationassociated protein in chemically induced tumors, p53 was originally thought to be an oncogene. Later studies showed that it is a tumor suppressor gene that is mutated in the germline of




individuals with the Li-Fraumeni cancer predisposition syndrome and in 50% of diverse human tumors. (126-128)

### 1979

### DNA damage products are detected in human DNA.

As described in a study published in *Cancer Research*, DNA adducts



were detected in cells incubated with the carcinogen benzo(a)pyrene. The adducts were more common in cells from older persons. The detection of DNA damage products would be useful for identification of carcinogens and in epidemiologic studies. (129-132)

### 1979

# Tyrosine phosphorylation and protein tyrosine kinases are discovered.

The discovery of a new type of protein kinase that phosphorylates tyrosine residues in proteins, associated with the polyomavirus middle T antigen transforming protein and the Rous sarcoma virus v-Src oncoprotein, led to the conclusion that dysregulated tyrosine phosphorylation by an activated tyrosine kinase can cause malignant transformation. In subsequent years, inhibitors that target disease-causing tyrosine kinases would be approved for treatment. (133,134)



# Method is developed to detect gene transcripts (Northern blotting).

Identification of the RNA products of transcription is essential for addressing many biologic problems. The ability to separate RNA by size on gels, transfer it to a solid support, and then detect specific molecules by nucleic acid hybridization provided a critical technical link to enable detection of the transcripts produced by any gene. (135)

### 1979

# Method is developed to detect specific proteins (Western blotting).

Establishing how particular genes elicit specific phenotypes requires detection of the protein products encoded by their transcripts. A rapid and sensitive method combining gel electrophoresis for fractionation, and electrophoretic transfer to a solid support for subsequent detection by specific antibodies, enabled this detection. Now proteins can also be detected using mass spectrometry. (136)

### 1979

U.S. Department of Health, Education and Welfare creates The Belmont Report, ethical guidelines for research on humans.

# for research on humans.

# Degradation of collagen in tumor environment promotes metastasis.

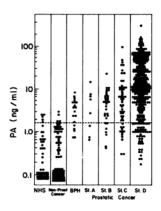
For tumors to metastasize they must pass through the epithelial and endothelial basement membranes and gain access to the bloodstream. Studies showed that tumors secrete proteases that degrade collagen and that cell lines with the highest levels of collagenase had the highest potential for metastasis. (137)

# THE BELMONT REPORT Office of the Secretary Ethical Principles and Guidelines for the Protection of Human Subjects of Research The National Commission for the Protection of Human Subjects of Biomedical and Behavioral Research April 18, 1979

### 1980

# Prostate specific antigen is a marker for prostate cancer.

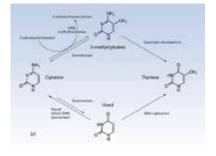
The association of levels of prostate specific antigen (PSA) with risk for prostate cancer—in a study published in *Cancer Research*—led to the first routine protein biomarker test used in cancer screening and prevention. (138)



### 1980

# DNA methylation is shown to be important in cancer.

Methylation of DNA can prevent a gene from being switched on. Chemotherapy drugs were shown



to affect methylation and activate genes, suggesting that targeting methylation of specific genes may provide a way of controlling gene expression and lead to future therapies. It was later demonstrated that the methylation patterns of some genes were different in tumors compared with cells in the same tissue that were not part of the tumor. (139-141)

### 1980

The inaugural Award for Outstanding Achievement in Cancer Research, which recognizes a young investigator (not more than 40 years of age) on the basis of meritorious achievement in cancer research, is presented to Malcolm A. S. Moore.



1980

NCI commissions National Research Council to review data linking diet and cancer.



# Cell surface antigens of lymphocyte subtypes aid further classification of leukemias and lymphomas.

A study published in *Cancer Research* described the development of monoclonal antibodies that recognized specific cell surface receptors characteristic of stages of lymphocyte differentiation. This allowed subclassification of different diseases and more accurate prognosis. (142,143)

### 1981

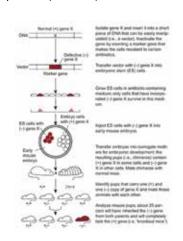
### Ubiquitin system for protein degradation is identified.

How ubiquitin acts as a tagging system to mark proteins that need to be destroyed by the proteosome was demonstrated. Ubiquitination controls proteins involved in many fundamental cell processes important for cancer such as cell cycle, DNA repair, and apoptosis. Later work involved targeting drugs to this pathway as a mechanism to promote apoptosis. (144-146)

### 1981

### First mouse ES cell line is established.

This technology allows the generation of mouse embryos with directed mutations such as transgenics or knockouts. (147,148)



### 1982

### The Susan G. Komen Breast Cancer Foundation is founded.

### 1982

### Proto-oncogenes are involved in cancer.

Building on earlier work, research

showed that the endogenous proto-oncogenes of normal cells could become mutated, becoming oncogenes and causing cancer. (149-151)

### 1982

The inaugural Bruce F. Cain Memorial Award, for outstanding preclinical research that has implications for the improved care of cancer patients, is presented to John A. Montgomery.

### 1982

# Helicobacter pylori is isolated from human stomach ulcers.



Many decades previously, work had shown viruses involved in causing cancer, but it took years for it to be widely accepted that infection with *H. pylori* could cause stomach ulcers and that continuous infection and inflammation could result in cancer. (152)

### 1983

# Human papillomavirus is identified as the causative agent of cervical cancer.



Early epidemiologic work documenting the low incidence

of cervical cancer in nuns suggested that the disease might be caused by an infectious agent transmissible by sexual contact. The isolation of human papillomavirus (HPV) DNA from biopsy samples identified the HPV 16 and 18 strains as highly associated with cervical cancer. This work would lead to the development of vaccines to prevent cervical cancer. (153)

### 1983

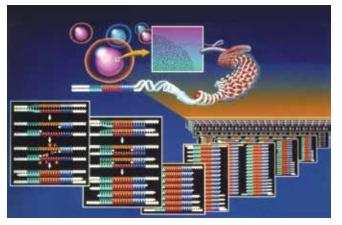
National Academy of Sciences issues report, "Diet, Nutrition and Cancer," leading NCI to introduce dietary guidelines to reduce cancer.

### 1983

# Oncogene cooperation for malignant transformation is demonstrated.

The observations that normal cells required multiple genetic events to become oncogenically transformed provided a model for the molecular basis for the multistep nature of cancer. (154,155)





### Polymerase chain reaction is developed.

The polymerase chain reaction (PCR) uses a heat-stable DNA polymerase from thermophilic bacteria, allowing replication of multiple copies of a DNA sequence in vitro. This technique permitted an explosion of new methods for cloning, sequencing, and diagnostics and is used in virtually every genetics and molecular biology laboratory. (156)

### 1984

# Electrospray ionization (ESI) and matrix-assisted laser desorption/ionization (MALDI) techniques are invented.

These techniques, used in mass spectrometry, allow the analysis of biomolecules such as DNA, proteins, peptides, polymers, dendrimers, and sugars, which were too fragile to be analyzed by more conventional ionization methods. Much of our understanding about biomolecules is dependent on mass spectrometry. (157,158)

### 1984

#### BcI-2 links apoptosis and cancer.

Links between Bcl-2 and apoptosis provided the first evidence of a role for programmed cell death in cancer development. (159-164)

### 1985

Health Research Extension Act expands the NCI mission to include research on the continuing care of patients and their families.

### 1985

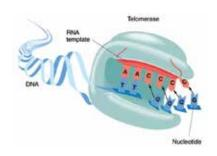
#### Lumpectomy is a viable alternative to mastectomy.

Clinical studies showed that lumpectomy plus radiation therapy resulted in improved survival compared with radical mastectomy for women with early-stage breast cancer. (165)

### 1986

### Telomerase is discovered.

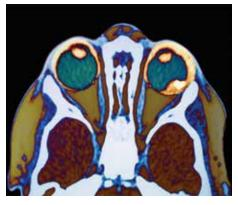
The mechanism of replication at the ends of chromosomes, or telomeres, had been unclear. The discovery



of an enzyme capable of synthesizing telomeric DNA onto chromosome ends, thus replenishing them as cells divided, had implications for aging and cancer. (166)

### 1986

### The National Coalition for Cancer Survivorship (NCCS) is founded.



### 1986

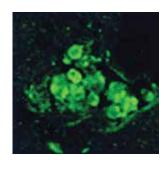
#### Retinoblastoma gene, RB, is identified.

The retinoblastoma gene, RB, was identified in children with hereditary retinoblastoma and shown to be a tumor suppressor gene. (167)



# Her-2/neu receptor is overexpressed in some breast cancers.

The growth factor receptor gene Her-2/neu was shown to be amplified in approximately 15% of stage I breast cancers. The degree of



amplification is associated with decreased survival. This biomarker would later become the target of the highly successful molecular therapy, trastuzumab (Herceptin), improving survival in Her-2/neu-positive patients. (168)

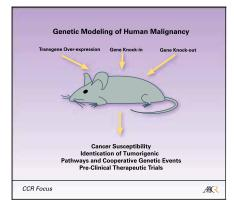
### 1987

#### CTLA-4 gene is discovered.

A gene encoding the protein CTLA-4 was discovered in a screen for proteins likely to be involved in controlling T-cell activation. This protein went on to be the target of the first cancer immunotherapy of the type known as immune checkpoint inhibitors, which work by taking the "brakes" off the immune system. (169)

### **1987**

Technique is developed to use homologous recombination in mouse ES cells to create genetically engineered mouse strains.



Technology to generate mice

lacking specific genes, or containing specific mutations, has provided insights into the function of genes involved in development that underlies many inherited diseases and contributes to cancer. Generation of strains with mutations found in human cancers enables modeling of the initiation and progression of cancers in mice that resemble their human counterparts. Such models should prove useful for testing of biologically targeted therapies. (170,171)

### 1988

AACR hosts its first Special Conference, "Gene Regulation and Cancer" (Chair: Phillip A. Sharp). This in-depth exchange of the latest developments in an emerging area set the tone for future AACR Special Conferences on focused topics, an ongoing series that contributes in a major way to advances in the field.

### 1988

AACR launches Women in Cancer Research (WICR), a membership group within the AACR committed to recognizing women's scientific achievements and fostering their career development and advancement in cancer research.

The WICR Council acts as an advisory body to the AACR leadership on issues of concern to women investigators and is also responsible for organizing the activities of WICR through its committees.

### 1988

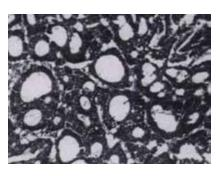
### Associate Membership, a new category of AACR membership for early-career scientists, is established.

The Associate Member Council develops programs that address the needs of early-career scientists and acts as an advisory body to the AACR leadership on issues of concern to the next generation of cancer researchers.

### 1988

Tumor suppressor genes are mutated in cancer and are the targets of tumor viruses.

Mutations in tumor suppressor genes have been



shown to be responsible for several familial cancers such as retinoblastoma (Rb) and Li- Fraumeni syndrome (p53); these genes are also spontaneously mutated in many types of noninherited cancer. They are also the targets of viral oncogenes such as the E1A proteins of adenovirus and E7 of human papillomavirus, which bind and inactivate Rb. (172-174)



# Adoptive transfer of tumor-infiltrating lymphocytes is first reported to cause tumor regression.

Lymphocytes were extracted from melanoma tissue from 20 patients with metastatic melanoma, then expanded *in vitro* before being reinfused back into the patients, leading to tumor regression in 11 of the 20 individuals. (175)

### 1989

# Original innovation behind the engineering of chimeric antigen receptors on T cells is reported.

In an effort to direct T cells, researchers generated a chimeric T cell receptor, composed of the TCR constant domain and an antibody's variable domains, to activate the T cell when it recognizes antigen specific to the antibody. The T cell does not need to be educated by MHC-peptide pairs, and is specifically activated by the antigen it is engineered for. This will give researchers the tools to create chimeric antigen receptors that can combat specific cancer cells expressing common antigens in the near future. (176)

### 1990

Americans with Disabilities Act protects cancer survivors against discrimination in the workplace.

### 1990

AACR adds a second journal to its publishing program, Cell Growth & Differentiation (succeeded in 2002 by Molecular Cancer Research).

### 1990

# Specific molecular alterations are correlated with stages of cancer progression.

Expanding on the two-hit hypothesis of carcinogenesis in colorectal tumors, researchers showed that a number of events occurred, including activation of oncogenes and inactivation of tumor suppressor genes, totaling mutations in at least four to five genes, which influenced progression from a benign polyp to a large metastatic malignant tumor. (177)

### 1990

#### BRCA1 mutations are associated with breast cancer.

The identification of gene variants associated with a family history of breast cancer allowed screening of high-risk women and the choice for those with known increased risk to take preventive measures such as tamoxifen therapy or mastectomy. (178)

### 1990

Breast and Cervical Cancer Mortality Prevention Act provides grants to improve programs for breast and cervical cancer prevention.

### 1990

NIH and the U.S. Department of Energy formally begin the Human Genome Project.

### 1990

San Luis Obispo, California, becomes the first city in the world to ban smoking in all public buildings.



### 1991

AACR publishes the first issue of the journal, Cancer Epidemiology, Biomarkers & Prevention.



### 1991

Fifteen U.S. departments and agencies join to create the Federal Policy for the Protection of Human Subjects, informally known as the "Common Rule."



Specific mutation in p53 in liver cancer is associated with exposure to the environmental carcinogen aflatoxin.

Mutations in codon 249 of p53 in hepatocellular carcinoma, a cancer endemic to locations in southern Africa and Asia, were shown to be associated with aflatoxin exposure. (179-181)



### 1992

The inaugural AACR-American Cancer Society Award for Research Excellence in Cancer Epidemiology and Prevention is presented to Pelayo Correa.

### 1992

1992

The first AACR Workshop, "Molecular Biology in Clinical Oncology," is held in Aspen, Colorado.

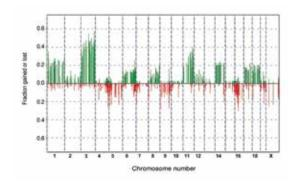
### 1992

American Cancer Society recommends widespread use of prostate-specific antigen test for prostate cancer.

### 1992

### PD1 gene is discovered.

A gene encoding the protein PD-1 was discovered in a screen for proteins likely to be involved in controlling T-cell apoptosis. This protein has become a key cancer immunotherapy target since preventing it from binding to its ligands enhances T-cell anticancer activity. (182)



Mammography Quality Standards Act regulates mammography screening facilities, providers, and equipment.

### 1992

The U.S. Department of Defense is mandated to fund the Breast Cancer Research Program.

### 1992

The first Joint Meeting of the Japanese Cancer Association and AACR is held.

### 1993

The Prostate Cancer Foundation (PCF) is founded.

### 1993

The inaugural AACR-Gertrude B. Elion Cancer Research Award is presented to Benjamin G. Neel. The award is intended to encourage and support tenure-eligible junior faculty by providing a one-year grant for expenses related to a research project.

### 1992

### Comparative genomic hybridization is developed.

A new technique allowed changes in genome copy number to be mapped onto normal representations of the human genome. Initial mapping representations were metaphase chromosomes, but these have now been supplanted by a wide range of microarray technologies, including some that allow allele-specific analysis. (183-185)

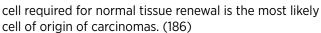
### 1994

AACR membership passes 10,000.



### Carcinomas originate from normal stem cells that become cancer stem cells.

Investigations showed that a determined stem



Niche



AACR publishes the first issue of the journal, *Clinical Cancer Research*.



Stem cell

(active, but slow cycling)



### 1995

# Microarray technology is developed for molecular profiling.

A chip that can assay the expression of thousands of genes from one sample rapidly expands the generation of data on molecular targets and diagnostics and drives the need for computational analysis methods. This hardware and software can be applied to gene expression, measuring genetic variation at SNPs and gene copy number and examining alternative splicing to measure biomarkers for individual cancers, which ultimately can lead to personalized therapies. (187)



# SAGE (Serial Analysis of Gene Expression) technology is described as another method to analyze gene expression profiles.

SAGE was described in the same year as microarray technology and provides another method for gene-expression analysis. Short nucleotide sequence tags (~9-14 bps) are designed to a unique portion of a transcript and are sufficient to identify this transcript with specificity from the sample mRNA pool. Sequence tags are linked together (concatemers), cloned, and sequenced. The number of times a particular tag is observed quantifies the expression level of that transcript in the original mRNA sample. For example, conducting SAGE on mRNA derived from tumor and normal adjacent tissue can evaluate differential gene expression, if any, in the transcript the sequence tags are designed to identify. (188)

### 1995

# Computer-guided technology improves delivery of radiation therapy.

Computerized systems improve the accuracy of radiation therapy with better focusing on the tumor, reducing damage to surrounding healthy tissue. (189)

### 1996

# First demonstration that blocking CTLA-4 could enhance antitumor immunity and lead to tumor elimination.

Antibodies preventing the immune checkpoint protein CTLA-4 from putting the brakes on T-cell activation were shown to cause tumor elimination in mice. This proof-of-principle preclinical study led directly to the first of a groundbreaking class of cancer immunotherapeutics called immune checkpoint inhibitors. (190)

### 1996

AACR in partnership with ASCO launches "Methods in Clinical Cancer Research: A Workshop," held in Park City, Utah.



The inaugural AACR-Joseph H. Burchenal Memorial Award for Outstanding Achievement in Clinical Cancer Research is presented to Samuel A. Wells, Jr.

### 1996

The inaugural AACR-DeWitt S. Goodman Memorial Lecture is delivered by David J. Mangelsdorf. The lectureship is awarded for significant contributions to the field of nutrition and cancer and cancer prevention.

### 1997

AACR holds its first Special Conference on "DNA Methylation, Imprinting, and the Epigenetics of Cancer" (Cochairs: Stephen B. Baylin, Timothy H. Bestor, and Peter A. Jones).

### 1997

Rituximab (Rituxan) approved by the FDA for the treatment of B-cell non-Hodgkin lymphoma resistant to other treatments.

Rituximab was the first monoclonal antibody FDA approved for the treatment of cancer. Rituximab, in combination with CHOP chemotherapy (RCHOP), is now standard of care in the treatment of diffuse large B-cell lymphoma and many other B-cell lymphomas. (191)

### 1998

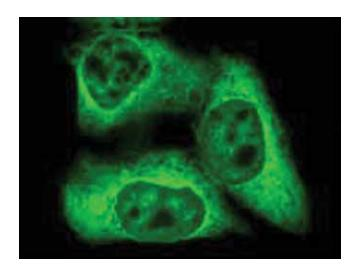
Use of a monoclonal antibody (trastuzumab, Herceptin) significantly improves survival in advanced Her-2/neu breast cancer.

Patients with Her-2/neu-positive metastatic breast cancer who were treated with chemotherapy plus trastuzumab (Herceptin) lived longer and their tumors showed a greater decrease in size compared with those in patients who received chemotherapy alone. (192,193)

### 1998

Selective estrogen receptor modulators prevent breast cancer in high-risk women.

A study showed reduction of breast cancer incidence by 44% in women at high risk for developing breast cancer who were treated with selective estrogen receptor modulators. This led to FDA approval of tamoxifen for prevention of breast cancer in women at high risk of developing the disease. (194)



### 1998

### PTEN is a lipid phosphatase.

This observation focused attention on the PI3K pathway in cancer development, which is currently an important area of drug development. (195,196)

### 1998

The inaugural AACR-Women in Cancer Research Charlotte Friend Memorial Lecture is delivered by Frances M. Visco. The lecture is intended to give recognition to an outstanding female or male scientist who has made meritorious contributions to the field of cancer research and who has, through leadership or by example, furthered the advancement of women in science.



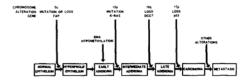


250,000 people take part in "THE MARCH: Coming Together to Conquer Cancer," a rally on the National Mall in Washington, DC, in support of increased cancer research funding.

THE MARCH Research Task Force Report was published in *Cancer Research*. (197)

### 1998

The inaugural Pezcoller Foundation-AACR International Award for Cancer Research is presented to Anthony J. Pawson.



### 1998

### RNAi knockdown is demonstrated.

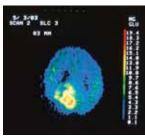
RNA interference provides a method to switch off the actions of genes and can be performed in a high-throughput manner, unlike the creation of knockout mice, which is very time consuming. Researchers are using RNAi to identify genes that might be involved in cancer by switching them off and examining the consequences. It is hoped that therapies might one day be enhanced through RNAi, for example, by using RNAi to switch off genes involved in drug resistance to make chemotherapy more effective. (198)

### 1998

Master Settlement Agreement forces tobacco companies to pay \$246 billion to U.S. states over next 25 years as restitution for violating antitrust and consumer protection laws.

### 1998

### Positron emission tomography (PET) scanner is approved for functional imaging.



PET uses an injected dye to view tissues that are highly metabolically active. PET can identify tumors that are fast growing and active. It is more sensitive at detecting small tumors and metastatic tumors than CT or MRI and so may aid in early diagnosis. (199-201)

### 1998

### Human embryonic stem cells are grown for the first time

Embryonic stem cells have the capacity to become any cell type. Various possible applications have been suggested for how stem cells might be used to cure cancer, from generating host-identical replacement cells for tissues that have been surgically removed or destroyed by radiation therapy to generating immune cells that recognize tumors and can enhance the body's own defense system to kill cancers. (202,203)

### 1998

U.S. Congress enacts a plan to double the 1998 NIH budget by 2003.

### 1999

# Cancer-associated fibroblasts are found to promote tumorigenesis.

This study showed that cancer-associated fibroblasts (CAFs) can drive transformation of initiated epithelial cells. Research on CAFs has helped highlight that cancer is not a cell-autonomous illness and that the tumor microenvironment plays an important role in driving tumorigenesis. (204)



The AACR-NCI-EORTC International Conference on Molecular Targets and Cancer Therapeutics is launched. This conference, which alternates between locations in the U.S. and Europe each year, has become the most important drug development meeting in the world and an important collaboration among the organizing bodies.

### 1999

AACR launches the Scientist⇔Survivor Program to unite scientific, cancer survivor, and patient advocacy communities worldwide.

### 1999

AACR Molecular Epidemiology Working Group is formed. This first AACR Working Group brings multiple disciplines together to foster advances in molecular epidemiology. Its success has motivated the formation of other Working Groups, all of which contribute in major ways to AACR programs, including the Annual Meeting.

### 1999

Pancreas Cancer Think Tank is held by AACR.

### 2000

Douglas Hanahan and Robert A. Weinberg publish their seminal review, "The Hallmarks of Cancer."

The authors coalesced a framework around which tumorigenesis could be understood as the result of a finite number of underlying principles and acquired capabilities ". . . shared by most and perhaps all types of human cancer." The goal of articulating these principles was to help cancer researchers more clearly understand and discuss the complexities of neoplastic disease. (205)

### 2000

Massively parallel signature sequencing method is published.

This method launched the development of a variety of "next-generation" sequencing platforms. (206,207)

### 2000

The da Vinci robotic surgical system is the first robotic surgery system approved by the FDA for general laparoscopic surgery.

The da Vinci robotic surgical system is less invasive than previous surgical techniques and is used to treat a number of cancers. (208)

### 2000

Minorities in Cancer Research (MICR) is established by the AACR to meet the professional needs and advance the careers of minority scientists.

The MICR Council acts as an advisory body to the AACR leadership on issues of concern to minority investigators and is also responsible for organizing the activities of MICR through its committees.

### 2000

The AACR Foundation for the Prevention and Cure of Cancer (now renamed the American Association for Cancer Research Foundation) is launched.

### 2000

Breast and Cervical Cancer Treatment Act passes to provide treatment for low-income women diagnosed with cancer.

### 2001

AACR Journals Online first offers the full text of all AACR scientific publications.

### 2001

NCI establishes the Center to Reduce Cancer Health Disparities to help reduce the disproportionate impact of cancer on underserved populations.



### First commercial PET/CT scanner is developed.

The first prototype began clinical evaluation at the University of Pittsburgh in 1998. The results from over 300 cancer patients were published in peer-reviewed journals two years later. The impressive results of high-resolution structural, anatomic data coupled with functional data created a market for commercial design. The first commercial PET/CT scanner, Discovery LS, was announced in 2001. (209,210)

### 2001

# The FDA approves CyberKnife Robotic Radiosurgery System.

This noninvasive alternative to surgery allowed for more accurate targeting of radiation therapy to treat cancers, tumors, and other lesions. (208)

### 2001

### The Children's Oncology Group is formed.

Formed from four of NCI's pediatric cooperative groups (the National Wilms Tumor Study Group, the Children's Cancer Group, the Pediatric Oncology Group, and the Intergroup Rhabdomyosarcoma Study Group), the Children's Oncology Group directs most of the pediatric cancer clinical trials in the U.S. Fifty to sixty percent of eligible children participate in clinical trials.

### 2001

# National Nanotechnology Initiative (NNI) is established.

The National Nanotechnology Initiative (NNI) is a research and development initiative of the U.S. government and comprises the individual and cooperative nanotechnology-related activities of 20 departments and federal agencies. NNI's common goals are to: 1) advance a world-class nanotechnology research and development program; 2) foster the transfer of new technologies into products for commercial and public benefit; 3) develop and sustain educational resources, a skilled workforce, and a dynamic infrastructure and toolset to advance nanotechnology; and 4) support responsible development of nanotechnology. (211)

### 2001

Guidelines and recommendations for the implementation of intensity-modulated radiotherapy (IMRT) are published by the National Cancer Institute Intensity Modulated Radiation Therapy Collaborative Working Group.

Intensity-modulated radiotherapy (IMRT) represents one of the most important developments in radiation therapy. It enables the delivery of high-dose radiation targeted to the tumor and minimal dose to the surrounding healthy tissue. IMRT is now how radiation therapy is most commonly delivered. (212)


### 2001

### Two ligands for inhibitory PD-1 are identified.

Engagement of PD-1 by either of its two newly discovered ligands B7-H1 and B7-DC (PD-L1 and PD-L2, respectively) drastically inhibits T cell receptor-mediated proliferation and cytokine production. Researchers believe this is a way to regulate T-cell responses as dysregulation of this pathway can lead to autoimmunity. This pathway will become a major target for cancer immunotherapy, as blocking PD-1 from binding either of its two immunomodulatory ligands can shift the balance toward heightened T-cell cytotoxicity activity, directing it towards the cancer. (213-216)

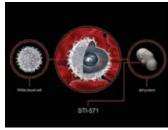
### 2001

AACR publishes the first issue of the journal, *Molecular Cancer Therapeutics*.



### 2001

Imatinib, the first
FDA-approved smallmolecule kinase
inhibitor, is effective
in treating chronic
myelogenous leukemia.



Earlier work established

that the Bcr-Abl fusion protein, a result of the Philadelphia chromosome translocation event, was




characteristic and causative of chronic myelogenous leukemia (CML). The kinase inhibitor imatinib (Gleevec) selectively shuts down Bcr-Abl signaling in leukemic cells resulting in remission. (217)

### 2001

# Draft sequence of the human genome is published.

A public, free-access, complete human genomic sequence allows researchers to perform many experiments, including but not limited to studies of comparison with other organisms,



predictions of gene functions, identification of new genes involved in cancer, and design of new diagnostics and therapeutics. The race to sequence the genome advanced technologies for sequencing and analysis, and it is believed that the \$1000 genome sequence may be possible within a few years. This opens up the possibility that patients might sequence and store their full genetic information and that it might be used for personalized medicine, such as determining customized drug treatments and preventive measures. (218,219)

### 2001

AACR introduces two new categories of membership: Affiliate Membership, for health professionals working in support of cancer and biomedical research, and Student Membership, for high school and undergraduate students.

### 2002

#### I-SPY Trials are launched.

The I-SPY TRIALs are an adaptive approach to clinical trial design to accelerate the processes of identifying patients who would benefit from new drugs and to bring effective drugs to the market. The I-SPY TRIAL Program consists of three integrated and linked phases: phase I (I-SPY 1), phase II (I-SPY 2), and phase III (I-SPY 3). The I-SPY 1 study integrated patients' clinical, imaging, and genomic data to evaluate whether response to therapy

could predict recurrence-free survival. Additionally, the trial data were used to inform and enable decisions at earlier time points for the I-SPY 2 Trial. The adaptive design of the I-SPY 2 trials allowed investigators to learn from study data as they were collected and adapt treatments to those that would be more likely to benefit the patient. Rather than waiting until the end of the trial, outcomes were assessed continually and data used to inform the ongoing trial. I-SPY 3 is designed to accelerate the phase III testing of agents.

### 2002

#### BRAF gene is mutated in human cancers.

Somatic missense mutations in BRAF, a gene encoding a kinase in the RAS-RAF-MEK-ERK-MAP pathway, are described as occurring in a variety of human cancers. Mutated BRAF proteins have elevated kinase activity capable of transforming NIH3T3 cells. BRAF mutations occur most frequently in malignant melanoma. This observation provided a new therapeutic target. (220)

### 2002

# The NSG mouse is an excellent model for engraftment of human tumors.

The NOD/SCID/gamma-deficient mouse model is functionally incompetent, lacking functional T, B, and NK cells, and is therefore a model recipient for xenotransplantation. This mouse model can be used to engraft human cancer cells so that researchers can study and understand features of patients' tumors, such as progression and metastasis. (221)

### 2002

# First clinical trials of checkpoint inhibitor antibody are held.

Immunosuppressive CTLA-4 on T cells acts as a brake on the immune system. A specific monoclonal antibody that recognizes CTLA-4 blocks it and unleashes the potential of the immune system to destroy cancerous cells, opening the door to a new approach to cancer immunotherapy. (190,222,223)



### The IARC classifies secondhand smoke as carcinogenic to humans.


The International Agency for Research on Cancer (IARC), in their monograph on Tobacco Smoke and Involuntary Smoking, concluded that there is sufficient evidence that secondhand smoke, also referred to as involuntary or passive smoking, causes lung cancer in humans. (224)

### 2002

AACR holds first multidisciplinary Frontiers in Cancer Prevention Research conference.

### 2002

AACR publishes the first issue of the journal, Molecular Cancer Research (successor to Cell Growth & Differentiation).



### 2002

The inaugural AACR-Prevent Cancer

Foundation Award for Excellence in Cancer Prevention Research is presented to Michael B. Sporn. (In 2013, the award is renamed the AACR Award for Outstanding Achievement in Cancer Prevention Research.)

### 2002

The inaugural Kirk A. Landon-AACR Prize for Basic Cancer Research is presented to Robert N. Eisenman.

### 2002

The inaugural Dorothy P. Landon-AACR Prize for Translational Cancer Research is presented to Elwood V. Jensen and V. Craig Jordan.

### 2002

# The FDA approves ibritumomab tiuxetan for the treatment of patients with relapsed or refractory, lowgrade or follicular Bcell nonHodgkin lymphoma.

Ibritumomab tiuxetan was the first radioimmunotherapy drug approved by the FDA to treat cancer. It was approved for the treatment of patients with relapsed or refractory, lowgrade or follicular Bcell non-Hodgkin lymphoma (NHL), including patients with rituximab refractory follicular NHL. (225)

### 2003

# Obesity is associated with increased cancer death rates.

In a prospective study of more than 900,000 U.S. adults, the death rates from all cancers combined in men and women with a body-mass index (BMI) of 40 or above were 52% and 62% higher than in men and women with normal BMI, respectively. The study estimated that 90,000 cancer-related deaths could be prevented each year in the U.S. if men and women could maintain normal weight. (226)

### 2003

#### The FDA approves the first EGFR inhibitor.

Gefitinib was approved by the FDA in 2003 for patients with locally advanced or metastatic non-small cell lung cancer after failure of both docetaxel- and platinumbased treatments. The surrogate endpoint for clinical efficacy was tumor response rate. Erlotinib, another EGFR inhibitor, was approved by the FDA in 2004 for this same cohort, but clinical efficacy was based on improved overall survival. Two follow-up clinical trials with gefitinib did not demonstrate survival benefit. This led to the FDA relabeling of gefinitib in 2005 for cancer patients who, in the opinion of their treating physicians, are currently benefiting or have previously benefited from gefitinib treatment. Approval of gefinitib as a first-line therapy was granted in 2015 for patients with metastatic NSCLC whose tumors express either of two specific EGFR mutations (exon 19 deletions or exon 21 L858R substitution gene mutations). Erlotinib received the same first-line therapy indication for the specific EGFR-mutant cohort in 2013. (227)



## The Institute of Medicine of the National Academies publishes report on disparities in health care.

In 1999 Congress requested an IOM study on the extent of disparities in health services received by U.S. racial and ethnic minorities. The report from that study, "Unequal Treatment: Confronting Racial and Ethnic Disparities in Health Care," found the U.S. racial and ethnic minorities received lower quality health services and were less likely to receive routine medical procedures. The report recommended several policies to decrease these disparities, including raising awareness about health disparities, developing guidelines for providers, and increasing the numbers of minority health care providers and interpreters in clinics and hospitals. (228)

### 2003

# Loss of function of some tumor suppressor genes occurs through hypermethylation.

Some genes that are frequently hypermethylated in cancer, but are not themselves mutated, can be important tumor suppressor genes. Tumor suppressor genes can be silenced through hypermethylation of their promoter regions, allowing cells to grow and reproduce uncontrollably. (229,230)

### 2003

# Database of target genes responsive to Myc is developed.

The database serves as a warehouse for information about Myc-responsive genes. Genes are clustered based on their responsiveness to the transcription factor Myc and paired with phylogenetic sequence comparisons to predict the target-binding sites of c-Myc. It also provides information and references on alterations of MYC genes in human cancers and links to a c-Myc protein-protein interaction database. (231)

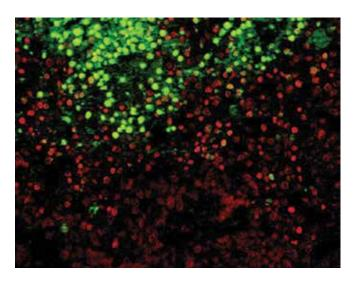
### 2003

# Large-scale mutation analysis of tyrosine kinome identifies mutations in genes, including NTRK and PIK3CA, implicated in cancer.

The large-scale sequencing-based approach helped identify previously unknown gene mutations providing potential targets for drug development. Therapies targeting NTRK fusions and PIK3CA mutations were developed subsequently and are currently being tested in clinical trials. (232-234)

### 2003

### AACR membership passes 20,000.



### 2003

# Ubiquitin-proteosome pathway inhibitor bortezomib (Velcade) receives accelerated approval.

Bortezomib (Velcade), a member of a new class of anticancer drugs that target the ubiquitin protein degradation system, was shown to be active in patients with relapsed multiple myeloma that was refractory to conventional chemotherapy. (235)

### 2003

The inaugural AACR Distinguished Lecture is delivered by James E. Darnell, Jr. (In 2013, the lectureship is renamed the AACR-Irving Weinstein Foundation Distinguished Lecture.)



# The FDA approves bevacizumab (Avastin) for treating advanced colon cancer.

This is the first FDA-approved antiangiogenic therapeutic; there are now 11. Building on earlier work



identifying the need of new blood vessel networks to feed tumor growth, therapies were designed to antagonize VEGF, a key molecule in angiogenesis. The addition of bevacizumab (Avastin) to conventional fluorouracil-based combination chemotherapy resulted in improved survival in patients with metastatic colorectal cancer. (236)

### 2004

### Radiotherapy is shown to induce antitumor immunity.

The ability of ionizing radiation to cause tumor regression outside the field of radiation was shown in this preclinical study to be a result of immune-cell activation and action at distant sites. (237)

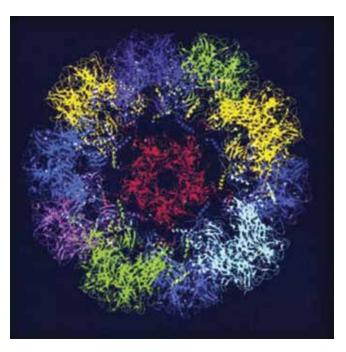
### 2004

# 5-Azacitidine (Vidaza), the first-in-class drug targeting an epigenetic mechanism, is approved.

5-Azacitidine targets an epigenetic mechanism in cancer. It is a hypomethylating agent and a chemical analogue of the nucleoside cytosine. It works by inhibiting DNA methyltransferase, leading to DNA hypomethylation. The FDA approved this drug for the treatment of several subtypes of myelodysplastic syndrome. (238)

### 2004

According to the American Cancer Society, the absolute number of cancer deaths in the United States declines for the second year in a row, confirming a trend in cancer-related mortality.



### 2004

# Vaccines against human papillomavirus (HPV) are developed to prevent cervical cancer.

Vaccination against the most common oncogenic human papillomavirus types, HPV 16 and HPV 18, could prevent up to 70% of cervical cancer cases worldwide. (239,240)

### 2004

The inaugural AACR Award for Lifetime Achievement in Cancer Research is presented to Emil Frei III.

### 2005

## First haplotype map of the human genome is published.

A large consortium published a database of 1 million SNPs in 269 DNA samples from four population groups. This resource allowed for the beginning of wholegenome association studies and the identification of susceptibility variants. (241)



NCI Biorepositories and Biospecimen Research Branch of the Cancer Diagnosis Program is established.

### 2005

#### EGFR T790M mutation is reported.

Lung adenocarcinomas that contain a primary drugsensitive mutation in EGFR initially respond to the tyrosine kinase inhibitors gefitinib and erlotinib, but eventually progress by previously unknown mechanisms of acquired resistance. This study found that the tumors that progress due to acquired resistance contain, in addition to the primary mutation, a secondary mutation in exon 20, leading to the substitution of methionine for threonine at position 790 (T790M) in the kinase domain. This information provided a basis for the development of second-generation kinase inhibitors to treat nonsmall cell lung cancer. (242)

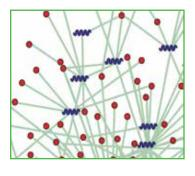
### 2005

Proffered abstracts at the AACR Annual Meeting set a new record of over 6,000.

### 2005

# Small noncoding RNAs have a role in oncogenesis.

Traditionally, much of the focus of genomic research had concentrated on genes that code for proteins.



Several studies showing that small, noncoding RNAs may play a role in the development of cancer, including one published in *Cancer Research*, have challenged the long-standing belief that proteins were the principal functional products of the genome. (243-245)

### 2005

AACR Chemistry in Cancer Research Working Group is formed.

### 2005

AACR Workshop on the Human Epigenome is held.

### 2006

# The Cancer Genome Atlas is established to map cancer genes.

The Cancer Genome Atlas (TCGA), a collaboration between the National Cancer Institute and the National Human Genome Research Institute, seeks to identify the changes in each cancer's complete set of DNA in the hope of understanding how such changes drive the disease.

### 2006

#### NCI TAILORX Breast Cancer Trial is launched.

TAILORx [Trial Assigning IndividuaLized Options for Treatment (Rx)] examined whether genes that are frequently associated with risk of recurrence for women with early-stage breast cancer can be used to assign patients to the most appropriate and effective treatment.

### 2006

### The U.S. Surgeon General's report on secondhand smoke is released.

This Surgeon General's report updated the evidence of the harmful effects of secondhand smoke. The previous comprehensive review of this evidence by the Department of Health and Human Services was released in 1986. (246)

### 2006

#### New method of adoptive T-cell transfer is introduced.

Genetic engineering of T cells to express T-cell receptor bypasses the need to expand tumor-specific T cells. Some cancer patients have few to no tumor-reactive T cells; genetically modifying normal circulating peripheral T cells overcomes this limitation to standard adoptive transfer. (247)



# Cancer is described as an evolutionary and ecological process, providing insight into its clonal heterogeneity.

In 1976, a landmark paper was published on the evolutionary theory of cancer. Advances in biology and sequencing facilitated the validation of this theory. A 2006 paper decribed each neoplasm as a complex, Darwinian, adaptive system made up of a "mosaic of mutant cells" that "compete for space and resources, evade predation by the immune system and can even cooperate to disperse and colonize new organs." These papers provided insight into the clonal heterogenity of tumors and described how resistant clones arise. (248,249)

### 2006

# Protein-coding genes of breast and colon cancers are sequenced.

Genomic sequencing and analysis of the 13,023 genes in 11 breast and 11 colorectal cancers revealed that only a subset of the accumulated mutations in a tumor contribute to the neoplastic process. The comprehensive data and analysis helped researchers understand the genetic landscape of breast and colon cancers, while also providing clues for new targets for diagnostic and therapeutic intervention. (250)

### 2006

AACR publishes *CR* (relaunched in 2011 as *Cancer Today*), the association's first magazine specifically for cancer patients, survivors, and their family members and friends.



### 2006

The inaugural AACR-Minorities in Cancer Research Jane Cooke Wright Memorial Lecture is delivered by Olufunmilayo I. Olopade.

### 2006

AACR Tumor Microenvironment Working Group is formed.

### 2006

#### AACR Council of Scientific Advisors is formed.

### 2007

### The term "myeloid-derived suppressor cells" is coined.

Myeloid-derived suppressor cells are a heterogeneous mixture of immunosuppressive cells of myeloid origin. These cells accumulate in several pathologic conditions, including many types of cancer, where they suppress antitumor immune responses, promote tumor immune-evasion, and associate with poor prognosis. (251)

### 2007

# ALK rearrangements in non-small cell lung cancer are identified.

Researchers identified a small inversion on chromosome 2p in non-small cell lung



cancer (NSCLC) cells that results in a fusion gene of EML4 and ALK. Expression of the mutant EML4-ALK fusion transcript transformed foci in normal cells and resulted in subcutaneous tumors in nude mice. In this original study, the EML4-ALK mutant fusion transcript was identified in ~6.7% of the human NSCLC patients tested. Later studies identified additional ALK fusion gene variants that encode oncogenic kinases in NSCLC patients. In fact, these mutations are most often found in NSCLC patients who are younger, female, light/never smokers, or do not harbor EGFR or KRAS mutations. This finding in a subset of NSCLC patients provided a new therapeutic target based on cancer genotype and led to landmarks in both targeted therapy and precision medicine. (252-254)

### 2007

AACR celebrates 100 years of fostering research in cancer and related biomedical science; disseminating new research findings among scientists and others dedicated to the conquest of cancer; promoting science education and training; and advancing the understanding of cancer etiology, prevention, diagnosis, and treatment throughout the world.



The inaugural AACR Team Science Award is presented to the University of Michigan-Brigham and Women's Hospital Team.

#### 2007

The inaugural AACR Award for Leadership and Extraordinary Achievements in Cancer Research is presented to AACR CEO Margaret Foti. (In 2008, the award is renamed the Margaret Foti Award.)

#### 2007

The inaugural AACR-Princess Takamatsu Memorial Lecture is delivered by Webster K. Cavenee.

#### 2007

AACR holds its first Conference on the Science of Cancer Health Disparities in Racial/Ethnic Minorities and the Medically Underserved.

#### 2007

The inaugural AACR Award for Outstanding Achievement in Chemistry in Cancer Research is presented to Samuel J. Danishefsky.

#### 2007


The AACR Office of Science Policy and Government Affairs opens in Washington, DC.

### 2007

AACR-FDA-NCI Cancer Biomarkers Collaborative is held. This body of more than 100 cancer researchers and advocates produced a definitive publication in the form of a consensus report that was published in *Clinical Cancer Research*. (255)

#### 2007

AACR Translational Cancer Medicine Think Tank is held.



#### 2008

### Tumor burden is tracked using circulating DNA alterations in the blood.

Tumor cells can be found in the circulation of those with advanced cancers, and tumor-derived mutant DNA can be detected in the cell-free fraction of the blood. However, previous studies were unable to use sufficiently sensitive techniques to detect low levels of circulating tumor DNA (ctDNA). Modifications to the BEAMing technique (beads, emulsion, amplification, and magnetics) made it possible to detect low levels of circulating mutant DNA fragments, precisely measure the level of ctDNA, and track tumor burden in patients. This indicated that ctDNA could serve as a potential biomarker to noninvasively monitor many types of cancer and help inform clinical decision-making. (256)

### 2008

## Whole-genome sequence of a human cancer is reported.

Treatment of acute myeloid leukemia has been particularly challenging since most of the genetic events that initiate the disease are unknown. Wholegenome sequencing of a typical acute myeloid leukemia genome and its matched normal counterpart found 10 genes with acquired mutations, eight of which were new mutations. This study established whole-genome sequencing as a method for discovering mutations that may respond to targeted therapies. (257)



AACR publishes the first issue of the journal, Cancer Prevention Research.

#### 2008

Stand Up To Cancer, a charitable program of the Entertainment Industry Foundation, holds its first fundraising telecast. The AACR is the Scientific Partner of SU2C.

#### 2008

AACR launches its collaboration with the Cancer Therapy & Research Center (CTRC) at UT Health Science Center San Antonio and Baylor College of Medicine to support the CTRC-AACR San Antonio Breast Cancer Symposium. At this symposium, the inaugural AACR Outstanding Investigator Award for Breast Cancer Research is presented to Douglas Easton, and the inaugural AACR Distinguished Lecture in Breast Cancer Research is given by Joan Massagué.

#### 2008

AACR-NCI Think Tank, "Charting the Future of Cancer Prevention," is held.

### 2008

Cancer cells secrete exosomes that deliver genetic information and proteins to cells in the tumor environment.

This study showed that glioblastoma-derived exosomes can serve as a mechanism by which tumors can alter the microenvironment and make it more permissive to tumor growth and invasion. (258)

#### 2009

Congress passes the American Recovery and Reinvestment Act, also known as the Stimulus.

The provisions of the Act support initiatives by the Division of Cancer Control and Population Sciences related to cancer prevention, screening, treatment, and genomics.

#### 2009

Congress passes the Family Smoking Prevention and Tobacco Control Act.

The Family Smoking Prevention and Tobacco Control Act (Tobacco Control Act) was signed into law on June 22, 2009, giving the FDA authority to regulate the manufacture, distribution, and marketing of tobacco products. (259)

#### 2009

AACR commemorates its 100th Annual Meeting in Denver, Colorado.

#### 2009

AACR membership passes 30,000.



### 2010

Childhood cancer mortality rates decline by more than 50%

Improved drugs, treatment strategies, and investments in clinical trials are some of the possible factors resulting in this decrease in childhood cancer mortality. (260)

#### 2010

The Patient-Centered Outcomes Research Institute is created.

As part of the Patient Protection and Affordable Care Act, the Patient-Centered Outcomes Research Institute (PCORI) was established as a non-profit organization to



put a focus on patient priorities for research. The goal of PCORI is to improve patient outcomes by using the best clinical technology, techniques, and medications, as determined by the best available research evidence. (261)

#### 2010

# Congress passes the Patient Protection and Affordable Care Act (ACA).

The ACA was designed to expand coverage, control health care costs, and improve the health care delivery system, including improving insurance coverage for preventative care, screening services, and tobacco cessation treatments. (262)

#### 2010

### Prostate cancer vaccine composed of the patient's activated immune cells shows promise in clinical trial.

The vaccine, sipuleucel-T, composed of the patient's dendritic cells, stimulates T cells to respond to prostatic acid phosphatase, an antigen found on most prostate cancer cells. (263)

#### 2010

## Dissemination of cells from primary tumors occurs early, often before primary tumor diagnosis.

Some patients with localized cancer subsequently develop metastatic disease years after complete primary tumor resection. Tumor cells were found to disseminate throughout the body early during tumor development, even before the primary tumor became clinically detectable, and late metastases arose from these early disseminated cells. (264)

#### 2010

The inaugural AACR Distinguished Lecture on the Science of Cancer Health Disparities is given by Charles M. Perou at the AACR Cancer Disparities meeting.

#### 2010

AACR is certified as a provider of Continuing Medical Education (CME).

#### 2010

AACR forms the Cancer Immunology and the Behavioral Science in Cancer Research Working Groups.

#### 2010

AACR launches Task Forces on the Cancer Epigenome, Survivorship Research, and Membership Development.

#### 2011

### Single-cell sequencing is used to investigate tumor evolution.

Bulk tumor DNA and RNA sequencing approaches are limited to providing a mixed signal that represents many cancer cell clones and different cell types in the tumor microenvironment. The development of single-cell sequencing to analyze genetic and transcriptional alterations in individual cells from the same cancer provided insights into intratumoral heterogeneity and cancer evolution. (265)

#### 2011

#### Organoids derived from human tissue are described.

In 2009 researchers described how a single small intestinal stem cell could expand to crypt-villus organoids in culture without a mesenchymal niche. In 2011 this work was extended to describe how to generate organoids from mouse colon and human small intestine and colon. (266)

### 2011

#### A novel technique for adoptive T-cell transfer leads to complete responses in two patients with chronic lymphocytic leukemia.

Genetically engineered T cells expressing chimeric antigen receptors that target CD19 and contain a costimulatory domain from CD137 and the T-cell receptor zeta chain display potent activity in vivo. (267,268)



## Ruxolitinib (Jakafi), the first drug to treat myelofibrosis and first-in-class JAK1 and 2 inhibitor, is approved.

This was the first FDA approval supported by patient reported outcomes (PRO). Myelofibrosis is associated with dysregulation of the Janus kinase (JAK)/signal transducer and activator of transcription (STAT) pathway. Ruxolitinib inhibits JAK1 and 2. (269)

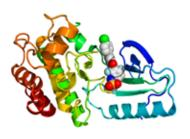
#### 2011

### The FDA approves crizotinib (Xalkori) to treat ALK-positive NSCLC.

The FDA granted accelerated approval for crizotinib to treat locally advanced or metastatic non-small cell lung cancer (NSCLC) patients with tumors that were positive for ALK rearrangements. ALK-positive tumors are identified with an FDA-approved test. Full FDA approval was granted in 2013, just six years after the identification of mutant ALK fusion transcripts in a subset of NSCLC patients. (270)

#### 2011

BRAF inhibitor
vemurafenib (Zelboraf)
and its companion
diagnostic are approved
by the FDA to treat
melanoma tumors
expressing the BRAF
V600E mutation.



BRAF is mutated in approximately half of those with late-stage melanoma. Vemurafenib was approved with its companion diagnostic test, cobas 4800 BRAF V600 Mutation Test, which is used to determine whether a patient's tumor expresses the BRAF V600E mutation. (271)

#### 2011

### Long non-coding RNAs emerge as critical regulators of cancer biology.

The identification of abundant long non-coding RNAs (IncRNA) in humans catalyzed the characterization of their role in cancer. Tumor suppressive and oncogenic functions of IncRNAs have been described across cancer types. (272)

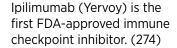
#### 2011

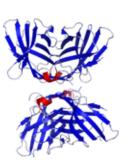
Abiraterone acetate (Zytiga), which decreases androgen production, is approved for metastatic, castration-resistant prostate cancer.

Abiraterone acetate targets cytochrome P450 17A1 (CYP17A1) to inhibit androgen production from the testes, adrenal glands, and tumor. (273)

#### 2011

Ipilimumab (Yervoy), a monoclonal antibody inhibiting the checkpoint protein CTLA-4, is approved for advanced melanoma.





#### 2011

Brentuximab vedotin (Adcetris), the first new drug to treat Hodgkin lymphoma in over 30 years and the first specifically indicated to treat systemic anaplastic large cell lymphoma, is approved.

Because brentuximab vedotin is an antibody-drug conjugate, the antibody is able to direct the drug to CD30, a cell membrane protein expressed on lymphoma cells. (275)

#### 2011

Regular aspirin use may reduce the risk of several cancers and distant metastases.

Although several important questions need to be answered before aspirin can be considered for use for cancer prevention, studies suggest that aspirin use may reduce



both long-term risk of cancer death and short-term cancer incidence and mortality. (276,277)



AACR publishes the first issue of the journal, *Cancer Discovery*.

#### 2011

AACR publishes its first annual *Cancer Progress Report*, a comprehensive educational document for both Congress and the public that chronicles the progress of cancer research and serves as a call to action in the fight against cancer.

#### 2011

AACR relaunches CR magazine as Cancer Today.

#### 2011

**AACR Pediatric Cancer Working Group is formed.** 

#### 2012

## It is discovered that CRISPR-Cas9 is RNA-guided DNA endonuclease.

Clustered regularly interspaced short palindromic repeats (CRISPR)/CRISPR-associated (Cas) systems were originally identified in some bacteria and archaea and conferred adaptive immunity against viruses and plasmids. After the components of the system were identified, the mechanism was studied in vitro. The CRISPR-Cas9 system is a family of endonucleases that use dual-RNAs for site-specific DNA cleavage. This paper describes "the potential to exploit the system for RNA-programmable genome editing." (278,279)

### 2012

# The NIH Human Microbiome Project defines the normal microbial makeup of healthy humans.

The NIH launched the Human Microbiome Project in 2007 to characterize the human microbiota and analyze their role in health and disease. In 2012 a consortium of researchers published a series of coordinated reports, creating the first reference data for the normal human microbiome.

#### 2012

# Major checkpoint inhibitor shows dramatic clinical trial results.

An anti-PD-1 monoclonal antibody drastically shrank tumors in patients with melanoma, kidney cancer, and advanced non-small cell lung cancer. (280)

#### 2012

### Breakthrough Therapy designation is established for the FDA.

This designation expedites the development and review of drugs that treat a serious or life-threatening disease or condition and provide substantial improvement over existing therapies.

#### 2012

The number of cancer survivors reaches an all-time high of 13.7 million.

#### 2012

# Vismodegib (Erivedge) is the first drug approved for basal cell carcinoma, the most common type of skin cancer.

Vismodegib inhibits the Hedgehog pathway. Of patients with metastatic disease who received vismodegib, 30% experienced a partial response; of those with locally advanced disease, 43% experienced a complete or partial response. (281)

#### 2012

# Whole-genome sequencing explains exceptional response to therapy in a single patient.

Massively parallel sequencing (MPS) was used to provide biologic insights and identify the molecular pathology of prostate tumors. Deep RNA and shallow DNA sequencing was performed in primary tumors and matched metastases in six patients. The results provided a foundation for developing MPS-based molecular pathology. (282)



# Functional consequences of intratumoral heterogeneity are described, suggesting the limitations of single tumor-biopsy samples.

Multiple, spatially separated tissue samples were obtained from primary renal carcinomas and associated metastatic sites. Exome sequencing, chromosome aberration analysis, and ploidy profiling were performed. Gene expression, IHC, and mutation functional analysis further characterized the tissue samples. Roughly 63-69% of all somatic mutations were not detectable across every regional sample from the same tumor. Gene expression signatures varied in different regions of the tumor. This heterogeneity across the same tumor presents challenges when using a single tumor biopsy and provides further evidence of the Darwinian selection of cell populations within a tumor that can lead to therapeutic resistance. (283)

#### 2012

AACR-Pancreatic Cancer Action Network Think Tank, "The 2020 Goal for Pancreatic Cancer: Driving the Agenda Forward," is held.

#### 2012

AACR Cancer Epigenome Think Tank is held.

#### 2013

#### The term "financial toxicity" is coined.

Financial toxicity is recognized as a potential adverse event in cancer treatment. Out-of-pocket costs related to cancer treatment can impede delivery of high-quality care and diminish quality of life. Both objective financial burden and subjective financial distress are components of financial toxicity. (284,285)

### 2013

# CAR T-cell therapy achieves complete responses in acute lymphoblastic leukemia.

Two separate studies, both with T cells engineered to express chimeric antigen receptor targeting CD19 on leukemic B cells, saw dramatic results in adults and children with relapsed and refractory B-ALL. (286,287)

#### 2013

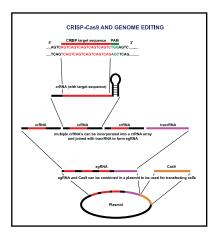
Radium Ra 223 dichloride (Xofigo), which can bind with minerals in the bone and deliver radiation directly to bone tumors, is approved by the FDA to treat metastatic, castration-resistant prostate cancer that has spread to bones.

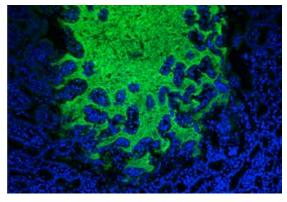
This is the first FDA-approved alpha-emitting radionuclide. Because radium Ra 223 dichloride delivers radiation directly to bone tumors, it limits the damage to the surrounding normal tissues. (288)

#### 2013

#### CRISPR-Cas9 is adapted for genome editing in eukaryotic cells.

This study engineered two different type II CRISPR/Cas systems to show that Cas9 nucleases, directed by short RNAs, can facilitate site-specific cleavage in genomic loci of human and murine cells. (289)





### 2013

### The microbiome helps to stimulate anticancer immune responses.

Resident gut bacteria have the potential to move from the intestines to lymphoid tissues such as the spleen and lymph nodes; once there, they stimulate T-cell responses that aid antitumor response. (290,291)



### T-DM1 is approved for late-stage HER2-positive breast cancer.

Ado-trastuzumab emtansine (TDM1; Kadcyla) was approved to treat patients who were previously treated with the anti-HER2 therapy trastuzumab and taxanes, a class of chemotherapy drugs commonly used for the treatment of breast cancer. TDM1 is an antibodydrug conjugate, in which the antibody trastuzumab is connected to the drug DM1 that interferes with cancer cell growth. TDM1 delivers the drug to the cancer site to shrink the tumor. (292)

#### 2013

The Fellows of the AACR Academy is established, and the inaugural class of Fellows is inducted.

#### 2013

The AACR partners with over 200 organizations and institutions to conduct the first Rally for Medical Research in support of increased funding for biomedical research, April 8, Washington, DC.

About 10,000 people attended the Rally, which was held outside the Washington, DC, convention center at the time of AACR Annual Meeting 2013.

### 2013

AACR publishes the first issue of the journal, *Cancer Immunology Research*.

#### 2013

The inaugural AACR-CRI Lloyd J. Old Award in Cancer Immunology is presented to James P. Allison.

#### 2013

# Daniel S. Chen and Ira Mellman publish their seminal paper, "Oncology meets immunology: the cancerimmunity cycle."

In the paper, Chen and Mellman described a series of seven steps by which the immune system recognizes and kills cancer cells. This iterative cycle provides the intellectual foundation for the development of cancer immunotherapeutics. (293)

#### 2013

AACR holds its first Special Conference focused on pediatric cancer, "Pediatric Cancer at the Crossroads: Translating Discovery into Improved Outcomes" (Cochairs: John M. Maris, Stella M. Davies, James R. Downing, Lee J. Helman, and Michael B. Kastan).

#### 2013

AACR launches Task Forces on Radiation Oncology and Surgical Oncology.

#### 2014

#### NCI National Clinical Trials Network (NCTN) is formed.

The NCTN was established to provide an integrated clinical trials program to take advantage of scientific advances in our knowledge of tumor biology and targeted therapies. These scientific advances created a need for cancer clinical trials with the capacity to screen large numbers of patients in order to identify those whose tumors contained distinct molecular targets.

#### 2014

Liquid biopsy allows for noninvasive screening for early detection of cancers.

Liquid biopsy is a screening of



patient blood, which is a less invasive means to detect circulating tumor DNA shed by cancer cells that can serve as a biomarker for cancer at earlier stages, when there is better potential for survival. Dying cancer cells shed their DNA into the bloodstream even at very early

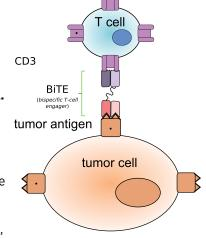


stages; routine screening has the potential to detect cancer earlier, before the cancer has advanced to late stages when treatment is less effective. A liquid biopsy can also monitor a patient's response to treatment and begin to help researchers understand why certain cancers become resistant to treatment. (294)

#### 2014

Blinatumomab (Blincyto) is the first bispecific T-cell engager (BiTE) approved by the FDA.

Blinatumomab (Blincyto) engages the body's T cells against Philadelphia chromosome-negative precursor B-cell acute lymphoblastic leukemia (B-cell ALL),



an uncommon form of ALL. In earlier clinical studies, 32% of participants showed complete remission for approximately 6.7 months. (295)

#### 2014

### The NCI launches the Exceptional Responders Initiative.

The goal of this study is to understand the exceptional treatment responses of those cancer patients who respond to treatments that are not effective for most other patients.

#### 2014

# FDA approves first immunotherapy targeting the checkpoint protein PD-1.

Pembrolizumab (Keytruda) became the first PD-1-targeting immune checkpoint inhibitor approved by FDA. The accelerated approval was for using pembrolizumab to treat certain patients with melanoma. (296)



#### 2014

The FDA approves olaparib (Lynparza) for advanced ovarian cancer along with a laboratory-developed test (LDT) companion diagnostic to identify appropriate patients through the detection of the presence of mutations in BRCA genes in blood samples.

Olaparib is the first FDA-approved therapeutic that inhibits PARP and was approved with the genetic test, BRACAnalysis CDx, a companion diagnostic. BRACAnalysis CDx detects mutations in BRCA1 and BRCA2 genes (gBRCAm) in blood samples from patients and can guide treatment decisions for the use of olaparib. (297)

#### 2014

#### Combination immunotherapy delivers dramatic results.

Combination nivolumab (anti-PD-1) and ipilimumab (Yervoy; anti-CTLA-4), both immune checkpoint inhibitors, in a phase 1b clinical trial saw 90% response rates in patients with advanced melanoma.

### 2014

AACR opens its first two international satellite offices in Shanghai, China, and Toronto, Ontario, Canada.

### 2014

AACR membership passes 35,000.



AACR holds two Think Tanks, "Future of Pediatric Cancer Research and Care," and "Charting the Future of Cancer Disparities Research" (the latter jointly with ACS, ASCO, and NCI).

#### 2014

FDA approves Gardasil 9 for the prevention of cervical, vulvar, vaginal, and anal cancers caused by HPV16, 18, 31, 33, 45, 52, and 58.

FDA's decision was based on a clinical trial that showed Gardasil 9 was effective at preventing precancerous abnormalities that precede invasive cervical, vulvar, and vaginal cancers caused by HPV31, 33, 45, 52, and 58. (298)

#### 2014

## First bispecific T-cell engager immunotherapy is approved by FDA.

Blinatumomab (Blincyto) is a bispecific CD19-directed CD3 T-cell engager. It works by connecting CD19-expressing leukemia cells and T cells, thereby facilitating tumor-cell killing by T cells. Blinatumomab was approved by FDA for treating B-cell acute lymphoblastic leukemia. (295)

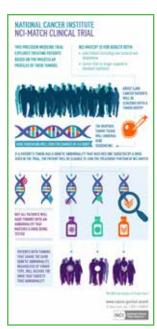
### 2015

Joint policy statement calling for the regulation of Electronic Nicotine Delivery Systems (ENDS) is released by AACR and ASCO. (299)

#### 2015

NCI-Molecular Analysis for Therapy Choice (NCI-MATCH) Trials open for enrollment.

This phase II precision medicine trial explores treating patients based on the molecular profiles of their tumors regardless of cancer type.



#### 2015

First oncolytic virus therapy, talimogene laherparepvec (T-VEC, trade name Imlygic), is approved by FDA for treating certain patients with melanoma.

T-VEC is a herpes simplex virus type 1 that has been genetically modified so that it is less able to cause disease, is more selective for killing cancer cells, and is more likely to promote an anticancer immune response. FDA approved T-VEC for the treatment of melanoma lesions in the skin and lymph nodes that cannot be removed completely by surgery. (300)

#### 2015

Daratumumab (Darzalex) is the first monoclonal antibody approved for the treatment of multiple myeloma.

In clinical studies, 29-36% of patients experienced a complete or partial reduction in their tumor burden. (301)

#### 2015

#### The Precision Medicine Initiative is announced.

The Precision Medicine Initiative leverages advances in genomics, methods for managing and analyzing large data sets, and health information technology to accelerate biomedical discoveries and bring precision medicine to many aspects of health care, including cancer.

### 2015

## Mutation signatures of in vitro carcinogen exposure are extracted from mammalian genome.

Mutational processes leave characteristic marks on the genome, creating a record of the mutagenic processes that occur throughout the life of an organism. Earlier research linked exposure to environmental carcinogens to mutations in a specific gene, such as p53. With the advent of massively parallel next-generation sequencing (NGS) technology, these signatures can now be extracted from the sequences of whole genomes or all protein-coding exons, allowing greater precision in characterizing the mutational signature than can be obtained from analysis of a single gene. This opens up the possibility of identifying mutational signatures in



the genome associated with exposures that contribute to the burden of human cancer. A portion of this work was published in the AACR journal *Cancer Research*. (302,303)

#### 2015

## The FDA approves osimertinib (Tagrisso) to treat EGFR T790M mutation-positive non-small cell lung cancer.

The FDA granted accelerated approval for osimertinib (Tagrisso) to treat patients whose tumors have a specific EGFR mutation (T790M) and whose disease has gotten worse after treatment with other EGFR-blocking therapy. (304)

#### 2015

The percentage of adults in the U.S. who smoke declines from 21% in 2005 to 15% in 2015. (305)

#### 2015

### First cyclin-dependent kinase inhibitor is approved for cancer treatment.

Palbociclib (Ibrance) is the first cyclin-dependent kinase 4/6 inhibitor approved by the FDA. Palbociclib was approved for postmenopausal women with estrogen receptor (ER)-positive, human epidermal growth factor receptor 2 (HER2)-negative metastatic breast cancer. Adding palbociclib to letrozole doubled the median progression-free survival from 10 to 20 months. (306)

#### 2015

AACR announces the launch of AACR Project GENIE (Genomics Evidence Neoplasia Information Exchange), an international data-sharing project that aggregates and links clinical-grade cancer genomic data with clinical outcomes from tens of thousands of cancer patients.

#### 2015

Vice President Joe Biden announces that he will forgo a run for the U.S. presidency to dedicate his energy to "a moonshot in this country to cure cancer...an absolute national commitment to end cancer as we know it today."

In a statement, AACR CEO Margaret Foti, PhD, MD (hc) notes that "the vice president is absolutely correct: We are at a turning point in cancer research, ... [but] future progress for cancer patients will require more research and more funding for the federal agencies that are vital for fueling progress against cancer, in particular, the NIH, NCI, and FDA."

#### 2015

AACR Radiation Science and Medicine Working Group is formed.

#### 2015

AACR Radiation Oncology Think Tank, "Optimizing Cancer Care through Advancements in Radiation Science and Medicine," is held.

#### 2016

On January 8, a group of 15 AACR leaders, led by AACR President José Baselga, meets with Vice President Biden's senior staff to discuss the state of cancer research and the Vice President's commitment to a national initiative to eliminate cancer. Four days later, during the State of the Union Address, President Obama announces the launch of a "new national effort" to eliminate cancer to be led by the vice president.

#### 2016

AACR Cancer Prevention Summit, "Shaping the Future of Cancer Prevention: A Roadmap for Integrative Cancer Science and Public Health," is held.



Vice President Biden addresses attendees of AACR Annual Meeting 2016, thanking the assembled researchers for devoting their lives to cancer research and encouraging them to share their ideas to accelerate progress against cancer.

#### 2016

AACR celebrates its publishing centennial, commemorating the 100th anniversary of the publication of its first journal, *The Journal of Cancer Research*, and the 75th anniversary of the publication of its oldest continuously published journal, *Cancer Research*.

#### 2016

NCI-Match Trials interim analysis is released at AACR Annual Meeting.

#### 2016

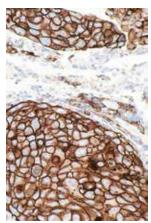
The composition of the metastatic tumor microenvironment is revealed at the single-cell level.

Single-cell analysis of metastatic melanoma samples characterized the complex tumor ecosystem, revealing distinct microenvironmental patterns, cell states, and cell-cell interactions. (307)

#### **2016**

# FDA approves first immunotherapy targeting the protein PD-L1.

Atezolizumab (Tecentriq) became the first PD-L1-targeting immune checkpoint inhibitor approved by FDA. The accelerated approval was for treatment of certain patients with locally advanced or metastatic bladder cancer. (308)



#### 2016

#### The FDA approves the first liquid biopsy test.

The FDA approved a liquid biopsy test, a companion diagnostic test called cobas EGFR Mutation Test v2. The test uses plasma samples to identify patients with metastatic non-small cell lung cancer (NSCLC) eligible for treatment with the EGFR-targeted therapeutic erlotinib (Tarceva). The need for this noninvasive test is particularly important in cases in which a tumor biopsy is not possible. (309)

#### 2016

Report on E-Cigarette Use Among Youth and Young Adults is released by the U.S. Surgeon General.

#### 2016

### The first drug to target the Bcl-2 protein is approved.

Venclexta (venetoclax), also known as ABT-199, is the first FDA-approved drug that targets the Bcl-2



protein and interferes with the ability of cancer cells to evade apoptosis. Venclexta was approved for the treatment of patients with chronic lymphocytic leukemia and a 17p deletion. Phase II trials demonstrated an overall response rate of 80%. (310)

#### 2016

AACR Think Tank on Genomics in Clinical Medicine is held.

#### **2016**

#### The NCI's Genomic Data Commons is launched.

The Genomic Data Commons is a data-sharing platform that provides the cancer research community with a unified data repository supporting cancer genomic studies. NCI-generated data from some of the largest and most comprehensive cancer genomic datasets as well as datasets from organizations are harmonized, allowing data from various sources to be compared directly.



AACR holds two Workshops, "Childhood Cancer Predisposition, Optimizing Pediatric Surveillance and Care through Precision Genetics," and "Liquid Biopsies in Oncology Drug and Device Development" (the latter jointly with FDA).

#### 2016

Cancer Moonshot
Blue Ribbon Panel
report is released and
details 10 research
recommendations for
achieving the goals of
the Cancer Moonshot to
make a decade's worth of
progress in five years.



#### 2016

21st Century Cures
Act is passed,
including \$18 billion
in supplemental
funding over seven
years to fund Cancer
Moonshot projects
and initiatives.



#### 2017

The FDA launches the Oncology Center of Excellence, making oncology the first disease area to have a coordinated review of drugs, biologics, and devices across the agency's three medical product centers.

#### 2017

AACR announces the first public release of data aggregated through its Project GENIE initiative, consisting of nearly 19,000 de-identified genomic records and limited clinical data.

By aggregating the historical and ongoing clinical sequencing efforts from leading international institutions, AACR Project GENIE has formed a realworld registry of cancer data that will continue to grow with time. These data are already being used to answer important clinical questions, and will be a community resource that will undoubtedly catalyze numerous new research projects.

#### 2017

NCTN/NCORP Data Archive, a new centralized repository of patient-level data from phase III clinical trials, is launched by the NCI.

#### 2017

The AACR International Conference on New Frontiers in Cancer Research is held in Cape Town, South Africa—the first AACR meeting on the African continent.

#### 2017

A deep convolutional neural network is developed that can classify skin cancer from images.

This study reported the development of a deep convolutional neural network that can classify digital images of skin lesions at least as accurately as can board-certified dermatologists. Al-based approaches have the potential to improve the timing and accuracy of cancer diagnosis, leading to better patient outcomes. (311)

#### 2017

iRECIST is developed as a modified guideline for use in cancer immunotherapy trials.

The mechanism of action of immunotherapies can lead to distinct patterns of response, limiting the accuracy of traditional response criteria such as Response Evaluation Criteria in Solid Tumors (RECIST). The RECIST Working Group developed a consensus guideline for the use of a modified RECIST, termed iRECIST, to ensure consistent design and data collection in clinical trials evaluating immune-based therapeutics. (312)

#### 2017

FDA approves first molecularly targeted therapeutic for treating acute myleoid leukemia.



Midostaurin (Rydat) targets FLT3, which is mutated in about 25% of acute myeloid leukemia (AML) cases. FDA approved this therapeutic for treating FLT3 mutation-positive AML after it was shown to improve survival compared with standard of care. (313)

#### 2017

Inaugural AACR-Waun Ki Hong Award for Outstanding Achievement in Translational and Clinical Cancer Research is presented to Roger S. Lo.

#### 2017

FDA grants first approval of an anticancer therapy for treating cancer at any site, as long as the cancer is found to have certain molecular alterations.

Prior to this approval, all anticancer treatments were approved for a particular type of cancer. In this milestone case, FDA approved the immunotherapeutic pembrolizumab (Keytruda) for treating certain adults and children with any type of solid tumor characterized by the presence of specific biomarkers, called microsatellite instability-high and DNA mismatch repair deficiency. (314)

#### 2017

Comprehensive guidelines developed for screening in pediatric patients with cancer predisposition

These consensus screening recommendations impacted the global triaging, tracking, and treatment of children genetically predisposed to cancer. (315)



### 2017

AACR International Conference on Translational Cancer Medicine is held in Sáo Paulo, Brazil—the first AACR meeting on the South American continent.

#### 2017

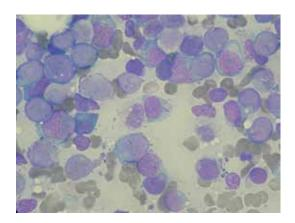
#### NCI-COG Pediatric MATCH opens for enrollment.

NCI and the Children's Oncology Group (COG) opened enrollment to Pediatric MATCH (Molecular Analysis for Therapy Choice), a precision medicine cancer treatment trial designed to extend molecular analysis and targeted treatment of cancer to pediatric patients. Pediatric MATCH seeks to determine if treating tumors with molecularly targeted drugs based on the tumor's genetic characteristics rather than the type of cancer or cancer site will be effective. (316)

#### 2017

## FDA approves first inhibitor of nuclear export, selinexor (Xpovio).

Selinexor targets a protein called XPO1, which is found at elevated levels in multiple myeloma cells. The accelerated approval of selinexor was granted based on results from a phase II clinical trial that showed that 25% of heavily pretreated patients responded to treatment with the new molecularly targeted therapeutic. (317)

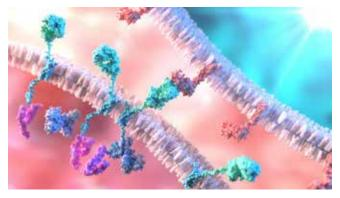


### 2017

# First inhibitor of isocitrate dehydrogenase (IDH) 1 and 2 is approved for cancer treatment.

Enasidenib (Idhifa) was the first IDH1 and IDH2 inhibitor approved by FDA. Enasidenib was approved for treating patients with relapsed or refractory acute myeloid leukemia with an IDH2 mutation after it was shown that 19% of patients treated with the molecularly targeted therapeutic in a phase I/II clinical trial had complete remission. (318)





# First chimeric antigen receptor (CAR) T-cell therapy is approved by FDA.

Tisagenlecleucel (Kymriah) became the first CAR T-cell therapy approved by FDA. The approval was for using tisagenlecleucel to treat children and young adults up to the age of 25 with B-cell acute lymphoblastic leukemia (ALL) that had not responded to standard treatments or had relapsed at least twice. (319)

#### 2017

FDA grants first authorization of a next-generation, sequencing-based multigene panel companion diagnostic test (MSK-IMPACT).

MSK-IMPACT (Integrated Mutation Profiling of Actionable Cancer Targets) uses next-generation sequencing to look for mutations in 468 genes and other critical genetic aberrations. By using the test to profile a patient's cancer, health care providers can gain information that may help inform them as to how best to treat patients. (320)

**2018** 

The microbiome is linked to the response to immune checkpoint blockade therapy.



Three studies

investigated the relationship between the microbiome and therapeutic response in cancer patients treated with anti-PD-1 immune checkpoint blockade therapy.

The composition of the commensal microbiome in the intestines correlated with patient response to PD-1 blockade. Antibiotic treatment suppressed the efficacy of anti-PD-1 therapy while fecal microbiota transplantation from responding patients improved responses in mouse models. (321-323)

#### 2018

## First artificial intelligence-based software is cleared by FDA to analyze medical scans.

The Arterys Oncology AI suite uses artificial intelligence to help radiologists interpret lung computerized tomography (CT) scans and liver CT and magnetic resonance imaging (MRI) scans. This software allows radiologists to efficiently confirm, evaluate, quantify, and report on the absence or presence of tumors in the lungs and liver. (324)

#### 2018

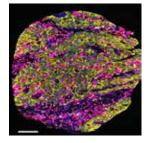
AACR Pediatric Cancer Working Group launches efforts to serve as a bridge between the NCI's Pediatric Preclinical Testing Consortium and the Pediatric Preclinical Proof-of-Concept Program of the Innovative Therapies for Children with Cancer Consortium to improve both platforms' efforts to standardize and harmonize.

#### 2018

AACR Pediatric Cancer Working Group spearheads the formation of a working partnership with the ACCELERATE Innovation for Children and Adolescents with Cancer platform to improve pediatric cancer drug development efforts worldwide.

### 2018

An assay monitoring immune parameters provides information for managing certain patients with colon cancer.



Analysis of immune infiltration of stage I-III colon cancers using the

Immunoscore assay was shown to reliably estimate risk of disease recurrence in an international study in which 14 centers in 13 countries participated. (325)



AACR partners with the organizers of the International Conference on Malignant Lymphoma (ICML) to bring a version of that meeting to the United States. In June, the Inaugural AACR International Meeting on "Advances in Malignant Lymphoma" is held in Boston.

#### 2018

FDA grants first authorization of a next-generation, sequencing-based test to determine whether patients with acute lymphoblastic leukemia or multiple myeloma have very low levels of cancer cells remaining after treatment.

The ClonoSEQ assay is a test that includes the use of next-generation sequencing to look for the presence of minimal residual disease (MRD) in the bone marrow of patients with acute lymphoblastic leukemia or multiple myeloma. By using the test to establish whether a patient has MRD, a health care provider can gain information on how well a patient has responded to treatment and how long remission may last. (326)

#### 2018

FDA approves the first molecularly targeted therapeutic for treating any cancer type with a specific genetic alteration.

The molecularly targeted therapeutic larotrectinib (Vitrakvi) is approved for treating certain children and adults who have any type of solid tumor that tests positive for a genetic aberration called an NTRK gene fusion, making it both tssue- and age-agnostic. (327)

#### 2018

The Childhood Cancer Survivorship, Treatment, Access, and Research (STAR) Act is enacted.

The STAR Act expands opportunities for childhood cancer research by authorizing the NCI to support the collection of biospecimens and relevant information from children, adolescents, and young adults with cancer, as well as utilizing cancer registries to improve tracking of childhood cancer incidence.

#### 2018

AACR launches the Hematologic Malignancies Task Force and the Pathology in Cancer Research Task Force.

#### 2018

"AACR White Paper: Shaping the Future of Cancer Prevention—A Roadmap for Advancing Science and Public Health" is published in *Cancer Prevention Research*. (328)





#### 2018

The Fellows of the AACR Academy establishes a formal governance structure; Judy E. Garber is elected as its first president.

#### 2018

The AACR eliminates annual dues for early-career Associate members who are graduate students, medical students and residents, and postdoctoral and clinical fellows who are enrolled in educational or training programs that could lead to careers in cancer research.





### 2019

AACR Project GENIE enters into a major research collaboration with a coalition of nine biopharmaceutical companies, known as the Biopharma Collaborative (BPC), later expanded to 10, that will accelerate the rate of clinical data collection and advance precision oncology to benefit cancer patients.



### Congress passes legislation known as Tobacco 21, which raises the minimum age for tobacco use to 21.

In December 2019, the U.S. president signed legislation amending the Federal Food, Drug, and Cosmetic Act. The legislation raised the federal minimum age for sale of tobacco products, including e-cigarettes, from 18 to 21. (329)

#### 2019

The number of cancer survivors in the U.S. reaches 16.9 million. (330,331)

#### 2019

AACR membership passes 45,000.

#### 2019

AACR Women in Cancer Research (WICR), a membership group within AACR, celebrates 20 years.



The mission of WICR is

to recognize women's scientific achievements and foster their career development and advancement in cancer research.

### 2019

Project Renewal was launched in October 2018 by the FDA's Oncology Center for Excellence (OCE), with the goal of updating labeling information for long-standing, off-patent oncology drugs



by evaluating accumulated scientific evidence from published research literature.

To facilitate this opportunity, the FDA engaged Deloitte, which has partnered with the AACR to seek strategic scientific advice and perspective, enhance the scientific integrity of a repeatable process, and gain insights into the evidence evaluation process.

#### 2020

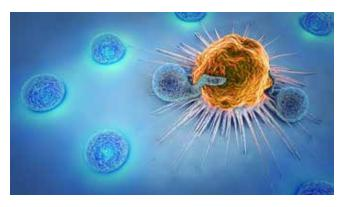
### AACR publishes its first issue of *Blood Cancer Discovery*, its ninth journal.

*Blood Cancer Discovery* provides a new platform for the dissemination of pace-setting advances generated by blood cancer researchers and physician-scientists.

#### 2020

# International pan-cancer analysis of whole genomes is published.

Analysis of the whole genome of more than 2,600 tumors from 38 different types of cancer by an international team of researchers provided the most comprehensive insight to date into the causal changes that drive cancer phenotypes. (332)



#### 2020

### CRISPR-Cas9-modified T cells are used to treat three patients with advanced cancer.

After modifying T cells isolated from three patients with advanced cancer using CRISPR-Cas9, researchers reinfused the cells into the patients, finding that they were well tolerated and survived in the patients for several months. (333)

#### 2020

## AACR Minorities in Cancer Research (MICR), a membership group within AACR, celebrates 20 years.

The mission of the MICR is to eradicate cancer disparities, increase the representation of underrepresented minorities in cancer research, and advance the careers of racially and ethnically diverse cancer researchers.



### AACR celebrates 35 years of the AACR Minority Scholar in Cancer Research Award program.

This program exposes early-career underrepresented minority scientists to groundbreaking cancer science and medicine and provides mentoring, networking, and other professional development opportunities.



#### 2020

AACR holds its first-ever Virtual Annual Meeting, April 27-28 and June 22-24, in response to the global COVID-19 pandemic.

More than 74,000 registrants from 127 countries participated in the meeting.

### 2020

AACR establishes the AACR COVID-19 and Cancer Task Force to evaluate the impact of the pandemic on cancer research and patient care.

### 2020

FDA approves selpercatinib (Retevmo) to treat lung and thyroid cancers driven by RET gene mutations or fusions.

Selpercatinib was granted accelerated approval by FDA for treating RET-fusion positive NSCLC and thyroid cancer, as well as RET-mutant medullary thyroid cancer. (334)

#### 2020

### FDA approves capmatinib (Tabrecta) to treat MET mutation-positive NSCLC.

Capmatinib was granted accelerated approval by FDA for treating NSCLC that tests positive for an MET mutation that results in exon 14 skipping using a specific FDA-approved test. Such mutations occur in up to 4% of NSCLC cases. (335)

#### 2020

Inaugural AACR-St. Baldrick's Foundation Award for Outstanding Achievement in Pediatric Cancer Research Grant is presented to James R. Downing. The corresponding Inaugural AACR-St. Baldrick's Foundation Pediatric Cancer Research Fellowship is presented to Jarno Drost.

This award program represents a novel approach to driving impactful research and fostering career advancement for the next generation of pediatric cancer researchers by linking an AACR scientific achievement award to a research grant opportunity for an early-career investigator.

#### 2020

AACR releases a statement against racial discrimination and inequality and launches the Racial Inequities in Cancer Research Task Force.

#### 2020

Inaugural AACR Award for Outstanding Achievement in Basic Cancer Research is presented to Cigall Kadoch.

#### 2020

Research to Accelerate Cures and Equity (RACE) for Children Act goes into effect.

The RACE for Children Act aims to increase testing of cancer agents in children for treatment used in adults where there is a shared molecular target.



AACR holds its first conference on "COVID-19 and Cancer," with NIAID director Anthony S. Fauci as the keynote speaker.

#### 2020

### AACR releases Inaugural AACR Cancer Health Disparities Progress Report.

The overarching goal of this historic report is to increase public understanding of cancer health disparities and to underscore the vital importance of cancer health disparities research to saving lives.

#### 2020

# FDA approves liquid biopsy NGS companion diagnostic test for multiple cancers and biomarkers.

FoundationOne Liquid CDx test was approved as a companion diagnostic device for multiple additional biomarkers detected in cell-free DNA isolated from plasma specimens. (336)

#### 2020

### AACR launches its collaboration with FDA on Project Livin' Label.

Project Livin' Label was a new educational initiative designed to foster broad understanding of specific oncology product labels and to increase awareness of recent FDA approvals of oncology drugs among physicians, cancer patients and survivors, industry representatives, and other health care professionals.

#### 2020

# Incidence of cervical cancer is shown to be substantially reduced by HPV vaccination.

In a large study of Swedish women who received HPV vaccination between 2006 and 2017, the incidence of cervical cancer was substantially reduced, with the greatest risk reduction observed in women vaccinated prior to age 17. (337)

#### 2020

### FDA-AACR establishes Oncology Educational Fellowship.

An FDA-AACR Oncology Educational Fellowship began in 2020 to allow early-stage researchers the opportunity to participate in educational sessions with FDA staff on numerous topics, such as investigational new drugs (INDs), expedited approval pathways, dosing requirements, and clinical trial designs.

#### 2021

Data are published reporting that the largest recorded single-year drop (2.4%) in the age-adjusted overall U.S. cancer death rate occurred between 2017 and 2018. (338)

#### 2021

AACR launches Task Forces on Precision Combination Therapy; Exploratory IND/Phase O Clinical Trials; and Aging, Stress, and Cancer.

#### 2021

AACR hosts its first Special Conference dedicated exclusively to radiation science and medicine.

### 2021

### FDA approves first BMCA-targeted CAR T-cell therapy for multiple myeloma.

Idecabtagene vicleucel (Abecma), which targets a protein present at high levels in multiple myeloma cells—BCMA—was approved by FDA after it was shown to shrink tumors partially or completely in 72% of patients treated. (339)

### 2021

Cancer Discovery marks its 10th anniversary with publication of a special issue and the launch of the Cancer Discovery Symposium. (340)



Inaugural AACR Daniel D. Von Hoff Award for Outstanding Contributions to Education and Training in Cancer Research is presented to Daniel D. Von Hoff.

#### 2021

Inaugural Lustgarten Foundation-AACR Career Development Award for Pancreatic Cancer Research, in Honor of Ruth Bader Ginsburg, is presented to Dannielle Engle.

#### 2021

Inaugural Lustgarten Foundation-AACR Career Development Award for Pancreatic Cancer Research, in Honor of John Robert Lewis, is presented to Avery D. Posey.

#### 2021

#### First KRAS inhibitor is approved by FDA.

Sotorasib (Lumakras) is the first inhibitor of KRAS, which had long been thought to be undruggable. Sotorasib was granted accelerated FDA approval for treating adults who have locally advanced or metastatic non-small cell lung cancer (NSCLC) that harbors a KRAS G12C mutation. The approval was based on results of a phase II clinical trial that showed that treatment with sotorasib shrank tumors in more than 37% of NSCLC patients who had responded poorly to previous treatment with either chemotherapy or immunotherapy. (341)

#### 2021

# AACR's Oncology Development Fund issues its first Request for Proposals.

This Fund was created with the overarching goal of accelerating breakthrough innovations in cancer prevention, interception, treatment, or cures by investing in oncology-focused investment funds. Investments should have the potential to be superior to standard-of-care treatment at the time of market introduction and should lead to benefits for patients.

#### 2021

AACR forms the Cancer Evolution Working Group and the Cancer Prevention Working Group.

#### 2021

### FDA approves first hypoxia-inducible factor- $2\alpha$ inhibitor for treatment of cancer.

Belzutifan (Welireg) is the first inhibitor of hypoxia-inducible factor- $2\alpha$  to be approved by FDA. It is approved for treating adults who have von Hippel-Lindau disease-associated renal cell carcinomas, central nervous system hemangioblastomas, or pancreatic neuroendocrine tumors that do not require immediate surgery. (342)

#### 2021

AACR launches its first open access journal, Cancer Research Communications.

#### 2021

Inaugural AACR Career Development Award to Further Diversity, Equity, and Inclusion in Cancer Research and Inaugural AACR Career Development Award to Further Diversity, Equity, and Inclusion in Clinical Cancer Research are launched.

#### 2021

AACR presents the first Bristol Myers Squibb Foundation (BMSF)-American Association for Cancer Research (AACR) Design and Implementation of Clinical Trials Workshop.

The workshop, part of a broader BMSF initiative in collaboration with National Medical Fellowships and AACR to increase diversity in clinical trials, introduced principles of clinical trial design/implementation, community engagement, and the challenges involved with clinical research in oncology, hematology, autoimmune disease, and cardiovascular disease.



AACR leads cancer community efforts to prioritize patients with cancer and their household members for COVID-19 vaccinations.

#### 2021

President Biden calls for the establishment of an Advanced Research Projects Agency for Health (ARPA-H) to fund high-risk, high-reward initiatives to deliver biomedical breakthroughs for several diseases including cancer.

#### 2021

50th anniversary of the National Cancer Act is commemorated.

#### 2022

Data are published reporting a 32% decline in the overall U.S. cancer death rate between 1991 and 2019, driven largely by reductions in deaths from lung cancer and melanoma, a result of improved treatments and national prevention efforts. (343-345)

#### 2022

First T-cell receptor-based anticancer therapeutic is approved by FDA for treating metastatic uveal melanoma.

Tebentafusp-tebn (Kimmtrak) is a bispecific fusion protein comprised of a soluble T-cell receptor fused to an anti-CD3 immune-activating component. Tebentafusp-tebn is not only the first FDA-approved T-cell receptor-based therapeutic, but is also the first FDA-approved therapeutic for the treatment of unresectable or metastatic uveal melanoma. (346)

#### 2022

AACR establishes Trust in Science Task Force.

#### 2022

AACR membership passes 50,000.

#### 2022

AACR celebrates 25 years of the AACR Undergraduate Scholar in Cancer Research Award program.

This program was established to inspire young science students to enter the field of cancer research and provides a unique educational opportunity in support of the development of their careers in science.

#### 2022

The AACR COVID-19 and Cancer Task Force releases AACR Report on the Impact of COVID-19 on Cancer Research and Patient Care.

The report provided a comprehensive view of the burden of COVID-19 among patients with cancer, the challenges presented by the pandemic in cancer research and patient care, and the changes implemented during the pandemic that have unexpectedly improved research practices and access to care.

#### 2022

President Biden reignites the Cancer Moonshot initiative to end cancer as we know it. The initiative set two ambitious goals: to reduce the death rate from cancer by at least 50% over the next 25 years and to improve the experience of people and their families living with and surviving cancer.

### 2022

AACR holds its first Special Conference on "Evolutionary Dynamics in Carcinogenesis and Response to Therapy" (Cochairs: Christina Curtis, James DeGregori, Marco Gerlinger, Robert Gillies, and Andriy Marusyk).

### 2022

Inaugural AACR Award for Outstanding Achievement in Blood Cancer Research is presented to John E. Dick.



Inaugural AACR James S. Ewing-Thelma B. Dunn Award for Outstanding Achievement in Pathology in Cancer Research is presented to Elaine S. Jaffe.

#### 2022

Inaugural Victoria's Secret Global Fund for Women's Cancers Meritorious Awards, in Partnership with Pelotonia and AACR, is presented to Joan S. Brugge, Susan M. Domchek, Karen H. Lu, Lisa A. Newman, and Martine J. Piccart.

#### 2022

AACR celebrates the 115th anniversary of its inception.



#### References

- Dubreuilh W. Epitheliomatose d'origine solaire. Ann Dermatol Syphiligr 1907;8:387-416.
- Findlay GM. Ultra-violet light and skin cancer. Lancet 1928:1070-73.
- Roffo AH. Krebs und Sarkom durch Ultraviolett- und Sonnenstrahlen. Z Krebsforsch 1935;41:448-67.
- Ellermann V, Bang O. Experimentelle Leukamie bei Huhnern. Vorlaufige Mitteilung Centralbl f Bakteriol 1908;Theil 1, Orig. XLVI:4-5.
- Rous P. A transmissible avian neoplasm. (Sarcoma of the common fowl.). J Exp Med 1910;12(5):696-705 doi 10.1084/ jem.12.5.696.
- Carrel A, Burrows MT. Culitvation of sarcoma outside of the body: A second note. Journal of the American Medical Association 1910;55(18):1554- doi 10.1001/ jama.1910.04330180042017.
- Boveri T. Zur Frage der Entstehung maligner Tumoren. Jena, Gustav Fisher; 1914.
- Yamagiwa K, Ichikawa K. [Repeated painting of coal tar onto rabbits' ears causes carcinomas.]. J Imperial Univ Tokyo 1915;15(2):295-344.
- Yamagiwa K, Ichikawa K. Experimental study of the pathogenesis of carcinoma. CA Cancer J Clin 1977;27(3):174-81 doi 10.3322/canjclin.27.3.174.
- Lathrop AE, Loeb L. Further investigations on the origin of tumors in mice. III. On the part played by internal secretion in the spontaneous development of tumors. J Cancer Res 1916;1(1):1-19.
- Murray WS. Ovarian secretion and tumor incidence. The Journal of Cancer Research 1928;12(1):18-25.
- Warburg O, Posener K, Negelein E. [VII.The metabolism of the cancer cell]. Biochemische Ztschr 1924;152:319-44.
- Weinhouse S. On respiratory impairment in cancer cells. Science 1956;124(3215):267-9 doi 10.1126/ science.124.3215.267.
- Mutationstheorie der geschwulst-entstehung. By Dr. Med. K. H. Bauer, A.O., Professor of Surgery in the University of Göttingen. Demy 8vo. Pp. 72, illustrated. 1928. Berlin: Julius Springer. M. 3.90. British Journal of Surgery 2005;16(62):348- doi 10.1002/bjs.1800166238.
- 15. Tyzzer EE. Tumor immunity. The Journal of Cancer Research **1916**;1(2):125-56 doi 10.1158/jcr.1916.125.
- Papanicolaou GN. New cancer diagnosis. CA: A Cancer Journal for Clinicians 1973;23(3):174-9 doi <a href="https://doi.org/10.3322/canjclin.23.3.174">https://doi.org/10.3322/canjclin.23.3.174</a>.
- Papanicolaou GN. A survey of the actualities and potentialities of exfoliative cytology in cancer diagnosis.
   Ann Intern Med 1949;31(4):661-74 doi 10.7326/0003-4819-31-4-661.
- Muller HJ. The production of mutations by X-rays. Proc Natl Acad Sci U S A 1928;14(9):714-26 doi 10.1073/pnas.14.9.714.
- Kennaway EL. Further experiments on cancer-producing substances. Biochem J 1930;24(2):497-504 doi 10.1042/ bj0240497.

- Lacassagne MA. [Appearance of mammary cancers in male mice subjected to folliculin injections.]. Comptes Rendus de l'Academie des Sciences 1932;195:630-2.
- Dunning WF, Curtis MR. The incidence of diethylstilbestrolinduced cancer in reciprocal F hybrids obtained from crosses between rats of inbred lines that are susceptible and resistant to the induction of mammary cancer by this agent. Cancer Res 1952;12(10):702-6.
- Knoll M, Ruska E. Das Elektronenmikroskop. Zeitschrift für Physik 1932;78(5):318-39 doi 10.1007/BF01342199.
- 23. Furth J, Kahn MC, Breedis C. The transmission of leukemia of mice with a single cell. American Journal of Cancer 1937:31:276-82.
- Mcclintock B. The fusion of broken ends of sister halfchromatids following chromatid breakage at meiotic anaphases. 1938.
- McClintock B. The Discovery and Characterization of Transposable Elements: The Collected Papers of Barbara McClintock. Garland Pub.; 1987.
- Muller H. The remaking of chromosomes. The Collect. Nat.,
   13. 1938.
- 27. Gorer PA. The genetic and antigenic basis of tumour transplantation. The Journal of Pathology and Bacteriology 1937;44(3):691-7 doi https://doi.org/10.1002/path.1700440313.
- 28. Gorer PA, Lyman S, Snell GD, Haldane JBS. Studies on the genetic and antigenic basis of tumour transplantation linkage between a histocompatibility gene and 'fused' in mice. Proceedings of the Royal Society B: Biological Sciences 1948;135(881):499-505 doi doi:10.1098/rspb.1948.0026.
- 29. Kidd JG, Rous P. The carcinogenic effect of a papilloma virus on the tarred skin of rabbits: II. Major factors determining the phenomenon: The manifold effects of tarring. J Exp Med 1938;68(4):529-62 doi 10.1084/jem.68.4.529.
- Berenblum I. The mechanism of carcinogenesis. A study of the significance of cocarcinogenic action and related phenomena. Cancer Res 1941;1:807.
- 31. Ide AG, Baker NH, Warren SL. Vascularization of the brown Pearce rabbit epithelioma transplant as seen in the transparent ear chamber. Am J Roentgenol **1939**;42:891-9.
- Tannenbaum A. The initiation and growth of tumors.
   Introduction. I. Effects of underfeeding. American Journal of Cancer 1940;38:335-50.
- Tannenbaum A, Silverstone H. The influence of the degree of caloric restriction on the formation of skin tumors and hepatomas in mice. Cancer Res 1949;9(12):724-7.
- 34. Huggins C, Hodges CV. Studies on prostatic cancer. I. The effect of castration, of estrogen and of androgen injection on serum phosphatases in metastatic carcinoma of the prostate. Cancer Research **1941**;1(4):293-7.
- Avery OT, Macleod CM, McCarty M. Studies on the chemical nature of the substance inducing transformation of pneumococcal types: Induction of transformation by a desoxyribonucleic acid fraction isolated from pneumococcus type III. J Exp Med 1944;79(2):137-58 doi 10.1084/jem.79.2.137.
- 36. Goodman LS, Wintrobe MM, et al. Nitrogen mustard



- therapy; use of methyl-bis (beta-chloroethyl) amine hydrochloride and tris (beta-chloroethyl) amine hydrochloride for Hodgkin's disease, lymphosarcoma, leukemia and certain allied and miscellaneous disorders. J Am Med Assoc **1946**;132:126-32 doi 10.1001/jama.1946.02870380008004.
- Farber S, Diamond LK. Temporary remissions in acute leukemia in children produced by folic acid antagonist, 4-aminopteroyl-glutamic acid. N Engl J Med
   1948;238(23):787-93 doi 10.1056/NEJM194806032382301.
- Hitchings GH, Elion GB, Falco EA, Russell PB, Sherwood MB, Vanderwerff H. Antagonists of nucleic acid derivatives i. The lactobacillus casei model. Journal of Biological Chemistry 1950:183:1-9.
- Heidelberger C, Chaudhuri NK, Danneberg P, Mooren D,
   Griesbach L, Duschinsky R, et al. Fluorinated pyrimidines,
   a new class of tumour-inhibitory compounds. Nature
   1957:179(4561):663-6 doi 10.1038/179663a0.
- Doll R, Hill AB. Smoking and carcinoma of the lung; preliminary report. Br Med J 1950;2(4682):739-48 doi 10.1136/bmj.2.4682.739.
- Doll R, Hill AB. The mortality of doctors in relation to their smoking habits; a preliminary report. Br Med J 1954;1(4877):1451-5 doi 10.1136/bmj.1.4877.1451.
- Doll R, Hill AB. Lung cancer and other causes of death in relation to smoking; a second report on the mortality of British doctors. Br Med J 1956;2(5001):1071-81 doi 10.1136/ bmi.2.5001.1071.
- 43. Eddy BE, Stewart SE, Berkeley W. Cytopathogenicity in tissue culture by a tumor virus from mice. Proc Soc Exp Biol Med **1958**;98(4):848-51 doi 10.3181/00379727-98-24205.
- 44. Johns HE, Bates LM, Epp ER, Cormack DV, Fedorux SO, Morrison A, et al. 1,000-curie cobalt 60 units for radiation therapy. Nature **1951**;168(4285):1035-6 doi 10.1038/1681035a0.
- 45. French LA, Wild JJ, Neal D. Detection of cerebral tumors by ultrasonic pulses; pilot studies on postmortem material. Cancer **1950**;3(4):705-8 doi 10.1002/1097-0142(1950)3:4<705::aid-cncr2820030414>3.0.co;2-l.
- Watson JD, Crick FH. Molecular structure of nucleic acids: A structure for deoxyribose nucleic acid. Nature 1953;171(4356):737-8 doi 10.1038/171737a0.
- 47. Scherer WF, Syverton JT, Gey GO. Studies on the propagation in vitro of poliomyelitis viruses. IV. Viral multiplication in a stable strain of human malignant epithelial cells (strain HeLa) derived from an epidermoid carcinoma of the cervix. J Exp Med 1953;97(5):695-710 doi 10.1084/jem.97.5.695.
- 48. Miller CW. Travelling-wave linear accelerator for x-ray therapy. Nature **1953**;171(4346):297-8 doi 10.1038/171297a0.
- 49. Puck TT, Marcus PI. A rapid method for viable cell titration and clone production with HeLa cells in tissue culture: The use of x-irradiated cells to supply conditioning factors. Proc Natl Acad Sci U S A **1955**;41(7):432-7 doi 10.1073/pnas.41.7.432.
- 50. Hertz R, Li MC, Spencer DB. Effect of methotrexate therapy upon choriocarcinoma and chorioadenoma. Proc Soc Exp Biol Med **1956**;93(2):361-6 doi 10.3181/00379727-93-22757.

- Vigier P, Golde A. Growth curve of Rous sarcoma virus on chick embryo cells in vitro. Virology **1959**;8(1):60-79 doi 10.1016/0042-6822(59)90020-0.
- 52. Elkind MM, Sutton H. X-ray damage and recovery in mammalian cells in culture. Nature **1959**;184:1293-5 doi 10.1038/1841293a0.
- 53. Armitage P, Court Brown WM, Doll R, Mewissen DJ. Dose-response relationship in radiation leukaemia. Nature **1959**;184(Suppl 21):1669-70 doi 10.1038/1841669a0.
- 54. Yalow RS, Berson SA. Assay of plasma insulin in human subjects by immunological methods. Nature **1959**;184 (Suppl 21):1648-9 doi 10.1038/1841648b0.
- 55. Nowell PC, Hungerford DA, Nowell PC. A minute chromosome in human chronic granulocytic leukemia. Science **1960**;132:1497.
- 56. Cohen S. Purification of a nerve-growth promoting protein from the mouse salivary gland and its neuro-cytotoxic antiserum. Proc Natl Acad Sci U S A **1960**;46(3):302-11 doi 10.1073/pnas.46.3.302.
- 57. Cameron AB, Thabet RJ. Sigmoidoscopy as part of routine cancer clinic examinations with correlated fecal chemistry and colon cytologic studies. Surgery **1960**;48:344-50.
- 58. Vogelaar I, van Ballegooijen M, Schrag D, Boer R, Winawer SJ, Habbema JD, et al. How much can current interventions reduce colorectal cancer mortality in the U.S.? Mortality projections for scenarios of risk-factor modification, screening, and treatment. Cancer 2006;107(7):1624-33 doi 10.1002/cncr.22115.
- 59. Nirenberg MW, Matthaei JH. The dependence of cell-free protein synthesis in E. coli upon naturally occurring or synthetic polyribonucleotides. Proc Natl Acad Sci U S A **1961**;47:1588-602 doi 10.1073/pnas.47.10.1588.
- 60. Cohen S. Isolation of a mouse submaxillary gland protein accelerating incisor eruption and eyelid opening in the newborn animal. J Biol Chem **1962**;237:1555-62.
- 61. Burkitt D. Determining the climatic limitations of a children's cancer common in Africa. Br Med J **1962**;2(5311):1019-23 doi 10.1136/bmj.2.5311.1019.
- 62. Oettgen HF, Burkitt D, Burchenal JH. Malignant lymphoma involving the jaw in African children: Treatment with Methotrexate. Cancer **1963**;16:616-23 doi 10.1002/1097-0142(196305)16:5<616::aid-cncr2820160512>3.0 co:2-
- 63. Ngu VA. The African lymphoma (Burkitt tumour): Survivals exceeding two years. Br J Cancer **1965**;19:101-7 doi 10.1038/bjc.1965.10.
- 64. Burchenal JH. Formal discussion: long-term survival in Burkitt's tumor and in acute leukemia. Cancer Res **1967**;27(12):2616-8.
- 65. Harvey JJ. An unidentified virus which causes the rapid production of tumors in mice. Nature **1964**;204(4963):1104-5 doi 10.1038/2041104b0.
- 66. Wattenberg LW. Chemoprophylaxis of chemical carcinogenesis. Med Bull Univ Minnesota **1965**;36(5):178-80.
- Wattenberg LW. Chemoprophylaxis of carcinogenesis: A review. Cancer Res 1966;26(7):1520-6.
- 68. Frei E, 3rd, DeVita VT, Moxley JH, 3rd, Carbone PP.



- Approaches to improving the chemotherapy of Hodgkin's disease. Cancer Res **1966**;26(6):1284-9.
- 69. Jensen EV, Desombre ER, Hurst DJ, Kawashima T, Jungblut PW. Estrogen-receptor interactions in target tissues. Arch Anat Microsc Morphol Exp **1967**;56(3):547-69.
- 70. Jensen EV, Suzuki T, Kawashima T, Stumpf WE, Jungblut PW, DeSombre ER. A two-step mechanism for the interaction of estradiol with rat uterus. Proc Natl Acad Sci U S A **1968**;59(2):632-8 doi 10.1073/pnas.59.2.632.
- Li FP, Fraumeni JF, Jr. Rhabdomyosarcoma in children: epidemiologic study and identification of a familial cancer syndrome. J Natl Cancer Inst 1969;43(6):1365-73.
- 72. Rygaard J, Povlsen CO. Heterotransplantation of a human malignant tumour to "Nude" mice. Acta Pathol Microbiol Scand **1969**;77(4):758-60 doi 10.1111/j.1699-0463.1969. tb04520.x.
- 73. Gall JG, Pardue ML. Formation and detection of RNA-DNA hybrid molecules in cytological preparations. Proc Natl Acad Sci U S A **1969**;63(2):378-83 doi 10.1073/pnas.63.2.378.
- Pardue ML, Gall JG. Molecular hybridization of radioactive DNA to the DNA of cytological preparations. Proc Natl Acad Sci U S A 1969;64(2):600-4 doi 10.1073/pnas.64.2.600.
- Langer PR, Waldrop AA, Ward DC. Enzymatic synthesis of biotin-labeled polynucleotides: Novel nucleic acid affinity probes. Proc Natl Acad Sci U S A 1981;78(11):6633-7 doi 10.1073/pnas.78.11.6633.
- 76. Van Prooijen-Knegt AC, Van der Ploeg M. Localization of specific DNA sequences in cell nuclei and human metaphase chromosomes by fluorescence microscopy. Cell Biol Int Rep 1982;6(7):653 doi 10.1016/0309-1651(82)90128-x.
- Pinkel D, Straume T, Gray JW. Cytogenetic analysis using quantitative, high-sensitivity, fluorescence hybridization.
   Proc Natl Acad Sci U S A 1986;83(9):2934-8 doi 10.1073/ pnas.83.9.2934.
- Speicher MR, Gwyn Ballard S, Ward DC. Karyotyping human chromosomes by combinatorial multi-fluor FISH. Nat Genet 1996;12(4):368-75 doi 10.1038/ng0496-368.
- 79. Biedler JL, Riehm H. Cellular resistance to actinomycin D in Chinese hamster cells in vitro: cross-resistance, radioautographic, and cytogenetic studies. Cancer Res 1970;30(4):1174-84.
- 80. Baltimore D, Huang AS, Stampfer M. Ribonucleic acid synthesis of vesicular stomatitis virus, II. An RNA polymerase in the virion. Proc Natl Acad Sci U S A **1970**;66(2):572-6 doi 10.1073/pnas.66.2.572.
- 81. Temin HM, Mizutani S. RNA-dependent DNA polymerase in virions of Rous sarcoma virus. Nature **1970**;226(5252):1211-3 doi 10.1038/2261211a0.
- 82. Rao PN, Johnson RT. Mammalian cell fusion: Studies on the regulation of DNA synthesis and mitosis. Nature **1970**;225(5228):159-64 doi 10.1038/225159a0.
- Hartwell LH, Culotti J, Reid B. Genetic control of the celldivision cycle in yeast. I. Detection of mutants. Proc Natl Acad Sci U S A 1970;66(2):352-9 doi 10.1073/pnas.66.2.352.
- Hartwell LH. Genetic control of the cell division cycle in yeast. II. Genes controlling DNA replication and its initiation. J Mol Biol 1971;59(1):183-94 doi 10.1016/0022-2836(71)90420-7.

- Beach D, Durkacz B, Nurse P. Functionally homologous cell cycle control genes in budding and fission yeast. Nature
   1982;300(5894):706-9 doi 10.1038/300706a0.
- 86. Lee MG, Nurse P. Complementation used to clone a human homologue of the fission yeast cell cycle control gene cdc2. Nature **1987**;327(6117):31-5 doi 10.1038/327031a0.
- 87. Weinert TA, Hartwell LH. The RAD9 gene controls the cell cycle response to DNA damage in Saccharomyces cerevisiae. Science **1988**;241(4863):317-22 doi 10.1126/science.3291120.
- 88. Caspersson T, Zech L, Johansson C. Analysis of human metaphase chromosome set by aid of DNA-binding fluorescent agents. Exp Cell Res **1970**;62(2):490-2 doi 10.1016/0014-4827(70)90586-0.
- 89. Caspersson T, Zech L, Johansson C. Quinacrine mustard-fluorescence of human chromosomes 4, 5 and X. Exp Cell Res **1970**;61(2):474-5 doi 10.1016/0014-4827(70)90478-7.
- 90. Smith HO, Wilcox KW. A restriction enzyme from Hemophilus influenzae. I. Purification and general properties. J Mol Biol **1970**;51(2):379-91 doi 10.1016/0022-2836(70)90149-x.
- 91. Knudson AG, Jr. Mutation and cancer: statistical study of retinoblastoma. Proc Natl Acad Sci U S A **1971**;68(4):820-3 doi 10.1073/pnas.68.4.820.
- 92. Cavenee WK, Dryja TP, Phillips RA, Benedict WF, Godbout R, Gallie BL, *et al.* Expression of recessive alleles by chromosomal mechanisms in retinoblastoma. Nature **1983**;305(5937):779-84 doi 10.1038/305779a0.
- 93. Cavenee WK, Hansen MF, Nordenskjold M, Kock E, Maumenee I, Squire JA, et al. Genetic origin of mutations predisposing to retinoblastoma. Science 1985;228(4698):501-3 doi 10.1126/science.3983638.
- 94. Herbst AL, Ulfelder H, Poskanzer DC. Adenocarcinoma of the vagina. Association of maternal stilbestrol therapy with tumor appearance in young women. N Engl J Med 1971;284(15):878-81 doi 10.1056/NEJM197104222841604.
- 95. Folkman J, Merler E, Abernathy C, Williams G. Isolation of a tumor factor responsible for angiogenesis. J Exp Med **1971**;133(2):275-88 doi 10.1084/jem.133.2.275.
- 96. Wani MC, Taylor HL, Wall ME, Coggon P, McPhail AT. Plant antitumor agents. VI. The isolation and structure of taxol, a novel antileukemic and antitumor agent from Taxus brevifolia. J Am Chem Soc 1971;93(9):2325-7 doi 10.1021/ia00738a045.
- 97. Schiff PB, Fant J, Horwitz SB. Promotion of microtubule assembly in vitro by taxol. Nature **1979**;277(5698):665-7 doi 10.1038/277665a0.
- 98. Pierce GB, Wallace C. Differentiation of malignant to benign cells. Cancer Res **1971**;31(2):127-34.
- 99. Thomas ED, Epstein RB. Bone marrow transplantation in acute leukemia. Cancer Res **1965**;25(9):1521-4.
- 100. Thomas ED, Bryant JI, Buckner CD, Clift RA, Fefer A, Johnson FL, et al. Leukaemic transformation of engrafted human marrow cells in vivo. Lancet 1972;1(7764):1310-3 doi 10.1016/s0140-6736(72)91037-9.
- Kerr JF, Wyllie AH, Currie AR. Apoptosis: A basic biological phenomenon with wide-ranging implications in tissue kinetics. Br J Cancer 1972;26(4):239-57 doi 10.1038/



•
Hounsfield GN. Computerized transverse axial scanning
(tomography) 1 Description of system Pr I Padiol

(tomography). 1. Description of system. Br J Radiol **1973**;46(552):1016-22 doi 10.1259/0007-1285-46-552-1016.

 Cox DR. Regression models and life-tables. Journal of the Royal Statistical Society Series B (Methodological) 1972;34(2):187-220.

bic.1972.33.

102.

- 104. Loeb LA, Springgate CF, Battula N. Errors in DNA replication as a basis of malignant changes. Cancer Res 1974;34(9):2311-21.
- Rowley JD. Nonrandom chromosomal abnormalities in hematologic disorders of man. Proc Natl Acad Sci U S A 1975;72(1):152-6 doi 10.1073/pnas.72.1.152.
- 106. Nowell PC. Diagnostic and prognostic value of chromosome studies in cancer. Ann Clin Lab Sci 1974;4(4):234-40.
- Cohen SN, Chang AC. A method for selective cloning of eukaryotic DNA fragments in Escherichia coli by repeated transformation. Mol Gen Genet 1974;134(2):133-41 doi 10.1007/BF00268415.
- 108. Morrow JF, Cohen SN, Chang AC, Boyer HW, Goodman HM, Helling RB. Replication and transcription of eukaryotic DNA in Escherichia coli. Proc Natl Acad Sci U S A 1974;71(5):1743-7 doi 10.1073/pnas.71.5.1743.
- 109. Southern EM. Detection of specific sequences among DNA fragments separated by gel electrophoresis. J Mol Biol **1975**;98(3):503-17 doi 10.1016/s0022-2836(75)80083-0.
- 110. Gratzner HG, Leif RC, Ingram DJ, Castro A. The use of antibody specific for bromodeoxyuridine for the immunofluorescent determination of DNA replication in single cells and chromosomes. Exp Cell Res 1975;95(1):88-94 doi 10.1016/0014-4827(75)90612-6.
- Dolbeare F, Gratzner H, Pallavicini MG, Gray JW. Flow cytometric measurement of total DNA content and incorporated bromodeoxyuridine. Proc Natl Acad Sci U S A 1983;80(18):5573-7 doi 10.1073/pnas.80.18.5573.
- Kohler G, Milstein C. Continuous cultures of fused cells secreting antibody of predefined specificity. Nature 1975;256(5517):495-7 doi 10.1038/256495a0.
- 113. Stehelin D, Varmus HE, Bishop JM, Vogt PK. DNA related to the transforming gene(s) of avian sarcoma viruses is present in normal avian DNA. Nature **1976**;260(5547):170-3 doi 10.1038/260170a0.
- 114. Spector DH, Varmus HE, Bishop JM. Nucleotide sequences related to the transforming gene of avian sarcoma virus are present in DNA of uninfected vertebrates. Proc Natl Acad Sci U S A 1978;75(9):4102-6 doi 10.1073/pnas.75.9.4102.
- 115. Furman L, Camitta BM, Jaffe N, Sallan SE, Cassady JR, Traggis D, et al. Development of an effective treatment program for childhood acute lymphocytic leukemia: A preliminary report. Med Pediatr Oncol 1976;2(2):157-66 doi 10.1002/mpo.2950020205.
- 116. Simone JV, Aur RJ, Hustu HO, Verzosa M, Pinkel D. Combined modality therapy of acute lymphocytic leukemia. Cancer 1975;35(1):25-35 doi 10.1002/1097-0142(197501)35:1<25::aid-cncr2820350105>3.0.co;2-s.
- Jordan VC. Effects of tamoxifen in relation to breast cancer.
   Br Med J 1977;1(6075):1534-5 doi 10.1136/bmj.1.6075.1534-d.

- Fidler IJ, Kripke ML. Metastasis results from preexisting variant cells within a malignant tumor. Science
   1977;197(4306):893-5 doi 10.1126/science.887927.
- 119. Berget SM, Moore C, Sharp PA. Spliced segments at the 5' terminus of adenovirus 2 late mRNA. Proc Natl Acad Sci U S A 1977;74(8):3171-5 doi 10.1073/pnas.74.8.3171.
- 120. Chow LT, Gelinas RE, Broker TR, Roberts RJ. An amazing sequence arrangement at the 5' ends of adenovirus 2 messenger RNA. Cell **1977**;12(1):1-8 doi 10.1016/0092-8674(77)90180-5.
- 121. Damadian R, Goldsmith M, Minkoff L. NMR in cancer: XVI. FONAR image of the live human body. Physiol Chem Phys **1977**:9(1):97-100. 8.
- 122. Sanger F, Nicklen S, Coulson AR. DNA sequencing with chain-terminating inhibitors. Proc Natl Acad Sci U S A 1977;74(12):5463-7 doi 10.1073/pnas.74.12.5463.
- 123. Maxam AM, Gilbert W. Sequencing end-labeled DNA with base-specific chemical cleavages. Methods Enzymol 1980;65(1):499-560 doi 10.1016/s0076-6879(80)65059-9.
- 124. Hecht SS, Chen CB, Hirota N, Ornaf RM, Tso TC, Hoffmann D. Tobacco-specific nitrosamines: Formation from nicotine in vitro and during tobacco curing and carcinogenicity in strain A mice. J Natl Cancer Inst **1978**;60(4):819-24 doi 10.1093/jnci/60.4.819.
- 125. Varmus HE. The molecular genetics of cellular oncogenes. Annu Rev Genet **1984**;18:553-612 doi 10.1146/annurev. ge.18.120184.003005.
- 126. Lane DP, Crawford LV. T antigen is bound to a host protein in SV40-transformed cells. Nature 1979;278(5701):261-3 doi 10.1038/278261a0.
- 127. Linzer DI, Levine AJ. Characterization of a 54K dalton cellular SV40 tumor antigen present in SV40-transformed cells and uninfected embryonal carcinoma cells. Cell **1979**;17(1):43-52 doi 10.1016/0092-8674(79)90293-9.
- DeLeo AB, Jay G, Appella E, Dubois GC, Law LW, Old LJ. Detection of a transformation-related antigen in chemically induced sarcomas and other transformed cells of the mouse. Proc Natl Acad Sci U S A 1979;76(5):2420-4 doi 10.1073/pnas.76.5.2420.
- 129. Rudiger HW, Marxen J, Kohl FV, Melderis H, von Wichert P. Metabolism and formation of DNA adducts of benzo(a) pyrene in human diploid fibroblasts. Cancer Res 1979;39(3):1083-8.
- 130. Perera FP, Weinstein IB. Molecular epidemiology and carcinogen-DNA adduct detection: New approaches to studies of human cancer causation. J Chronic Dis 1982;35(7):581-600 doi 10.1016/0021-9681(82)90078-9.
- 131. Kastan MB, Gowans BJ, Lieberman MW. Methylation of deoxycytidine incorporated by excision-repair synthesis of DNA. Cell **1982**;30(2):509-16 doi 10.1016/0092-8674(82)90248-3.
- 132. Ames BN. Measuring oxidative damage in humans: relation to cancer and ageing. IARC Sci Publ **1988**(89):407-16.
- 133. Eckhart W, Hutchinson MA, Hunter T. An activity phosphorylating tyrosine in polyoma T antigen immunoprecipitates. Cell **1979**;18(4):925-33 doi 10.1016/0092-8674(79)90205-8.
- 134. Hunter T, Sefton BM. Transforming gene product of Rous



- sarcoma virus phosphorylates tyrosine. Proc Natl Acad Sci U S A **1980**;77(3):1311-5 doi 10.1073/pnas.77.3.1311.
- 135. Alwine JC, Kemp DJ, Stark GR. Method for detection of specific RNAs in agarose gels by transfer to diazobenzyloxymethyl-paper and hybridization with DNA probes. Proc Natl Acad Sci U S A **1977**;74(12):5350-4 doi 10.1073/pnas.74.12.5350.
- 136. Renart J, Reiser J, Stark GR. Transfer of proteins from gels to diazobenzyloxymethyl-paper and detection with antisera: a method for studying antibody specificity and antigen structure. Proc Natl Acad Sci U S A **1979**;76(7):3116-20 doi 10.1073/pnas.76.7.3116.
- Liotta LA, Tryggvason K, Garbisa S, Hart I, Foltz CM, Shafie S. Metastatic potential correlates with enzymatic degradation of basement membrane collagen. Nature 1980;284(5751):67-8 doi 10.1038/284067a0.
- 138. Kuriyama M, Wang MC, Papsidero LD, Killian CS, Shimano T, Valenzuela L, *et al.* Quantitation of prostate-specific antigen in serum by a sensitive enzyme immunoassay. Cancer Res **1980**;40(12):4658-62.
- 139. Jones PA, Taylor SM. Cellular differentiation, cytidine analogs and DNA methylation. Cell **1980**;20(1):85-93 doi 10.1016/0092-8674(80)90237-8.
- 140. Feinberg AP, Vogelstein B. Hypomethylation distinguishes genes of some human cancers from their normal counterparts. Nature **1983**;301(5895):89-92 doi 10.1038/301089a0.
- 141. Baylin SB, Hoppener JW, de Bustros A, Steenbergh PH, Lips CJ, Nelkin BD. DNA methylation patterns of the calcitonin gene in human lung cancers and lymphomas. Cancer Res 1986;46(6):2917-22.
- 142. LeBien TW, McKenna RW, Abramson CS, Gajl-Peczalska KJ, Nesbit ME, Coccia PF, et al. Use of monoclonal antibodies, morphology, and cytochemistry to probe the cellular heterogeneity of acute leukemia and lymphoma. Cancer Res 1981;41(11 Pt 2):4776-80.
- 143. Foon KA, Todd RF, 3rd. Immunologic classification of leukemia and lymphoma. Blood **1986**;68(1):1-31.
- 144. Ciechanover A, Heller H, Katz-Etzion R, Hershko A. Activation of the heat-stable polypeptide of the ATP-dependent proteolytic system. Proc Natl Acad Sci U S A 1981;78(2):761-5 doi 10.1073/pnas.78.2.761.
- 145. Ciechanover A, Elias S, Heller H, Hershko A. "Covalent affinity" purification of ubiquitin-activating enzyme. J Biol Chem **1982**;257(5):2537-42.
- 146. Levinger L, Varshavsky A. Selective arrangement of ubiquitinated and D1 protein-containing nucleosomes within the Drosophila genome. Cell **1982**;28(2):375-85 doi 10.1016/0092-8674(82)90355-5.
- Evans MJ, Kaufman MH. Establishment in culture of pluripotential cells from mouse embryos. Nature 1981;292(5819):154-6 doi 10.1038/292154a0.
- 148. Martin GR. Isolation of a pluripotent cell line from early mouse embryos cultured in medium conditioned by teratocarcinoma stem cells. Proc Natl Acad Sci U S A 1981;78(12):7634-8 doi 10.1073/pnas.78.12.7634.
- 149. Tabin CJ, Bradley SM, Bargmann Cl, Weinberg RA, Papageorge AG, Scolnick EM, et al. Mechanism of activation

- of a human oncogene. Nature **1982**;300(5888):143-9 doi 10.1038/300143a0.
- 150. Reddy EP, Reynolds RK, Santos E, Barbacid M. A point mutation is responsible for the acquisition of transforming properties by the T24 human bladder carcinoma oncogene. Nature **1982**:300(5888):149-52 doi 10.1038/300149a0.
- 151. Taparowsky E, Suard Y, Fasano O, Shimizu K, Goldfarb M, Wigler M. Activation of the T24 bladder carcinoma transforming gene is linked to a single amino acid change. Nature 1982;300(5894):762-5 doi 10.1038/300762a0.
- 152. Marshall BJ, Warren JR. Unidentified curved bacilli in the stomach of patients with gastritis and peptic ulceration. Lancet **1984**;1(8390):1311-5 doi 10.1016/s0140-6736(84)91816-6.
- Durst M, Gissmann L, Ikenberg H, zur Hausen H. A papillomavirus DNA from a cervical carcinoma and its prevalence in cancer biopsy samples from different geographic regions. Proc Natl Acad Sci U S A 1983;80(12):3812-5 doi 10.1073/pnas.80.12.3812.
- 154. Ruley HE. Adenovirus early region 1A enables viral and cellular transforming genes to transform primary cells in culture. Nature **1983**;304(5927):602-6 doi 10.1038/304602a0.
- 155. Land H, Parada LF, Weinberg RA. Tumorigenic conversion of primary embryo fibroblasts requires at least two cooperating oncogenes. Nature 1983;304(5927):596-602 doi 10.1038/304596a0.
- 156. Mullis KB, Faloona FA. Specific synthesis of DNA in vitro via a polymerase-catalyzed chain reaction. Methods Enzymol **1987**;155:335-50 doi 10.1016/0076-6879(87)55023-6.
- 157. Whitehouse CM, Dreyer RN, Yamashita M, Fenn JB. Electrospray interface for liquid chromatographs and mass spectrometers. Anal Chem **1985**;57(3):675-9 doi 10.1021/ac00280a023.
- 158. Karas M, Bachmann D, Hillenkamp F. Influence of the wavelength in high-irradiance ultraviolet laser desorption mass spectrometry of organic molecules. Analytical Chemistry **1985**;57(14):2935-9 doi 10.1021/ac00291a042.
- Tsujimoto Y, Finger LR, Yunis J, Nowell PC, Croce CM.
  Cloning of the chromosome breakpoint of neoplastic B
  cells with the t(14;18) chromosome translocation. Science
  1984;226(4678):1097-9 doi 10.1126/science.6093263.
- 160. Bakhshi A, Jensen JP, Goldman P, Wright JJ, McBride OW, Epstein AL, *et al.* Cloning the chromosomal breakpoint of t(14;18) human lymphomas: Clustering around JH on chromosome 14 and near a transcriptional unit on 18. Cell **1985**;41(3):899-906 doi 10.1016/s0092-8674(85)80070-2.
- 161. Cleary ML, Smith SD, Sklar J. Cloning and structural analysis of cDNAs for bcl-2 and a hybrid bcl-2/immunoglobulin transcript resulting from the t(14;18) translocation. Cell **1986**;47(1):19-28 doi 10.1016/0092-8674(86)90362-4.
- 162. Vaux DL, Cory S, Adams JM. Bcl-2 gene promotes haemopoietic cell survival and cooperates with c-myc to immortalize pre-B cells. Nature **1988**;335(6189):440-2 doi 10.1038/335440a0.
- 163. McDonnell TJ, Deane N, Platt FM, Nunez G, Jaeger U, McKearn JP, et al. bcl-2-immunoglobulin transgenic mice demonstrate extended B cell survival and follicular lymphoproliferation. Cell 1989;57(1):79-88 doi 10.1016/0092-



- 8674(89)90174-8.
- 164. Strasser A, Harris AW, Bath ML, Cory S. Novel primitive lymphoid tumours induced in transgenic mice by cooperation between myc and bcl-2. Nature 1990;348(6299):331-3 doi 10.1038/348331a0.
- Fisher B, Bauer M, Margolese R, Poisson R, Pilch Y, Redmond C, et al. Five-year results of a randomized clinical trial comparing total mastectomy and segmental mastectomy with or without radiation in the treatment of breast cancer. N Engl J Med 1985;312(11):665-73 doi 10.1056/NEJM198503143121101.
- 166. Greider CW, Blackburn EH. Identification of a specific telomere terminal transferase activity in Tetrahymena extracts. Cell **1985**;43(2 Pt 1):405-13 doi 10.1016/0092-8674(85)90170-9.
- 167. Friend SH, Bernards R, Rogelj S, Weinberg RA, Rapaport JM, Albert DM, et al. A human DNA segment with properties of the gene that predisposes to retinoblastoma and osteosarcoma. Nature 1986;323(6089):643-6 doi 10.1038/323643a0.
- Slamon DJ, Clark GM, Wong SG, Levin WJ, Ullrich A, McGuire WL. Human breast cancer: correlation of relapse and survival with amplification of the HER-2/neu oncogene. Science 1987;235(4785):177-82 doi 10.1126/science.3798106.
- 169. Brunet JF, Denizot F, Luciani MF, Roux-Dosseto M, Suzan M, Mattei MG, et al. A new member of the immunoglobulin superfamily--CTLA-4. Nature **1987**;328(6127):267-70 doi 10.1038/328267a0.
- 170. Thomas KR, Capecchi MR. Site-directed mutagenesis by gene targeting in mouse embryo-derived stem cells. Cell **1987**;51(3):503-12 doi 10.1016/0092-8674(87)90646-5.
- 171. Mansour SL, Thomas KR, Capecchi MR. Disruption of the proto-oncogene int-2 in mouse embryo-derived stem cells: a general strategy for targeting mutations to non-selectable genes. Nature **1988**;336(6197):348-52 doi 10.1038/336348a0.
- 172. Whyte P, Buchkovich KJ, Horowitz JM, Friend SH, Raybuck M, Weinberg RA, et al. Association between an oncogene and an anti-oncogene: the adenovirus E1A proteins bind to the retinoblastoma gene product. Nature 1988;334(6178):124-9 doi 10.1038/334124a0.
- 173. Baker SJ, Fearon ER, Nigro JM, Hamilton SR, Preisinger AC, Jessup JM, *et al.* Chromosome 17 deletions and p53 gene mutations in colorectal carcinomas. Science **1989**;244(4901):217-21 doi 10.1126/science.2649981.
- 174. Nigro JM, Baker SJ, Preisinger AC, Jessup JM, Hostetter R, Cleary K, et al. Mutations in the p53 gene occur in diverse human tumour types. Nature **1989**;342(6250):705-8 doi 10.1038/342705a0.
- 175. Rosenberg SA, Packard BS, Aebersold PM, Solomon D, Topalian SL, Toy ST, et al. Use of tumor-infiltrating lymphocytes and interleukin-2 in the immunotherapy of patients with metastatic melanoma. A preliminary report. N Engl J Med 1988;319(25):1676-80 doi 10.1056/NEJM198812223192527.
- 176. Gross G, Waks T, Eshhar Z. Expression of immunoglobulin-T-cell receptor chimeric molecules as functional receptors with antibody-type specificity. Proc Natl Acad Sci U S A 1989;86(24):10024-8 doi 10.1073/pnas.86.24.10024.

- Fearon ER, Vogelstein B. A genetic model for colorectal tumorigenesis. Cell 1990;61(5):759-67 doi 10.1016/0092-8674(90)90186-i.
- 178. Hall JM, Lee MK, Newman B, Morrow JE, Anderson LA, Huey B, et al. Linkage of early-onset familial breast cancer to chromosome 17q21. Science 1990;250(4988):1684-9 doi 10.1126/science.2270482.
- 179. Bressac B, Kew M, Wands J, Ozturk M. Selective G to T mutations of p53 gene in hepatocellular carcinoma from southern Africa. Nature **1991**;350(6317):429-31 doi 10.1038/350429a0.
- 180. Hsu IC, Metcalf RA, Sun T, Welsh JA, Wang NJ, Harris CC. Mutational hotspot in the p53 gene in human hepatocellular carcinomas. Nature **1991**;350(6317):427-8 doi 10.1038/350427a0.
- 181. Ozturk M. p53 mutation in hepatocellular carcinoma after aflatoxin exposure. Lancet **1991**;338(8779):1356-9 doi 10.1016/0140-6736(91)92236-u.
- 182. Ishida Y, Agata Y, Shibahara K, Honjo T. Induced expression of PD-1, a novel member of the immunoglobulin gene superfamily, upon programmed cell death. EMBO J 1992;11(11):3887-95.
- 183. Kallioniemi A, Kallioniemi OP, Sudar D, Rutovitz D, Gray JW, Waldman F, et al. Comparative genomic hybridization for molecular cytogenetic analysis of solid tumors. Science 1992;258(5083):818-21 doi 10.1126/science.1359641.
- Solinas-Toldo S, Lampel S, Stilgenbauer S, Nickolenko J, Benner A, Dohner H, et al. Matrix-based comparative genomic hybridization: biochips to screen for genomic imbalances. Genes Chromosomes Cancer 1997;20(4):399-407
- 185. Pinkel D, Segraves R, Sudar D, Clark S, Poole I, Kowbel D, et al. High resolution analysis of DNA copy number variation using comparative genomic hybridization to microarrays. Nat Genet 1998;20(2):207-11 doi 10.1038/2524.
- 186. Sell S, Pierce GB. Maturation arrest of stem cell differentiation is a common pathway for the cellular origin of teratocarcinomas and epithelial cancers. Lab Invest 1994;70(1):6-22.
- Schena M, Shalon D, Davis RW, Brown PO.
   Quantitative monitoring of gene expression patterns with a complementary DNA microarray. Science
   1995;270(5235):467-70 doi 10.1126/science.270.5235.467.
- 188. Velculescu VE, Zhang L, Vogelstein B, Kinzler KW. Serial analysis of gene expression. Science **1995**;270(5235):484-7 doi 10.1126/science.270.5235.484.
- 189. Lichter AS, Ten Haken RK. Three-dimensional treatment planning and conformal radiation dose delivery. Important Adv Oncol 1995:95-109.
- Leach DR, Krummel MF, Allison JP. Enhancement of antitumor immunity by CTLA-4 blockade. Science
   1996;271(5256):1734-6 doi 10.1126/science.271.5256.1734.
- Pierpont TM, Limper CB, Richards KL. Past, present, and future of rituximab—The world's first oncology monoclonal antibody therapy. Frontiers in Oncology 2018;8 doi 10.3389/ fonc.2018.00163.
- 192. Pegram MD, Lipton A, Hayes DF, Weber BL, Baselga JM, Tripathy D, et al. Phase II study of receptor-enhanced



- chemosensitivity using recombinant humanized anti-p185HER2/neu monoclonal antibody plus cisplatin in patients with HER2/neu-overexpressing metastatic breast cancer refractory to chemotherapy treatment. J Clin Oncol **1998**:16(8):2659-71 doi 10.1200/JC0.1998.16.8.2659.
- 193. Slamon DJ, Leyland-Jones B, Shak S, Fuchs H, Paton V, Bajamonde A, et al. Use of chemotherapy plus a monoclonal antibody against HER2 for metastatic breast cancer that overexpresses HER2. N Engl J Med 2001;344(11):783-92 doi 10.1056/NEJM200103153441101.
- 194. Fisher B, Costantino JP, Wickerham DL, Redmond CK, Kavanah M, Cronin WM, et al. Tamoxifen for prevention of breast cancer: Report of the National Surgical Adjuvant Breast and Bowel Project P-1 Study. J Natl Cancer Inst 1998;90(18):1371-88 doi 10.1093/jnci/90.18.1371.
- 195. Maehama T, Dixon JE. The tumor suppressor, PTEN/ MMAC1, dephosphorylates the lipid second messenger, phosphatidylinositol 3,4,5-trisphosphate. J Biol Chem 1998;273(22):13375-8 doi 10.1074/jbc.273.22.13375.
- 196. Myers MP, Pass I, Batty IH, Van der Kaay J, Stolarov JP, Hemmings BA, et al. The lipid phosphatase activity of PTEN is critical for its tumor supressor function. Proc Natl Acad Sci U S A 1998;95(23):13513-8 doi 10.1073/pnas.95.23.13513.
- 197. Sigal EV, Barker AD. Report from THE MARCH Research Task Force. September 25-26, 1998. Cancer Res 1998;58(23):5590-627.
- 198. Fire A, Xu S, Montgomery MK, Kostas SA, Driver SE, Mello CC. Potent and specific genetic interference by double-stranded RNA in Caenorhabditis elegans. Nature 1998;391(6669):806-11 doi 10.1038/35888.
- 199. Schiepers C, Hoh CK. Positron emission tomography as a diagnostic tool in oncology. Eur Radiol 1998;8(8):1481-94 doi 10.1007/s003300050579.
- 200. Brooks RA, Sank VJ, Di Chiro G, Friauf WS, Leighton SB. Design of a high resolution positron emission tomograph: The Neuro-PET. J Comput Assist Tomogr 1980;4(1):5-13 doi 10.1097/00004728-198002000-00002.
- Rohren EM, Turkington TG, Coleman RE. Clinical applications of PET in oncology. Radiology 2004;231(2):305-32 doi 10.1148/radiol.2312021185.
- Shamblott MJ, Axelman J, Wang S, Bugg EM, Littlefield JW, Donovan PJ, et al. Derivation of pluripotent stem cells from cultured human primordial germ cells. Proc Natl Acad Sci U S A 1998;95(23):13726-31 doi 10.1073/pnas.95.23.13726.
- 203. Thomson JA, Itskovitz-Eldor J, Shapiro SS, Waknitz MA, Swiergiel JJ, Marshall VS, et al. Embryonic stem cell lines derived from human blastocysts. Science 1998;282(5391):1145-7 doi 10.1126/science.282.5391.1145.
- 204. Olumi AF, Grossfeld GD, Hayward SW, Carroll PR, Tlsty TD, Cunha GR. Carcinoma-associated fibroblasts direct tumor progression of initiated human prostatic epithelium. Cancer Res 1999;59(19):5002-11 doi 10.1186/bcr138.
- 205. Hanahan D, Weinberg RA. The hallmarks of cancer. Cell **2000**;100(1):57-70 doi 10.1016/s0092-8674(00)81683-9.
- 206. Brenner S, Johnson M, Bridgham J, Golda G, Lloyd DH, Johnson D, et al. Gene expression analysis by massively parallel signature sequencing (MPSS) on microbead arrays. Nat Biotechnol 2000;18(6):630-4 doi 10.1038/76469.

- Reinartz J, Bruyns E, Lin JZ, Burcham T, Brenner S, Bowen B, et al. Massively parallel signature sequencing (MPSS) as a tool for in-depth quantitative gene expression profiling in all organisms. Brief Funct Genomic Proteomic 2002;1(1):95-104 doi 10.1093/bfqp/1.1.95.
- Shah J, Vyas A, Vyas D. The history of robotics in surgical specialties. Am J Robot Surg 2014;1(1):12-20 doi 10.1166/ airs.2014.1006.
- 209. Beyer T, Townsend DW, Brun T, Kinahan PE, Charron M, Roddy R, et al. A combined PET/CT scanner for clinical oncology. J Nucl Med **2000**;41(8):1369-79.
- 210. Townsend DW. Combined positron emission tomographycomputed tomography: the historical perspective. Semin Ultrasound CT MR **2008**;29(4):232-5 doi 10.1053/j. sult.2008.05.006.
- 211. National Nanotechnology Initiative. [updated 2022 Mar 4; cited 2022 Mar 14]. Available from: https://www.nano.gov/.
- 212. Intensity Modulated Radiation Therapy Collaborative Working G. Intensity-modulated radiotherapy: Current status and issues of interest. Int J Radiat Oncol Biol Phys **2001**;51(4):880-914 doi 10.1016/s0360-3016(01)01749-7.
- 213. Dong H, Zhu G, Tamada K, Chen L. B7-H1, a third member of the B7 family, co-stimulates T-cell proliferation and interleukin-10 secretion. Nat Med 1999;5(12):1365-9 doi 10.1038/70932.
- 214. Freeman GJ, Long AJ, Iwai Y, Bourque K, Chernova T, Nishimura H, et al. Engagement of the PD-1 immunoinhibitory receptor by a novel B7 family member leads to negative regulation of lymphocyte activation. J Exp Med 2000;192(7):1027-34 doi 10.1084/jem.192.7.1027.
- 215. Latchman Y, Wood CR, Chernova T, Chaudhary D, Borde M, Chernova I, et al. PD-L2 is a second ligand for PD-1 and inhibits T cell activation. Nat Immunol **2001**;2(3):261-8 doi 10.1038/85330.
- 216. Dong H, Strome SE, Salomao DR, Tamura H, Hirano F, Flies DB, et al. Tumor-associated B7-H1 promotes T-cell apoptosis: A potential mechanism of immune evasion. Nat Med 2002;8(8):793-800 doi 10.1038/nm730.
- 217. Druker BJ, Talpaz M, Resta DJ, Peng B, Buchdunger E, Ford JM, et al. Efficacy and safety of a specific inhibitor of the BCR-ABL tyrosine kinase in chronic myeloid leukemia. N Engl J Med **2001**;344(14):1031-7 doi 10.1056/NEJM200104053441401.
- 218. Venter JC, Adams MD, Myers EW, Li PW, Mural RJ, Sutton GG, et al. The sequence of the human genome. Science **2001**;291(5507):1304-51 doi 10.1126/science.1058040.
- Lander ES, Linton LM, Birren B, Nusbaum C, Zody MC, Baldwin J, et al. Initial sequencing and analysis of the human genome. Nature 2001;409(6822):860-921 doi 10.1038/35057062.
- 220. Davies H, Bignell GR, Cox C, Stephens P, Edkins S, Clegg S, et al. Mutations of the BRAF gene in human cancer. Nature **2002**:417(6892):949-54 doi 10.1038/nature00766.
- 221. Ito M, Hiramatsu H, Kobayashi K, Suzue K, Kawahata M, Hioki K, *et al.* NOD/SCID/gamma(c)(null) mouse: An excellent recipient mouse model for engraftment of human cells. Blood **2002**;100(9):3175-82 doi 10.1182/blood-2001-12-0207.



- 222. Phan GQ, Yang JC, Sherry RM, Hwu P, Topalian SL, Schwartzentruber DJ, et al. Cancer regression and autoimmunity induced by cytotoxic T lymphocyte-associated antigen 4 blockade in patients with metastatic melanoma. Proc Natl Acad Sci U S A 2003;100(14):8372-7 doi 10.1073/pnas.1533209100.
- 223. Fong L, Small EJ. Anti-cytotoxic T-lymphocyte antigen-4 antibody: the first in an emerging class of immunomodulatory antibodies for cancer treatment. J Clin Oncol 2008;26(32):5275-83 doi 10.1200/JCO.2008.17.8954.
- 224. International Agency for Research on Cancer. Tobacco smoke and involuntary smoking. [updated 2004; cited 2022 Mar 14]. Available from: <a href="https://www.ncbi.nlm.nih.gov/pubmed/">https://www.ncbi.nlm.nih.gov/pubmed/</a>.
- 225. Grillo-Lopez AJ. Zevalin: The first radioimmunotherapy approved for the treatment of lymphoma. Expert Rev Anticancer Ther 2002;2(5):485-93 doi 10.1586/14737140.2.5.485.
- 226. Calle EE, Rodriguez C, Walker-Thurmond K, Thun MJ. Overweight, obesity, and mortality from cancer in a prospectively studied cohort of U.S. adults. N Engl J Med 2003;348(17):1625-38 doi 10.1056/NEJMoa021423.
- 227. Cohen MH, Williams GA, Sridhara R, Chen G, McGuinn WD, Jr., Morse D, et al. United States Food and Drug Administration Drug approval summary: Gefitinib (ZD1839; Iressa) tablets. Clin Cancer Res 2004;10(4):1212-8 doi 10.1158/1078-0432.ccr-03-0564.
- 228. Institute of M. Unequal Treatment: Confronting Racial and Ethnic Disparities in Health Care. Brian DS, Adrienne YS, Alan RN, editors. Washington, DC: The National Academies Press; 2003.
- 229. Chen WY, Zeng X, Carter MG, Morrell CN, Chiu Yen RW, Esteller M, et al. Heterozygous disruption of Hic1 predisposes mice to a gender-dependent spectrum of malignant tumors. Nat Genet 2003;33(2):197-202 doi 10.1038/ng1077.
- 230. Suzuki H, Watkins DN, Jair KW, Schuebel KE, Markowitz SD, Chen WD, et al. Epigenetic inactivation of SFRP genes allows constitutive WNT signaling in colorectal cancer. Nat Genet 2004;36(4):417-22 doi 10.1038/ng1330.
- 231. Zeller KI, Jegga AG, Aronow BJ, O'Donnell KA, Dang CV. An integrated database of genes responsive to the Myc oncogenic transcription factor: Identification of direct genomic targets. Genome Biol 2003;4(10):R69 doi 10.1186/ gb-2003-4-10-r69.
- 232. Bardelli A, Parsons DW, Silliman N, Ptak J, Szabo S, Saha S, et al. Mutational analysis of the tyrosine kinome in colorectal cancers. Science 2003;300(5621):949 doi 10.1126/science.1082596.
- 233. Samuels Y, Wang Z, Bardelli A, Silliman N, Ptak J, Szabo S, et al. High frequency of mutations of the PIK3CA gene in human cancers. Science **2004**;304(5670):554 doi 10.1126/science.1096502.
- 234. Bardelli A, Velculescu VE. Mutational analysis of gene families in human cancer. Curr Opin Genet Dev **2005**;15(1):5-12 doi 10.1016/j.gde.2004.12.009.
- 235. Richardson PG, Barlogie B, Berenson J, Singhal S, Jagannath S, Irwin D, et al. A phase 2 study of bortezomib in relapsed, refractory myeloma. N Engl J Med 2003;348(26):2609-17

- doi 10.1056/NEJMoa030288.
- 236. Hurwitz H, Fehrenbacher L, Novotny W, Cartwright T, Hainsworth J, Heim W, et al. Bevacizumab plus irinotecan, fluorouracil, and leucovorin for metastatic colorectal cancer. N Engl J Med 2004;350(23):2335-42 doi 10.1056/NEJMoa032691.
- 237. Demaria S, Ng B, Devitt ML, Babb JS, Kawashima N, Liebes L, et al. Ionizing radiation inhibition of distant untreated tumors (abscopal effect) is immune mediated. Int J Radiat Oncol Biol Phys 2004;58(3):862-70 doi 10.1016/j. ijrobp.2003.09.012.
- 238. Kaminskas E, Farrell AT, Wang YC, Sridhara R, Pazdur R. FDA drug approval summary: azacitidine (5-azacytidine, Vidaza) for injectable suspension. Oncologist **2005**;10(3):176-82 doi 10.1634/theoncologist.10-3-176.
- 239. Harper DM, Franco EL, Wheeler C, Ferris DG, Jenkins D, Schuind A, *et al.* Efficacy of a bivalent L1 virus-like particle vaccine in prevention of infection with human papillomavirus types 16 and 18 in young women: a randomised controlled trial. Lancet **2004**;364(9447):1757-65 doi 10.1016/S0140-6736(04)17398-4.
- 240. Villa LL, Costa RL, Petta CA, Andrade RP, Ault KA, Giuliano AR, et al. Prophylactic quadrivalent human papillomavirus (types 6, 11, 16, and 18) L1 virus-like particle vaccine in young women: a randomised double-blind placebocontrolled multicentre phase II efficacy trial. Lancet Oncol 2005;6(5):271-8 doi 10.1016/S1470-2045(05)70101-7.
- 241. International HapMap C. A haplotype map of the human genome. Nature **2005**;437(7063):1299-320 doi 10.1038/nature04226.
- 242. Pao W, Miller VA, Politi KA, Riely GJ, Somwar R, Zakowski MF, et al. Acquired resistance of lung adenocarcinomas to gefitinib or erlotinib is associated with a second mutation in the EGFR kinase domain. PLoS Med 2005;2(3):e73 doi 10.1371/journal.pmed.0020073.
- 243. He L, Thomson JM, Hemann MT, Hernando-Monge E, Mu D, Goodson S, et al. A microRNA polycistron as a potential human oncogene. Nature **2005**;435(7043):828-33 doi 10.1038/nature03552.
- 244. Lu J, Getz G, Miska EA, Alvarez-Saavedra E, Lamb J, Peck D, et al. MicroRNA expression profiles classify human cancers. Nature **2005**;435(7043):834-8 doi 10.1038/nature03702.
- 245. Iorio MV, Ferracin M, Liu CG, Veronese A, Spizzo R, Sabbioni S, *et al.* MicroRNA gene expression deregulation in human breast cancer. Cancer Res **2005**;65(16):7065-70 doi 10.1158/0008-5472.CAN-05-1783.
- 246. The Health Consequences of Involuntary Exposure to Tobacco Smoke: A Report of the Surgeon General, Publications and Reports of the Surgeon General. Atlanta (GA) 2006
- 247. Morgan RA, Dudley ME, Wunderlich JR, Hughes MS, Yang JC, Sherry RM, et al. Cancer regression in patients after transfer of genetically engineered lymphocytes. Science 2006;314(5796):126-9 doi 10.1126/science.1129003.
- 248. Nowell PC. The clonal evolution of tumor cell populations. Science **1976**;194(4260):23-8 doi 10.1126/science.959840.
- 249. Merlo LM, Pepper JW, Reid BJ, Maley CC. Cancer as an evolutionary and ecological process. Nat Rev Cancer **2006**;6(12):924-35 doi 10.1038/nrc2013.



- 250. Sjoblom T, Jones S, Wood LD, Parsons DW, Lin J, Barber TD, et al. The consensus coding sequences of human breast and colorectal cancers. Science 2006;314(5797):268-74 doi 10.1126/science.1133427.
- 251. Gabrilovich DI, Bronte V, Chen SH, Colombo MP, Ochoa A, Ostrand-Rosenberg S, et al. The terminology issue for myeloid-derived suppressor cells. Cancer Res 2007;67(1):425; author reply 6 doi 10.1158/0008-5472.CAN-06-3037.
- 252. Soda M, Choi YL, Enomoto M, Takada S, Yamashita Y, Ishikawa S, et al. Identification of the transforming EML4-ALK fusion gene in non-small-cell lung cancer. Nature 2007;448(7153):561-6 doi 10.1038/nature05945.
- 253. Rikova K, Guo A, Zeng Q, Possemato A, Yu J, Haack H, et al. Global survey of phosphotyrosine signaling identifies oncogenic kinases in lung cancer. Cell 2007;131(6):1190-203 doi 10.1016/j.cell.2007.11.025.
- Sullivan I, Planchard D. ALK inhibitors in non-small cell lung cancer: the latest evidence and developments. Ther Adv Med Oncol 2016;8(1):32-47 doi 10.1177/1758834015617355.
- 255. Khleif SN, Doroshow JH, Hait WN, Collaborative A-F-NCB. AACR-FDA-NCI Cancer Biomarkers Collaborative consensus report: Advancing the use of biomarkers in cancer drug development. Clin Cancer Res 2010;16(13):3299-318 doi 10.1158/1078-0432.CCR-10-0880.
- 256. Diehl F, Schmidt K, Choti MA, Romans K, Goodman S, Li M, et al. Circulating mutant DNA to assess tumor dynamics. Nat Med 2008;14(9):985-90 doi 10.1038/nm.1789.
- Ley TJ, Mardis ER, Ding L, Fulton B, McLellan MD, Chen K, et al. DNA sequencing of a cytogenetically normal acute myeloid leukaemia genome. Nature 2008;456(7218):66-72 doi 10.1038/nature07485.
- 258. Skog J, Wurdinger T, van Rijn S, Meijer DH, Gainche L, Sena-Esteves M, et al. Glioblastoma microvesicles transport RNA and proteins that promote tumour growth and provide diagnostic biomarkers. Nat Cell Biol 2008;10(12):1470-6 doi 10.1038/ncb1800.
- 259. H.R.1256 111th Congress (2009-2010): Family Smoking Prevention and Tobacco Control Act. [updated 2009 Jun 22; cited 2022 Mar 14]. Available from: https://www.congress.gov/bill/111th-congress/house-bill/1256.
- 260. Smith MA, Seibel NL, Altekruse SF, Ries LA, Melbert DL, O'Leary M, et al. Outcomes for children and adolescents with cancer: challenges for the twenty-first century. J Clin Oncol 2010;28(15):2625-34 doi 10.1200/JCO.2009.27.0421.
- 261. Clancy C, Collins FS. Patient-Centered Outcomes Research Institute: the intersection of science and health care. Sci Transl Med **2010**;2(37):37cm18 doi 10.1126/scitranslmed.3001235.
- 262. H.R.3590 111th Congress (2009-2010): Patient Protection and Affordable Care Act. [updated 2010 Mar 23; cited 2022 Mar 14]. Available from: <a href="https://www.congress.gov/bill/111th-congress/house-bill/3590">https://www.congress.gov/bill/111th-congress/house-bill/3590</a>.
- 263. Kantoff PW, Higano CS, Shore ND, Berger ER, Small EJ, Penson DF, et al. Sipuleucel-T immunotherapy for castration-resistant prostate cancer. N Engl J Med 2010;363(5):411-22 doi 10.1056/NEJMoa1001294.
- 264. Eyles J, Puaux AL, Wang X, Toh B, Prakash C, Hong M, et al. Tumor cells disseminate early, but immunosurveillance limits

- metastatic outgrowth, in a mouse model of melanoma. J Clin Invest **2010**;120(6):2030-9 doi 10.1172/JCI42002.
- Navin N, Kendall J, Troge J, Andrews P, Rodgers L, McIndoo J, et al. Tumour evolution inferred by single-cell sequencing. Nature 2011;472(7341):90-4 doi 10.1038/nature09807.
- 266. Sato T, Stange DE, Ferrante M, Vries RG, Van Es JH, Van den Brink S, et al. Long-term expansion of epithelial organoids from human colon, adenoma, adenocarcinoma, and Barrett's epithelium. Gastroenterology 2011;141(5):1762-72 doi 10.1053/j.gastro.2011.07.050.
- 267. Kalos M, Levine BL, Porter DL, Katz S, Grupp SA, Bagg A, et al. T cells with chimeric antigen receptors have potent antitumor effects and can establish memory in patients with advanced leukemia. Sci Transl Med 2011;3(95):95ra73 doi 10.1126/scitranslmed.3002842.
- 268. Porter DL, Levine BL, Kalos M, Bagg A, June CH. Chimeric antigen receptor-modified T cells in chronic lymphoid leukemia. N Engl J Med **2011**;365(8):725-33 doi 10.1056/NEJMoa1103849.
- Pardanani A. Ruxolitinib for myelofibrosis therapy: Current context, pros and cons. Leukemia 2012;26(7):1449-51 doi 10.1038/leu.2012.21.
- 270. Oncology Times. FDA Approves Xalkori (Crizotinib) for NSCLC: Oncology Times. [updated 2013 Dec 25; cited 2022 Mar 14]. Available from: <a href="https://journals.lww.com/oncology-times/fulltext/2013/12250/fda\_approves\_xalkori\_crizotinib\_for\_nsclc.15.aspx">https://journals.lww.com/oncology-times/fulltext/2013/12250/fda\_approves\_xalkori\_crizotinib\_for\_nsclc.15.aspx</a>.
- 271. Oncology Times. FDA Approval for Vemurafenib & Companion Diagnostic Test for...: Oncology Times. [updated 2011 Sep 10; cited 2022 Mar 14]. Available from: <a href="https://journals.lww.com/oncology-times/fulltext/2011/09100/fda\_approval\_for\_vemurafenib\_\_companion.12.aspx">https://journals.lww.com/oncology-times/fulltext/2011/09100/fda\_approval\_for\_vemurafenib\_\_companion.12.aspx</a>.
- 272. Prensner JR, Chinnaiyan AM. The emergence of IncRNAs in cancer biology. Cancer Discov 2011;1(5):391-407 doi 10.1158/2159-8290.CD-11-0209.
- 273. FDA approval for Abiraterone for treatment of metastatic prostate cancer. Oncology Times **2011**;33(10).
- 274. Lipson EJ, Drake CG. Ipilimumab: an anti-CTLA-4 antibody for metastatic melanoma. Clin Cancer Res 2011;17(22):6958-62 doi 10.1158/1078-0432.CCR-11-1595.
- 275. FDA approves brentuximab vedotin for Hodgkin lymphoma and systemic anaplastic large-cell lymphoma. Oncology (Williston Park) **2011**:25(10):904.
- 276. Rothwell PM, Fowkes FG, Belch JF, Ogawa H, Warlow CP, Meade TW. Effect of daily aspirin on long-term risk of death due to cancer: analysis of individual patient data from randomised trials. Lancet 2011;377(9759):31-41 doi 10.1016/S0140-6736(10)62110-1.
- 277. Algra AM, Rothwell PM. Effects of regular aspirin on long-term cancer incidence and metastasis: a systematic comparison of evidence from observational studies versus randomised trials. Lancet Oncol 2012;13(5):518-27 doi 10.1016/S1470-2045(12)70112-2.
- 278. Jinek M, Chylinski K, Fonfara I, Hauer M, Doudna JA, Charpentier E. A programmable dual-RNA-guided DNA endonuclease in adaptive bacterial immunity. Science **2012**;337(6096):816-21 doi 10.1126/science.1225829.
- 279. Gasiunas G, Barrangou R, Horvath P, Siksnys V. Cas9-crRNA



- ribonucleoprotein complex mediates specific DNA cleavage for adaptive immunity in bacteria. Proc Natl Acad Sci U S A **2012**;109(39):E2579-86 doi 10.1073/pnas.1208507109.
- 280. Topalian SL, Hodi FS, Brahmer JR, Gettinger SN, Smith DC, McDermott DF, et al. Safety, activity, and immune correlates of anti-PD-1 antibody in cancer. N Engl J Med 2012;366(26):2443-54 doi 10.1056/NEJMoa1200690.
- 281. Medscape. FDA approves vismodegib for advanced basal cell carcinoma. [updated 2012 Jan 30; cited 2022 Mar 15]. Available from: <a href="http://www.medscape.com/viewarticle/757707">http://www.medscape.com/viewarticle/757707</a>.
- 282. Lapuk AV, Wu C, Wyatt AW, McPherson A, McConeghy BJ, Brahmbhatt S, et al. From sequence to molecular pathology, and a mechanism driving the neuroendocrine phenotype in prostate cancer. J Pathol **2012**;227(3):286-97 doi 10.1002/path.4047.
- 283. Gerlinger M, Rowan AJ, Horswell S, Math M, Larkin J, Endesfelder D, et al. Intratumor heterogeneity and branched evolution revealed by multiregion sequencing. N Engl J Med 2012;366(10):883-92 doi 10.1056/NEJMoa1113205.
- Zafar SY, Abernethy AP. Financial toxicity, Part I: A new name for a growing problem. Oncology (Williston Park) 2013;27(2):80-1, 149.
- Zafar SY, Abernethy AP. Financial toxicity, Part II: How can we help with the burden of treatment-related costs? Oncology (Williston Park) 2013;27(4):253-4, 6.
- 286. Grupp SA, Kalos M, Barrett D, Aplenc R, Porter DL, Rheingold SR, et al. Chimeric antigen receptor-modified T cells for acute lymphoid leukemia. N Engl J Med 2013;368(16):1509-18 doi 10.1056/NEJMoa1215134.
- 287. Brentjens RJ, Davila ML, Riviere I, Park J, Wang X, Cowell LG, et al. CD19-targeted T cells rapidly induce molecular remissions in adults with chemotherapy-refractory acute lymphoblastic leukemia. Sci Transl Med **2013**;5(177):177ra38 doi 10.1126/scitranslmed.3005930.
- 288. U.S. Food & Drug Administration. Radium Ra 223 dichloride. [updated 2015 Oct 9; cited 2022 Mar 15]. Available from:
- 289. Cong L, Ran FA, Cox D, Lin S, Barretto R, Habib N, et al. Multiplex genome engineering using CRISPR/Cas systems. Science 2013;339(6121):819-23 doi 10.1126/science.1231143.
- 290. Viaud S, Saccheri F, Mignot G, Yamazaki T, Daillere R, Hannani D, et al. The intestinal microbiota modulates the anticancer immune effects of cyclophosphamide. Science **2013**:342(6161):971-6 doi 10.1126/science.1240537.
- 291. Iida N, Dzutsev A, Stewart CA, Smith L, Bouladoux N, Weingarten RA, et al. Commensal bacteria control cancer response to therapy by modulating the tumor microenvironment. Science 2013;342(6161):967-70 doi 10.1126/science.1240527.
- 292. Amiri-Kordestani L, Blumenthal GM, Xu QC, Zhang L, Tang SW, Ha L, et al. FDA approval: ado-trastuzumab emtansine for the treatment of patients with HER2-positive metastatic breast cancer. Clin Cancer Res 2014;20(17):4436-41 doi 10.1158/1078-0432.CCR-14-0012.
- 293. Chen DS, Mellman I. Oncology meets immunology: the cancer-immunity cycle. Immunity **2013**;39(1):1-10 doi 10.1016/j.immuni.2013.07.012.
- 294. Bettegowda C, Sausen M, Leary RJ, Kinde I, Wang Y,

- Agrawal N, et al. Detection of circulating tumor DNA in early- and late-stage human malignancies. Sci Transl Med **2014**:6(224):224ra24 doi 10.1126/scitranslmed.3007094.
- 295. Przepiorka D, Ko CW, Deisseroth A, Yancey CL, Candau-Chacon R, Chiu HJ, *et al.* FDA approval: Blinatumomab. Clin Cancer Res **2015**;21(18):4035-9 doi 10.1158/1078-0432.CCR-15-0612.
- 296. U.S. Food & Drug Administration. Pembrolizumab. [updated 2015 Sep 1; cited 2022 Mar 14]. Available from: http://wayback.archive-it.org/7993/20170111231652/http://www.fda.gov/Drugs/InformationOnDrugs/ApprovedDrugs/ucm412861.htm.
- 297. Kim G, Ison G, McKee AE, Zhang H, Tang S, Gwise T, et al. FDA approval summary: Olaparib monotherapy in patients with deleterious germline BRCA-mutated advanced ovarian cancer treated with three or more lines of chemotherapy. Clin Cancer Res 2015;21(19):4257-61 doi 10.1158/1078-0432. CCR-15-0887.
- 298. U.S. Food & Drug Administration. Gardasil 9. [updated 2020 Aug 21; cited 2022 Mar 18]. Available from: <a href="https://www.fda.gov/vaccines-blood-biologics/vaccines/gardasil-9">https://www.fda.gov/vaccines-blood-biologics/vaccines/gardasil-9</a>.
- 299. Brandon TH, Goniewicz ML, Hanna NH, Hatsukami DK, Herbst RS, Hobin JA, et al. Electronic nicotine delivery systems: A policy statement from the American Association for Cancer Research and the American Society of Clinical Oncology. Clin Cancer Res **2015**;21(3):514-25 doi 10.1158/1078-0432.CCR-14-2544.
- 300. U.S. Food & Drug Administration. Imlygic. [updated 2021 Dec 9; cited 2022 Mar 14]. Available from: https://www.fda.gov/vaccines-blood-biologics/cellular-gene-therapy-products/imlygic.
- 301. U.S. Food & Drug Administration. Daratumumab (DARZALEX). [updated 2016 Nov 22; cited 2022 Mar 15]. Available from: https://www.fda.gov/drugs/resources-information-approved-drugs/daratumumab-darzalex.
- 302. Nik-Zainal S, Kucab JE, Morganella S, Glodzik D, Alexandrov LB, Arlt VM, et al. The genome as a record of environmental exposure. Mutagenesis 2015;30(6):763-70 doi 10.1093/mutage/gev073.
- 303. Puisieux A, Lim S, Groopman J, Ozturk M. Selective targeting of p53 gene mutational hotspots in human cancers by etiologically defined carcinogens. Cancer Res 1991;51(22):6185-9.
- 304. U.S. Food & Drug Administration. Osimertinib (TAGRISSO). [updated 2017 Jul 28; cited 2022 Mar 15]. Available from: https://www.fda.gov/drugs/resources-information-approved-drugs/osimertinib-tagrisso.
- Jamal A, King BA, Neff LJ, Whitmill J, Babb SD, Graffunder CM. Current cigarette smoking among adults United States, 2005-2015. MMWR Morb Mortal Wkly Rep 2016;65(44):1205-11 doi 10.15585/mmwr.mm6544a2.
- 306. Beaver JA, Amiri-Kordestani L, Charlab R, Chen W, Palmby T, Tilley A, et al. FDA approval: Palbociclib for the treatment of postmenopausal patients with estrogen receptor-positive, HER2-negative metastatic breast cancer. Clin Cancer Res 2015;21(21):4760-6 doi 10.1158/1078-0432.CCR-15-1185.
- Tirosh I, Izar B, Prakadan SM, Wadsworth MH, 2nd, Treacy D,
   Trombetta JJ, et al. Dissecting the multicellular ecosystem



- of metastatic melanoma by single-cell RNA-seq. Science **2016**;352(6282):189-96 doi 10.1126/science.aad0501.
- 308. U.S. Food & Drug Administration. Atezolizumab (TECENTRIQ). [updated 2016 Oct 19; cited 2022 Mar 14]. Available from: https://www.fda.gov/drugs/resourcesinformation-approved-drugs/atezolizumab-tecentriq.
- 309. U.S. Food & Drug Administration. cobas EGFR Mutation Test v2. [updated 2016 Jun 2; cited 2022 Mar 15]. Available from: https://www.fda.gov/drugs/resources-informationapproved-drugs/cobas-egfr-mutation-test-v2.
- 310. Stilgenbauer S, Eichhorst B, Schetelig J, Coutre S, Seymour JF, Munir T, et al. Venetoclax in relapsed or refractory chronic lymphocytic leukaemia with 17p deletion: a multicentre, open-label, phase 2 study. Lancet Oncol 2016;17(6):768-78 doi 10.1016/S1470-2045(16)30019-5.
- 311. Esteva A, Kuprel B, Novoa RA, Ko J, Swetter SM, Blau HM, et al. Dermatologist-level classification of skin cancer with deep neural networks. Nature **2017**;542(7639):115-8 doi 10.1038/nature21056.
- 312. Seymour L, Bogaerts J, Perrone A, Ford R, Schwartz LH, Mandrekar S, *et al.* iRECIST: Guidelines for response criteria for use in trials testing immunotherapeutics. Lancet Oncol **2017**;18(3):e143-e52 doi 10.1016/S1470-2045(17)30074-8.
- 313. U.S. Food & Drug Administration. Midostaurin. [updated 2017 Apr 28; cited 2022 Mar 16]. Available from: <a href="https://www.fda.gov/drugs/resources-information-approved-drugs/midostaurin">https://www.fda.gov/drugs/resources-information-approved-drugs/midostaurin</a>.
- 314. U.S. Food & Drug Administration. FDA grants accelerated approval to pembrolizumab for first tissue/site agnostic indication. [updated 2017 May 30; cited 2022 Mar 14]. Available from: https://www.fda.gov/drugs/resources-information-approved-drugs/fda-grants-accelerated-approval-pembrolizumab-first-tissuesite-agnostic-indication
- 315. Brodeur GM, Nichols KE, Plon SE, Schiffman JD, Malkin D. Pediatric cancer predisposition and surveillance: An overview, and a tribute to Alfred G. Knudson Jr. Clin Cancer Res 2017:23(11):e1-e5 doi 10.1158/1078-0432.CCR-17-0702.
- 316. NCI-COG Pediatric MATCH Trial to Test Targeted Therapies
   National Cancer Institute. [updated 2017 Jul 24; cited
  2022 Mar 14]. Available from: <a href="https://www.cancer.gov/news-events/press-releases/2017/nci-pediatric-match-trial-opens">https://www.cancer.gov/news-events/press-releases/2017/nci-pediatric-match-trial-opens</a>.
- 317. U.S. Food & Drug Administration. FDA grants accelerated approval to selinexor for multiple myeloma | FDA. [updated 2019 Jul 3; cited 2022 Mar 14]. Available from: https://www.fda.gov/drugs/resources-information-approved-drugs/fda-grants-accelerated-approval-selinexor-multiple-myeloma.
- 318. U.S. Food & Drug Administration. FDA granted regular approval to enasidenib for the treatment of relapsed or refractory AML. [updated cited 2017 Aug 1 Available from: https://www.fda.gov/drugs/resources-information-approved-drugs/fda-granted-regular-approval-enasidenib-treatment-relapsed-or-refractory-aml.
- 319. U.S. Food & Drug Administration. FDA approval brings first gene therapy to the United States. [updated 2017 Aug 30; cited 2022 Mar 14]. Available from: <a href="https://www.fda.gov/news-events/press-announcements/fda-approval-brings-first-gene-therapy-united-states">https://www.fda.gov/news-events/press-announcements/fda-approval-brings-first-gene-therapy-united-states</a>.
- 320. U.S. Food & Drug Administration. FDA unveils a streamlined

- path for the authorization of tumor profiling tests alongside its latest product action. [updated 2017 Nov 15; cited 2022 Mar 14]. Available from: <a href="https://www.fda.gov/news-events/press-announcements/fda-unveils-streamlined-path-authorization-tumor-profiling-tests-alongside-its-latest-product-action">https://www.fda.gov/news-events/press-announcements/fda-unveils-streamlined-path-authorization-tumor-profiling-tests-alongside-its-latest-product-action</a>.
- 321. Routy B, Le Chatelier E, Derosa L, Duong CPM, Alou MT, Daillere R, *et al.* Gut microbiome influences efficacy of PD-1-based immunotherapy against epithelial tumors. Science **2018**;359(6371):91-7 doi 10.1126/science.aan3706.
- 322. Gopalakrishnan V, Spencer CN, Nezi L, Reuben A, Andrews MC, Karpinets TV, et al. Gut microbiome modulates response to anti-PD-1 immunotherapy in melanoma patients. Science **2018**;359(6371):97-103 doi 10.1126/science. aan4236.
- 323. Matson V, Fessler J, Bao R, Chongsuwat T, Zha Y, Alegre ML, et al. The commensal microbiome is associated with anti-PD-1 efficacy in metastatic melanoma patients. Science **2018**;359(6371):104-8 doi 10.1126/science.aao3290.
- 324. Arterys, Inc. Arterys receives first FDA clearance for broad oncology imaging suite with deep learning. [updated 2018 Feb 15; cited 2022 Mar 14]. Available from: <a href="https://www.prnewswire.com/news-releases/arterys-receives-first-fda-clearance-for-broad-oncology-imaging-suite-with-deep-learning-300599275.html">https://www.prnewswire.com/news-releases/arterys-receives-first-fda-clearance-for-broad-oncology-imaging-suite-with-deep-learning-300599275.html</a>.
- 325. Pages F, Mlecnik B, Marliot F, Bindea G, Ou FS, Bifulco C, et al. International validation of the consensus Immunoscore for the classification of colon cancer: A prognostic and accuracy study. Lancet 2018;391(10135):2128-39 doi 10.1016/S0140-6736(18)30789-X.
- 326. U.S. Food & Drug Administration. FDA authorizes first next generation sequencing-based test to detect very low levels of remaining cancer cells in patients with acute lymphoblastic leukemia or multiple myeloma. [updated 2018 Sep 28; cited 2022 Mar 14]. Available from: <a href="https://www.fda.gov/news-events/press-announcements/fda-authorizes-first-next-generation-sequencing-based-test-detect-very-low-levels-remaining-cancer">https://www.fda.gov/news-events/press-announcements/fda-authorizes-first-next-generation-sequencing-based-test-detect-very-low-levels-remaining-cancer</a>.
- 327. U.S. Food & Drug Administration. FDA approves larotrectinib for solid tumors with NTRK gene fusions. [updated 2018 Dec 14; cited 2022 Mar 14]. Available from: <a href="https://www.fda.gov/drugs/fda-approves-larotrectinib-solid-tumors-ntrk-gene-fusions">https://www.fda.gov/drugs/fda-approves-larotrectinib-solid-tumors-ntrk-gene-fusions</a>.
- 328. Lippman SM, Abate-Shen C, Colbert Maresso KL, Colditz GA, Dannenberg AJ, Davidson NE, et al. AACR White Paper: Shaping the future of cancer prevention A roadmap for advancing science and public health. Cancer Prev Res (Phila) 2018;11(12):735-78 doi 10.1158/1940-6207.CAPR-18-0421
- 329. U.S. Food & Drug Administration. Tobacco 21. [updated 2021 Sep 1; cited 2022 Mar 14]. Available from: https://www.fda.gov/tobacco-products/retail-sales-tobacco-products/tobacco-21.
- 330. Miller KD, Nogueira L, Mariotto AB, Rowland JH, Yabroff KR, Alfano CM, et al. Cancer treatment and survivorship statistics, 2019. CA: A Cancer Journal for Clinicians 2019;69(5):363-85 doi <a href="https://doi.org/10.3322/caac.21565">https://doi.org/10.3322/caac.21565</a>.
- 331. Bluethmann SM, Mariotto AB, Rowland JH. Anticipating the "Silver Tsunami": Prevalence trajectories and comorbidity burden among older cancer survivors in the United



- States. Cancer Epidemiology, Biomarkers & Prevention **2016**;25(7):1029-36 doi 10.1158/1055-9965.Epi-16-0133.
- 332. Consortium ITP-CAoWG. Pan-cancer analysis of whole genomes. Nature **2020**;578(7793):82-93 doi 10.1038/s41586-020-1969-6.
- 333. Stadtmauer EA, Fraietta JA, Davis MM, Cohen AD, Weber KL, Lancaster E, et al. CRISPR-engineered T cells in patients with refractory cancer. Science 2020;367(6481) doi 10.1126/science.aba7365
- 334. U.S. Food & Drug Administration. FDA approves first therapy for patients with lung and thyroid cancers with a certain genetic mutation or fusion. [updated 2020 May 8; cited 2022 Mar 16]. Available from: <a href="https://www.fda.gov/news-events/press-announcements/fda-approves-first-therapy-patients-lung-and-thyroid-cancers-certain-genetic-mutation-or-fusion">https://www.fda.gov/news-events/press-announcements/fda-approves-first-therapy-patients-lung-and-thyroid-cancers-certain-genetic-mutation-or-fusion</a>.
- 335. U.S. Food & Drug Administration. FDA approves first targeted therapy to treat aggressive form of lung cancer. [updated 2020 May 6; cited 2022 Mar 16]. Available from: https://www.fda.gov/news-events/press-announcements/fda-approves-first-targeted-therapy-treat-aggressive-form-lung-cancer.
- 336. U.S. Food & Drug Administration. FDA approves liquid biopsy NGS companion diagnostic test for multiple cancers and biomarkers. [updated 2020 Nov 9; cited 2022 Mar 16]. Available from: https://www.fda.gov/drugs/resources-information-approved-drugs/fda-approves-liquid-biopsy-ngs-companion-diagnostic-test-multiple-cancers-and-biomarkers.
- Lei J, Ploner A, Elfstrom KM, Wang J, Roth A, Fang F, et al. HPV vaccination and the risk of invasive cervical cancer. N Engl J Med 2020;383(14):1340-8 doi 10.1056/ NF.JMoa1917338
- Siegel RL, Miller KD, Fuchs HE, Jemal A. Cancer statistics, 2021. CA Cancer J Clin 2021;71(1):7-33 doi 10.3322/ caac.21654.
- 339. U.S. Food & Drug Administration. FDA approves first cell-based gene therapy for adult patients with multiple myeloma. [updated 2021 Mar 27; cited 2022 Mar 16]. Available from: <a href="https://www.fda.gov/news-events/press-announcements/fda-approves-first-cell-based-gene-therapy-adult-patients-multiple-myeloma">https://www.fda.gov/news-events/press-announcements/fda-approves-first-cell-based-gene-therapy-adult-patients-multiple-myeloma</a>.
- 340. Cancer Discovery **2021**;11(4) doi 10.1158/2159-8290.Cd-21-0082
- 341. U.S. Food & Drug Administration. FDA grants accelerated approval to sotorasib for KRAS G12C mutated NSCLC. [updated 2021 May 28; cited 2022 Mar 14]. Available from: <a href="https://www.fda.gov/drugs/resources-information-approved-drugs/fda-grants-accelerated-approval-sotorasib-kras-q12c-mutated-nsclc">https://www.fda.gov/drugs/resources-information-approved-drugs/fda-grants-accelerated-approval-sotorasib-kras-q12c-mutated-nsclc</a>.
- 342. U.S. Food & Drug Administration. FDA approves belzutifan for cancers associated with von Hippel-Lindau disease [updated 2022 Feb 1; cited 2022 Mar 14]. Available from: https://www.fda.gov/drugs/resources-information-approved-drugs/fda-approves-belzutifan-cancers-associated-von-hippel-lindau-disease.
- 343. Siegel RL, Miller KD, Fuchs HE, Jemal A. Cancer statistics, 2022. CA Cancer J Clin 2022;72(1):7-33 doi 10.3322/ caac.21708.

- 344. National Center for Health Statistics. Health United States, 2019: Table 17. [updated 2021; cited 2022 Mar 17]. Available from: https://www.cdc.gov/nchs/hus/contents2019.htm.
- 345. FastStats Cigarette smoking and electronic cigarette use. [updated 2022 Feb 1; cited 2022 Mar 17]. Available from: https://www.cdc.gov/nchs/fastats/smoking.htm.
- 346. U.S. Food & Drug Administration. FDA approves tebentafusp-tebn for unresectable or metastatic uveal melanoma. [updated 2022 Jan 26; cited 2022 Mar 14]. Available from: <a href="https://www.fda.gov/drugs/resources-information-approved-drugs/fda-approves-tebentafusp-tebn-unresectable-or-metastatic-uveal-melanoma">https://www.fda.gov/drugs/resources-information-approved-drugs/fda-approves-tebentafusp-tebn-unresectable-or-metastatic-uveal-melanoma</a>.



### **Landmarks in Cancer Research 2017-2022**

#### **AACR Landmarks Committee**

Nina Bhardwaj

Lisa M. Coussens

Marcia R. Cruz-Correa

Sarah-Jane Dawson

Luis A. Diaz, Jr.

Keith T. Flaherty

Silvia C. Formenti

Margaret Foti

Elaine Fuchs

Susan M. Galbraith

Kevin L. Gardner

Roy S. Herbst

Helen E. Heslop

Katherine A. Janeway

Ira Mellman

Ruben A. Mesa

William Pao

Elizabeth Platz

Antoni Ribas

Varda Rotter

Martine F. Roussel

Anil K. Rustgi

Yu Shyr

Mariana C. Stern

Suzanne L. Topalian

David A. Tuveson

Danny R. Welch

Timothy A. Yap

#### **AACR Staff Contributors**

Dana Acton

Jenna Bachen

Christine Battle

Lyngine Calizo

Paul Driscoll

Karen Honey

Robert Kruger

Mary Anne Mennite

Dean Post

Michael Powell

Jon Retzlaff

Rajarshi Sengupta

Shawn Sweeney

Marlowe Tessmer

Harmony Turk

Sayyed Kaleem Zaidi

Yixian (John) Zhang